EX-TRAFIRE®HD LINE

EX-TRAFIRE®SD LINE

EX-TRAFIRE® PLASMA SYSTEMS

TABLE OF CONTENTS

	RE® 45HD System specification Ordering information Plazma torch compone Consumbles - Availabl Accessories		kits
EX-TRAFI	RE® 65HD System specification Ordering information Plazma torch compone Consumbles - Availabl Accessories		kits
	RE® 85HD System specification Ordering information Plazma torch compone Consumbles - Availabl Accessories		kits
	RE* 105HD System specification Ordering information Plazma torch compone Consumbles - Availabl Accessories		kits
	RE® 125HD System specification Ordering information Plazma torch compone Consumbles - Availabl Accessories		kits
EX-TRAFI	RE® 30H System specification Ordering information Plazma torch compone Consumbles - Availabl Accessories		kits
	RE* 40SD System specification Ordering information Plazma torch compone Consumbles - Availabl Accessories		kits
	RE* 45SD System specification Ordering information Plazma torch compone Consumbles - Availabl Accessories	ents + consumables e bulk packs, Starter	kits
	RE® 555D System specification Ordering information Plazma torch compone Consumbles - Availabl Accessories		kits
	RE® 755D System specification Ordering information Plazma torch compone Consumbles - Availabl Accessories		kits
EX-TRAFI	RE® 100SD System specification Ordering information Plazma torch compone		Lite

RKS OF THERMACUT, K.S. COUNTRIES. ALL OTHER











Automotive, and transportation

Energy



centers





EX-TRAFIRE[®]HD

INDUSTRIAL CUTTING. HEAVY-DUTY PERFORMANCE.



THERMACUT®, THE CUTTING COMPANY®, FHT-EX®, EX-TRAFIRE®, EX-TRACK®, EX-TRABEAM® AND EX-TRAFLAME® ARE REGISTERED TRADEMARKS OF THERMACUT, K.S. AND MAY BE REGISTERED IN CZECH REPUBLIC AND/OR OTHER COUNTRIES. ALL OTHER TRADEMARKS ARE PROPERTIES OF THEIR RESPECTIVE OWNERS.

HEADQUARTES AND PRODUCTION EMAIL: INFO@THERMACUT.CZ

SALES DEPARTMENT EMAIL: SALES@THERMACUT.CZ

SERVICE AND COMPLAINTS DEPARTMENT EMAIL: COMPLAINT@THERMACUT.CZ

EX-TRAFIRE® HD LINE OVERVIEW

Fetures / System	EX-TRA	FIRE®45HD	EX-TRAFIRE®65HD					
	Single phase	Three phase	Three phase					
Output current [12]	10 - 45 A	10 - 45 A	10 - 65 A					
Input voltage [I2]	1 × 120/230 V AC ± 15 %	3 × 400 V AC ± 15 %	3 × 400 V AC + 15 %					
Duty cycle	40 % @ 40 A	80 % @ 45 A	100% @ 65 A					
l1max	16.5 A	16.2 A	24.5 A					
l1eff	14.8 A	14.4 A	24.5 A					
Weight [kg]		12.7	20.4					
Dimensions (L × H × W) [mm]	470 ×	229 × 177	560 × 400 × 260					
Industry (IOT) 4.0		Yes	Yes					
Handheld / Mechanised Application	Ye	s / Yes	Yes / Yes					
Application modes		standard cutting, grid cutting, g	ouging, marking					
Torch	FHT-E>	«®45TTH/M	FHT-EX®105TTH/M					
Max. gas flow rate for cutting	90 l/mi	n. @ 4.8 bar	87 l/min. @ 5.2 bar					
Recommended Cut (MS / SS / AL) [mm] *	10/6/10	10/6/10	18 / 10 / 10					
Maximum Cut (MS / SS / AL) [mm] *	25/20/20	25 / 20 / 20	25 / 20 / 20					
Piercing Capacity (MS / SS / AL) [mm] *	10/10/10	10 / 10 / 10	18 / 12 / 12					
Ambient temperature	-10°C to +40°C							
Gas type	Compressed air							
	Recommended Air quality: ISO 8573-1 Class 1.2.2.							
Gas quality	Air max. particle size: 0.1 microns, class 1 ref. to ISO 8573,							
Air specification								
	Air max. dew point: +3° C, class 4 ref. to ISO 8573							
Nitrogen	Purity min. 99.3 %							
Gas quality	Clean, moisture-free, without oil							
(*)	Recommendation based on cutting starting from the edge (up to)							
(**)	Only with built-in Marking Up	grade Kit						

Cutting system content:

Power supply including TCS Latch with Key assembly and Input power cable (without plug) Work lead with clamp (4 m) Hand or Machine Torch including first fit consumable kit Starter kit (of consumables) Operator manual

Separate power supply content

Power supply including TCS Latch with Key assembly and Input power cable (without plug) Work lead with clamp (4 m) Operator manual

Last update of this page: 10/01/2025. See Revision history for details.


EX-TRAFIRE®85HD	EX-TRAFIRE®105HD	EX-TRAFIRE®125HD
Three phase	Three phase	Three phase
20 (10**) - 85 A	20 (10**) -105 A	30 (10**) -125 A
3 × 400 V AC +15 %	3 × 400 VAC ± 15 %	3 × 400 VAC ± 15 %
100% @ 85 A	100% @ 105 A	100% @ 125 A
30.1 A	39 A	48.9 A
30.1 A	39 A	48.9 A
24.4	35.4	37.7
469.9 × 228.6 × 177	613 × 515 × 302	610 × 310 × 535
Yes	Yes	Yes
Yes / Yes	Yes / Yes	Yes / Yes
	standard cutting, grid cutting, gouging, marking	
FHT-EX®105TTH/M	FHT-EX®105TTH/M	FHT-EX®125TTH/M
101 l/min. @ 5.2 bar	156 l/min. @ 4.8 bar	175 l/min. @ 5.2 bar
20 / 12 / 12	20 / 16 / 16	25 / 20 / 20
30/20/16	40 / 32 / 32	40 / 40 / 40
20/10/10	20 / 20 / 20	25 / 20 / 25

Last update of this page: 10/01/2025. See Revision history for details.

THERMACUT®, THE CUTTING COMPANY®, FHT-EX®, EX-TRAFIRE®, EX-TRACK®, EX-TRABEAM® AND EX-TRAFLAME® ARE REGISTERED TRADEMARKS OF THERMACUT, K.S. AND MAY BE REGISTERED IN CZECH REPUBLIC AND/OR OTHER COUNTRIES. ALL OTHER TRADEMARKS ARE PROPERTIES OF THEIR RESPECTIVE OWNERS.

HEADQUARTES AND PRODUCTION SALES DEPARTMENT

EMAIL: INFO@THERMACUT.CZ EMAIL: SALES@THERMACUT.CZ



EX-TRAFIRE[®]45HD

INDUSTRIAL CUTTING. HEAVY-DUTY PERFORMANCE.





THERMACUT®, THE CUTTING COMPANY®, FHT-EX®, EX-TRAFIRE®, EX-TRACK®, EX-TRABEAM® AND EX-TRAFLAME® ARE REGISTERED TRADEMARKS OF THERMACUT, K.S. AND MAY BE REGISTERED IN CZECH REPUBLIC AND/OR OTHER COUNTRIES. ALL OTHER TRADEMARKS ARE PROPERTIES OF THEIR RESPECTIVE OWNERS. HEADQUARTES AND PRODUCTION EMAIL: INFO@THERMACUT.CZ

EX-TRAFIRE[®]45HD

SPECIFICATIONS

	SINGLE PHASE		THREE PHASE				
Output current	10-25 A @ 120 VAC	10-45 A @ 230 VAC	10-45 A				
Modes	standard cutting / grid cutting / gouging / marking						
Duty cycle	40 % @ 25 A, 100 % @ 16 A	50 % @ 45 A, 100 % @ 32 A	80 % @ 45 A, 100 % @ 40 A				
Rated output voltage [VDC]			145				
Severance cutting capacity [mm]			25 ⁽¹⁾				
Piercing capacity [mm]			10 ⁽¹⁾				
Recommended cutting capacity [mm]			10 (1)				
Plasma gas		compressed air /	nitrogen / argon (marking)				
Air flow (cutting) [lpm/bar]			90/4.8				
CNC interface / Serial (RS/CAN bus)		Built	- In / optional				
Preadjusted voltage divider ratio			50:1				
Input voltage	120 VAC ± 15 %	230 VAC ± 15 %	3 × 400 VAC ± 15 % (CE)				
Frequency [Hz]			50/60				
Dimensions (L×H×W) [mm]		470) × 229 ×177				
Weight [kg]			12.7				
Certification depending on region			CE				
Maximum input pressure [bar/psi]			10/145				
Protection level			IP23S				
Insulation class		F					
Type of hand torch	FHT-EX®45TTH						
Type of machine torch	FHT-EX®45TTM						

⁽¹⁾Values for low alloy steel, E. G. MS S235JR



Last update of this page: 10/01/2025. See Revision history for details. For product availability, please check with your local THERMACUT* dealer.

SALES DEPARTMENT EMAIL: SALES@THERMACUT.CZ

EX-TRAFIRE[®]45HD

ORDERING INFORMATION

MANUAL PLASMA CUTTING SYSTEMS (STANDARD EQUIPPED) Standard (STD) - equipped = CNC interface	-	Part No.
Januaru (JTD) - equipped – Cive interface		
EX-TRAFIRE®45HD/CE/3×400 V / Torch FHT-EX®45TTH / H Starter Kit	5 m / 16.4 '	EX-2-010-03
EX-TRAFIRE®45HD/CE/3×400 V / Torch FHT-EX®45TTH / H Starter Kit	8 m / 26.2 '	EX-2-010-032
EX-TRAFIRE®45HD/CE/3×400 V / Torch FHT-EX®45TTH / H Starter Kit	15 m / 49.2 '	EX-2-010-033
EX-TRAFIRE®45HD/CE/1×110/230 V / Torch FHT-EX®45TTH / H Starter Kit	5 m / 16.4 '	EX-2-010-04
EX-TRAFIRE®45HD/CE/1×110/230 V / Torch FHT-EX®45TTH / H Starter Kit	8 m / 26.2 '	EX-2-010-042
EX-TRAFIRE®45HD/CE/1×110/230 V / Torch FHT-EX®45TTH / H Starter Kit	15 m / 49.2 ʻ	EX-2-010-043
EX-TRAFIRE®45HD/CE/1×120/240 V / Torch FHT-EX®45TTH /H Starter Kit/Including Transport Case	5 m / 16.4 '	EX-2-010-04
EX-TRAFIRE®45HD/CE/1×120/240 V / Torch FHT-EX®45TTH /H Starter Kit/Including Transport Case	8 m / 26.2 '	EX-2-010-04
EX-TRAFIRE®45HD/CE/1×120/240 V / Torch FHT-EX®45TTH /H Starter Kit/Incl. Transport Case	15 m / 49.2 '	EX-2-010-04
EX-TRAFIRE®45HD/CE/3×400 V / Torch FHT-EX®45TTH /H Starter Kit/Including Transport Case	5 m / 16.4 '	EX-2-010-05
EX-TRAFIRE®45HD/CE/3×400 V / Torch FHT-EX®45TTH /H Starter Kit/Including Transport Case	8 m / 26.2 '	EX-2-010-05
EX-TRAFIRE®45HD/CE/3×400 V / Torch FHT-EX®45TTH /H Starter Kit/Including Transport Case	15 m / 49.2 '	EX-2-010-052
MECHANIZED PLASMA CUTTING SYSTEMS (FULLY EQUIPPED) Fully-equipped = CNC interface & Serial interfaceport (RS/CAN bus)		
EX-TRAFIRE®45HD/CE/3×400 V / Torch FHT-EX®45TTM /M Starter Kit	5 m / 16.4 '	EX-2-011-03
EX-TRAFIRE®45HD/CE/3×400 V / Torch FHT-EX®45TTM /M Starter Kit	8 m / 26.2 '	EX-2-011-032
EX-TRAFIRE®45HD/CE/3×400 V / Torch FHT-EX®45TTM /M Starter Kit	15 m / 49.2 '	EX-2-011-03
EX-TRAFIRE®45HD/CE/1×110/230 V / Torch FHT-EX®45TTM /M Starter Kit	5 m / 16.4 '	EX-2-011-04
EX-TRAFIRE®45HD/CE/1×110/230 V / Torch FHT-EX®45TTM /M Starter Kit	8 m / 26.2 '	EX-2-011-04
EX-TRAFIRE 45HD/CE/1×110/230 V / Torch FHT-EX®45TTM /M Starter Kit	15 m / 49.2 '	EX-2-011-04
MECHANIZED PLASMA CUTTING SYSTEMS (STANDARD EQUIPPED) Standard (STD) - equipped = CNC interface		
EX-TRAFIRE®45HD/CE/1×110/230 V / Torch FHT-EX®45TTM /M Starter Kit	5 m / 16.4 '	EX-2-013-001
EX-TRAFIRE®45HD/CE/1×110/230 V / Torch FHT-EX®45TTM /M Starter Kit	8 m / 26.2 '	EX-2-013-002
EX-TRAFIRE®45HD/CE/1×110/230 V / Torch FHT-EX®45TTM /M Starter Kit	15 m / 49.2 '	EX-2-013-003
EX-TRAFIRE®45HD/CE/3×400 V / Torch FHT-EX®45TTM /M Starter Kit	5 m / 16.4 ′	EX-2-013-004
	8 m / 26.2 '	EX-2-013-005
EX-TRAFIRE®45HD/CE/3×400 V / Torch FHT-EX®45TTM /M Starter Kit	15 m / 49.2 '	EX-2-013-006
PLASMA CUTTING UNITS (FULLY EQUIPPED) Fully-equipped = CNC interface & Serial interfaceport (RS/CAN bus)		
EX-TRAFIRE® 45HD/CE/1×110/230 V power supply unit		EX-2-001-001
EX-TRAFIRE® 45HD/CE/3×400 V power supply unit		EX-2-001-002
PLASMA CUTTING UNITS (STD EQUIPPED) Standard (STD) - equipped = CNC interface		
EX-TRAFIRE® 45HD/CE/1×110/230 V power supply unit		EX-2-003-001
EX-TRAFIRE® 45HD/CE/3×400 V power supply unit		EX-2-003-003
VAILABLE BULK PACKS		
formation about available bulk packs on the end of Torch Consumables section		
VAILABLE STARTER KITS		
VAILABLE STARTER KITS		

Last update of this page: 10/01/2025. See Revision history for details. For product availability, please check with your local THERMACUT® dealer.

THERMACUT®, THE CUTTING COMPANY®, FHT-EX®, EX-TRAFIRE®, EX-TRACK®, EX-TRABEAM® AND EX-TRAFLAME® ARE REGISTERED TRADEMARKS OF THERMACUT, K.S. AND MAY BE REGISTERED IN CZECH REPUBLIC AND/OR OTHER COUNTRIES. ALL OTHER TRADEMARKS ARE PROPERTIES OF THEIR RESPECTIVE OWNERS.

FHT-EX[®]45TT





45HD 4

The high-performant FHT-EX®45TT H/M hand and machine torches are ideal for meeting tough demands in continuous operation. These torches are optimally designed for use with EX-TRAFIRE®45HD power supplies and are suitable for cutting, gouging, grid-cutting and marking. They can cut plate thickness of up to 25 mm and more precisely and quickly.

Thanks to the THERMACUT® Torch Connection System (TCS), changing the torch is a quick and easy process. The powerful torches are the result of decades of experience in the field of plasma cutting. They feature an extremely robust and durable design in which all consumables can be replaced quickly and easily.

BENEFITS

- High-performant torches for mechanised applications and handheld use
- Ergonomic handheld torches for safe and reliable holding and guiding in all positions
- Compact and flexible for handheld applications, even in the case of tight radii or gouging of fillet welds
- 100% duty cycle at 32 A (U1 230VAC), ideal for continuous use
- Optimal for plate thicknesses of up to 25 mm, thanks to high power reserves
- Consumables with an extended lifetime
- Quick and tool-free replacement of consumables
- Piercing 10 mm
- Perfectly designed for use with EX-TRAFIRE®45HD power supplies

FHT-EX[®]45TTH

HAND TORCH ASSEMBLY

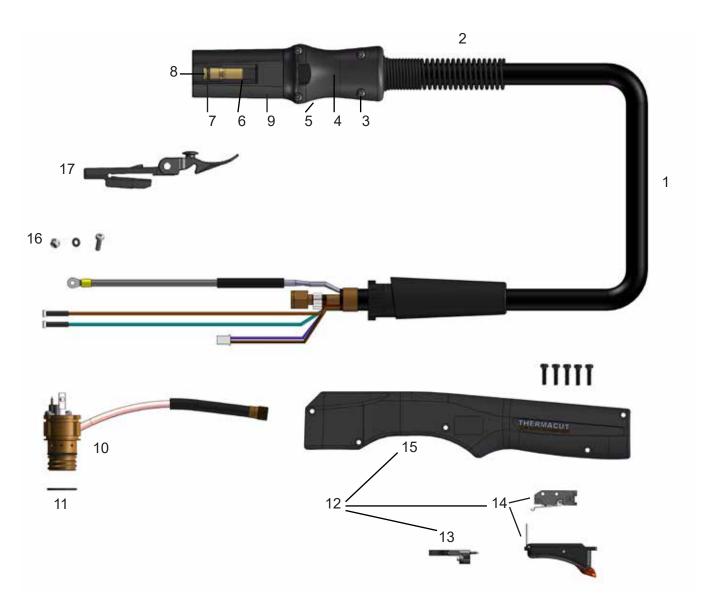


ltem	Part No.	Description	Pcs
1.	EX-2-133-001	FHT-EX45®TTH DEMO Hand Torch Assembly w/consumables/TCS13	1
	EX-2-101-001	FHT-EX45®TTH Hand Torch Assembly w/o consumables w/5m Lead/TCS13	1
	EX-2-103-001	FHT-EX45®TTH Hand Torch Assembly w/o consumables w/8m Lead/TCS13	1
	EX-2-106-001	FHT-EX45®TTH Hand Torch Assembly w/o consumables w/15m Lead/TCS13	1
a 2.	EX-0-321-003	Latch with Key Assembly	1

a LATCH WITH KEY IS NOT CONTENT OF TORCHES ABOVE. IF YOU NEED IT, YOU HAVE TO ORDER SEPARATELY.

FHT-EX[®]45TTH

HAND TORCH COMPONENTS



ltem	Part No.	Description	Pcs	ltem	Part No.	Description	Pcs
1.	EX-2-331-001	FHT-EX®45TTH Hand Torch Lead Replacement Kit 5m Lead/TCS13	1	9.	EX-0-323-001	TCS13 Plug Body	1
1.	EX-2-333-001	FHT-EX®45TTH Hand Torch Lead Replacement Kit 8m Lead/TCS13	1	10.	EX-2-302-001	Hand Torch Body FHT-EX®45TTH	1
1.	EX-2-336-001	FHT-EX®45TTH Hand Torch Lead Replacement Kit 15m Lead/TCS13	1	11.	EX-5-431-050	O-Ring (fitted on the torch body)	2
2.	EX-5-318-001	TCS Plug Spring Stain Relief	1	12.	EX-2-314-001	FHT-EX®45TTH Hand Torch Handle Replacement Kit	1
3.	EX-0-325-015	TCS Clam Shell Screw	1	13.	EX-2-305-001	Cap-sensor Replacement Kit with Screws/ Hand Torch	1
4.	EX-0-325-002	TCS Clam Shell Upper	1	14.	EX-2-313-001	Safety Trigger with start switch	1
5.	EX-0-325-001	TCS Clam Shell Lower	1	15.	EX-2-308-001	Hand Torch Handle with Screws	1
6.	EX-0-325-010	Retaining Ring (Outer circlip ring)	1	16.	EX-5-372-010	Cathode mounting kit	1
7.	EX-0-325-009	O-Ring (fitted in the TCS plug)	1	<mark>a</mark> 17.	EX-0-321-003	Latch w/Key Assembly	1
8.	EX-0-325-005	Male Crimp Pin for TCS Plug	1				

a LATCH WITH KEY IS NOT CONTENT OF TORCHES ABOVE. IF YOU NEED IT, YOU HAVE TO ORDER SEPARATELY.

FHT-EX[®]45TTM

MACHINE TORCH ASSEMBLY

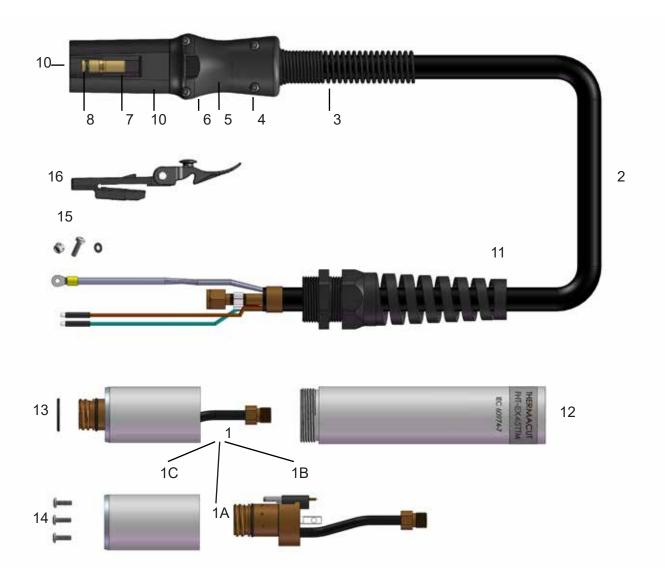


lter	n Part No.	Description	Pcs
	. EX-2-233-001	FHT-EX®45TTM DEMO Machine Torch Assembly w/consumables/TCS13	1
	EX-2-202-001	FHT-EX®45TTM Machine Torch Assembly w/o consumables w/5 m Lead/TCS13	1
	EX-2-204-001	FHT-EX®45TTM Machine Torch Assembly w/o consumables w/8 m Lead/TCS13	1
	EX-2-207-001	FHT-EX®45TTM Machine Torch Assembly w/o consumables w/15 m Lead/TCS13	1
aź	2. EX-0-321-003	Latch with Key Assembly	1

a LATCH WITH KEY IS NOT CONTENT OF TORCHES ABOVE. IF YOU NEED IT, YOU HAVE TO ORDER SEPARATELY.

FHT-EX[®]45TTM

MACHINE TORCH COMPONENTS

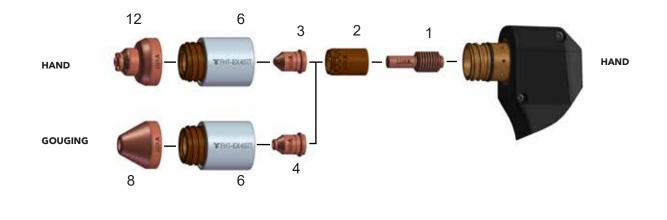


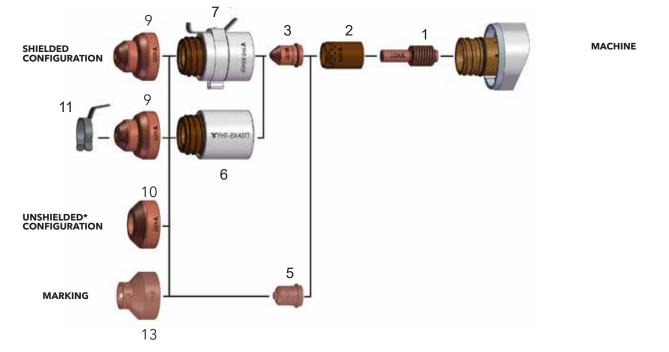
ltem	Part No.	Description	Pcs	ltem	Part No.	Description	Pcs
1.	EX-2-301-001	Machine Torch Body Assembly FHT-EX®45TTM	1	7.	EX-0-325-010	Retaining Ring (Outer circlip ring)	1
1a.	EX-2-301-002	Machine Torch Body FHT-EX®45TTM	1	8.	EX-0-325-009	O-Ring (fitted in the TCS plug)	1
1b.	EX-5-304-001	Cap Sensor Replacement Kit with Screws/Machine Torch	1	9.	EX-0-325-005	Male Crimp Pin for TCS Plug	1
1c.	EX-5-306-002	Torch Mounting Sleeve (incl. 3 screws)	1	10.	EX-0-323-001	TCS13 Plug Body	1
2.	EX-2-352-001	<code>FHT-EX®45TTM</code> Machine Torch Lead Replacement Kit 5m Lead/TCS13	1	11.	EX-5-317-021	Machine Torch Strain Relief	1
	EX-2-354-001	FHT-EX®45TTM Machine Torch Lead Replacement 8m Lead/TCS13	1	12.	EX-2-306-001	FHT-EX®45TTM Standard Mounting Tube w/o Rack	1
	EX-2-357-001	FHT-EX®45TTM Machine Torch Lead Replacement 15m Lead/TCS13	1	13.	EX-5-431-050	O-Ring (fitted on the torch body)	2
3.	EX-5-318-001	TCS Plug Spring Strain Relief	1	14.	EX-5-372-005	Torch Mounting Screws Kit (incl. 3 screws)	1
4.	EX-0-325-015	TCS Clam Shell Screw Kit (incl. 4 screws)	1	15.	EX-5-372-010	Cathode Mounting Kit	1
5.	EX-0-325-002	TCS Clam Shell Upper	1	<mark>a</mark> 16.	EX-0-321-003	Latch w/Key Assembly	1
6.	EX-0-325-001	TCS Clam Shell Lower	1				

a LATCH WITH KEY IS NOT CONTENT OF TORCHES ABOVE. IF YOU NEED IT, YOU HAVE TO ORDER SEPARATELY.

CONSUMABLES

HAND / MACHINE TORCH CONSUMABLES





ltem	Part No.	Description	Pcs	ltem	Part No.	Description	Pcs
1.	EX-2-401-201	Electrode	5	8.	EX-2-419-202	Gouging Shield	1
2.	EX-2-404-201	Swirl ring	1	9	EX-2-421-201	Machine Shield	1
3.	EX-2-409-201	Nozzle	5	10.	EX-2-423-211	Deflector	1
4.	EX-2-409-202	Gouging nozzle	5	11.	EX-2-428-011	IHS Ohmic Clip	1
5.	EX-2-445-001	Marking Nozzle	5	12.	EX-2-419-201	Hand (contact) Shield	1
6.	EX-2-415-201	Retaining Cap	1	13.	EX-2-445-002	Marking Shield	1
7.	EX-2-415-202	Retaining Cap w/IHS Tab	1				

* IN COUNTRIES FOLLOWING CE STANDARDS, UNSHIELDED CONSUMABLE CONFIGURATION MAY ONLY BE USED IN MECHANIZED TORCH APPLICATIONS.

Last update of this page: 10/01/2025. See Revision history for details. For product availability, please check with your local THERMACUT® dealer.

THERMACUT®, THE CUTTING COMPANY®, FHT-EX®, EX-TRAFIRE®, EX-TRACK®, EX-TRABEAM® AND EX-TRAFLAME® ARE REGISTERED TRADEMARKS OF THERMACUT, K.S. AND MAY BE REGISTERED IN CZECH REPUBLIC AND/OR OTHER COUNTRIES. ALL OTHER TRADEMARKS ARE PROPERTIES OF THEIR RESPECTIVE OWNERS.

HEADQUARTES AND PRODUCTION EMAIL: INFO@THERMACUT.CZ



CONSUMABLES

AVAILABLE STARTER KIT



CONTA	IN OF	THE PA	CKAGE

- 4 pcs of electrodes
- 4 pcs of nozles
- 4 pcs of Hand/Machine shields
- 1 pc of swirl ring 1 pc of torch body O-ring

Part No.	Description	Std. package QTY
EX-2-432-001	Starter Kit 45A for Hand Torch FHT-EX®45TTH	1
EX-2-433-001	Starter Kit 45A for Machine Torch FHT-EX®45TTM	1

AVAILABLE TORCH CONSUMABLE KITS FOR ASSEBMLING

1.	S	()) — — () () () () () () () () () () () () ()	HAND
2.	•		MACHINE
ltem	Part No.	Description	Std. package QTY
1.	EX-2-439-001	H45A Consumable kit for assembling of FHT-EX®45TTH torch	1
2.	EX-2-439-002	M45A Consumable kit for assembling of FHT-EX®45TTM torch	1

Last update of this page: 10/01/2025. See Revision history for details. For product availability, please check with your local THERMACUT* dealer.

THERMACUT®, THE CUTTING COMPANY®, EX-TRABEAM® AND EX-TRAFLAME® ARE RE AND MAY BE REGISTERED IN CZECH REPUE , FHT-EX®, EX-TRAFIRE®, EX-TRACK®, IEGISTERED TRADEMARKS OF THERMACUT, K.S. JBLIC AND/OR OTHER COUNTRIES. ALL OTHER RESPECTIVE OWNERS.

HEADQUARTES AND PRODUCTION EMAIL: INFO@THERMACUT.CZ

ACCESSORIES



Last update of this page: 10/01/2025. See Revision history for details.

ACCESSORIES

				_
ltem	Part No.	Ref. No.	Description	Pcs
1.	T-12452	EX-0-804-001	Filter-EX Compressed Air Filter	1
2.	T-12453	EX-0-804-002	Filter-EX Air Filter Cartridge	8
3.	EX-0-802-001	EX-0-802-001	Quick Connect Plug with male thread G 1/4" *	1
4.	EX-0-802-002	EX-0-802-002	Quick Connect Coupling with male thread G 1/4" *	1
5.	T-0994	EX-0-805-001	Silicone Lubricant 0.8 oz	1
6.	EX-5-801-002	EX-5-801-002	Circle Cutting Guide Kit for FHT-EX®105RTXH/FHT-EX®105TTH/FHT-EX®45TTH	1
7.	EX-5-801-003	EX-5-801-003	Bevel cutting guide kit FHT-EX®105RTXH/105TTH/45TTH	1
8.	N-21811	EX-0-806-001	THERMACUT® Cutting Gloves	1
9.	EX-0-803-001	EX-0-803-001	CNC Interface 14-pin Plug Kit	1
OD 10.	EX-0-803-003	EX-0-803-003	CNC Interface connection lead 3 m	1
	EX-0-803-004	EX-0-803-004	CNC Interface connection lead 6 m	1
HD 00 11.	EX-0-803-006	EX-0-803-006	CAN bus connection cable 10 m	1
HD	EX-0-803-007	EX-0-803-007	CAN bus connection cable 5 m	1
HD 12.	EX-0-803-008	EX-0-803-008	RS422 bus connection cable 10 m	1
HD	EX-0-803-009	EX-0-803-009	RS422 bus connection cable 5 m	1
HD 13.	EX-0-803-010	EX-0-803-010	Universal connection cable 10 m	1
HD OD	EX-0-803-011	EX-0-803-011	Universal connection cable 5 m	1
14.	EX-0-803-005	EX-0-803-005	Plasma Arc START/STOP Remote controller for power supplies equipped with CNCinterface	1
OD				
OD				
OD				
16.	EX-1-543-036	EX-1-543-036	Work lead with clamp 300A/4 m/10 mm²/EU-plug 10-25 mm²	1
18.	EX-0-809-001	EX-0-809-001	Transport case w/foam insert for EX-TRAFIRE®30H/45SD/45HD/55SD	1

For HD power supplies equipped with serial communication only $\ensuremath{\mathsf{Only}}\xspace$ Only ON DEMAND HD

OD *

Items for use with Filter EX

Last update of this page: 10/01/2025. See Revision history for details.

EX-IRAFIRE

Ű

EX-TRAFIRE[®]65HD

INDUSTRIAL CUTTING. HEAVY-DUTY PERFORMANCE.





THERMACUT®, THE CUTTING COMPANY®, FHT-EX®, EX-TRAFIRE®, EX-TRACK®, EX-TRABEAM® AND EX-TRAFLAME® ARE REGISTERED TRADEMARKS OF THERMACUT, K.S. AND MAY BE REGISTERED IN CZECH REPUBLIC AND/OR OTHER COUNTRIES. ALL OTHER TRADEMARKS ARE PROPERTIES OF THEIR RESPECTIVE OWNERS. HEADQUARTES AND PRODUCTION EMAIL: INFO@THERMACUT.CZ

EX-TRAFIRE[®]65HD

SPECIFICATIONS

Output current [A]	10 -65
Modes	standard cutting / grid cutting / gouging / marking
Duty cycle	100 % @ 65 A
Rated output voltage [VDC]	170
Severance cutting capacity [mm]	30(1)
Piercing capacity [mm]	181)
Recommended cutting capacity [mm]	18(1)
Plasma gas	compressed air / nitrogen / argon
Max. Air flow (cutting) [lpm/bar]	195/5.2
CNC interface / Serial (RS/CAN bus)	Built - In / optional
Preadjusted voltage divider ratio	50:1
Input voltage [VAC]	3 × 400 ± 15 % ⁽²⁾
Frequency [Hz]	50/60
Dimensions (L × H × W) [mm]	560 × 400 × 260
Weight[kg]	20.4
Certification depending on region	CE
Maximum input pressure [bar/psi]	10/145
Protection level	IP23S
Insulation class	F
Type of hand torch	FHT-EX®105TTH
Type of machine torch	FHT-EX®105TTM

⁽¹⁾Values for low alloy steel, E. G. MS S235JR ⁽²⁾Suitable for generator use



EX-TRAFIRE[®]65HD

65HD_3

ORDERING INFORMATION

	Length	Part No.
MANUAL PLASMA CUTTING SYSTEMS (STANDARD EQUIPPED) Standard (STD) - equipped = CNC interface		
EX-TRAFIRE®65HD/CE/3×400 V / Torch FHT-EX®105TTH /Starter Kit	5 m / 16.4 '	EX-3-010-051
X-TRAFIRE®65HD/CE/3×400 V / Torch FHT-EX®105TTH /Starter Kit	8 m / 26.2 '	EX-3-010-052
X-TRAFIRE®65HD/CE/3×400 V / Torch FHT-EX®105TTH /Starter Kit	15 m / 49.2 '	EX-3-010-053
MECHANIZED PLASMA CUTTING SYSTEMS (FULLY EQUIPPED) Fully-equipped = CNC interface & Serial interfaceport (RS/CAN bus)		
EX-TRAFIRE®65HD/CE/3x400 V / Torch FHT-EX®105TTM STD-NR /Starter Kit	8 m / 26.2 '	EX-3-011-014
EX-TRAFIRE®65HD/CE/3x400 V / Torch FHT-EX®105TTM STD-NR /Starter Kit	15 m / 49.2 ′	EX-3-011-015
EX-TRAFIRE®65HD CE 3x400 V / Torch FHT-EX®105TTSM /Starter Kit	8 m / 26.2 ′	EX-3-012-006
EX-TRAFIRE®65HD CE 3x400 V / Torch FHT-EX®105TTSM /Starter Kit	15 m / 49.2 '	EX-3-012-007
MECHANIZED PLASMA CUTTING SYSTEMS (STANDARD EQUIPPED) Standard (STD) - equipped = CNC interface		
EX-TRAFIRE®65HD/CE/3x400 V / Torch FHT-EX®105TTM STD-NR /Starter Kit	8 m / 26.2 '	EX-3-013-002
EX-TRAFIRE®65HD/CE/3x400 V / Torch FHT-EX®105TTM STD-NR /Starter Kit	15 m / 49.2 '	EX-3-013-003
EX-TRAFIRE®65HD CE 3x400 V / Torch FHT-EX®105TTSM /Starter Kit	8 m / 26.2 '	EX-3-014-002
EX-TRAFIRE®65HD CE 3x400 V / Torch FHT-EX®105TTSM /Starter Kit	15 m / 49.2 ′	EX-3-014-003
PLASMA CUTTING UNITS (FULLY EQUIPPED) Fully-equipped = CNC interface & Serial interfaceport (RS/CAN bus)		
EX-TRAFIRE®65HD/CE/3x400 V power supply unit		EX-3-001-002
EX-TRAFIRE®65HD/CE/3x400 V power supply unit		EX-3-003-001
EX-TRAFIRE®65HD/CE/3x400 V power supply unit		EX-3-003-001
VAILABLE BULK PACKS		EX-3-003-001
VAILABLE BULK PACKS formation about available bulk packs on the end of Torch Consumables section		EX-3-003-001
VAILABLE BULK PACKS		EX-3-003-001
VAILABLE BULK PACKS formation about available bulk packs on the end of Torch Consumables section		EX-3-003-001
VAILABLE BULK PACKS formation about available bulk packs on the end of Torch Consumables section VAILABLE STARTER KITS formation about available starter kits on the end of Torch Consumables section		EX-3-003-001
VAILABLE BULK PACKS formation about available bulk packs on the end of Torch Consumables section VAILABLE STARTER KITS		EX-3-003-001
VAILABLE BULK PACKS formation about available bulk packs on the end of Torch Consumables section VAILABLE STARTER KITS formation about available starter kits on the end of Torch Consumables section CCESSORIES		EX-3-003-001
VAILABLE BULK PACKS formation about available bulk packs on the end of Torch Consumables section VAILABLE STARTER KITS formation about available starter kits on the end of Torch Consumables section CCESSORIES		EX-3-003-001
VAILABLE BULK PACKS formation about available bulk packs on the end of Torch Consumables section VAILABLE STARTER KITS formation about available starter kits on the end of Torch Consumables section CCESSORIES		EX-3-003-001
VAILABLE BULK PACKS formation about available bulk packs on the end of Torch Consumables section VAILABLE STARTER KITS formation about available starter kits on the end of Torch Consumables section CCESSORIES	ry for details. ACUT* dealer.	EX-3-003-001
EXAILABLE BULK PACKS formation about available bulk packs on the end of Torch Consumables section EXAILABLE STARTER KITS formation about available starter kits on the end of Torch Consumables section EXECUTION CONSUMABLES formation about available accessories on the last pages of this section Ext update of this page: 10/01/2025. See Revision histo	ry for details. ACCUT® dealer.	EX-3-003-001

FHT-EX[®]105TT





The high-performing FHT-EX®105TT H/M hand and machine torches meet the tough demands of continuous operations. Designed for optimal use with 105HD power supply for cutting, gouging, grid-cutting and marking, while allowing cut thickness up to 50 mm with greater precision and speed.

Thanks to the THERMACUT[®] Torch Connection System (TCS), changing the torch is a quick and easy process. The powerful torches are the result of decades of experience in the field of plasma cutting. They feature an extremely robust and durable design in which all consumables can be replaced quickly and easily.



BENEFITS

- High-performant torches for mechanised applications and handheld use
- Ergonomic handheld torches for safe and reliable holding and guiding in all positions
- Compact and flexible for handheld applications, even in the case of tight radii or gouging of fillet welds
- 100 % duty cycle at 65 A, ideal for continuous use
- Optimal for plate thicknesses of up to 30 mm, thanks to high power reserves
- Consumables with an extended lifetime
- Quick and tool-free replacement of consumables
- Piercing 18 mm
- Perfectly designed for use with EX-TRAFIRE®105HD power supplies

Last update of this page: 10/01/2025. See Revision history for details. For product availability, please check with your local THERMACUT® dealer.

65HD 4

FHT-EX[®]105TTH

HAND TORCH ASSEMBLY



Item F	Part No.	Description	Pcs	
1. E	1. EX-5-133-002 DEMO FHT-EX®105TTH Hand Torch Assembly/TCS13			
E	EX-5-139-001 FHT-EX®105TTH Hand Torch Assembly-w/o consumables w/5m (16.5') Lead/TCS13		1	
E	EX-5-139-002 FHT-EX®105TTH Hand Torch Assembly w/o consumables w/8m (26') Lead/TCS13		1	
E	EX-5-139-003	FHT-EX®105TTH Hand Torch Assembly w/o consumables w/15m (50') Lead/TCS13	1	
E	EX-5-139-004 FHT-EX®105TTH Hand Torch Assembly w/o consumables w/23m (75') Lead/TCS13		1	
a2. E	EX-0-321-003	Latch with Key Assembly	1	

a LATCH WITH KEY IS NOT CONTENT OF TORCHES ABOVE. IF YOU NEED IT, YOU HAVE TO ORDER SEPARATELY.

FHT-EX[®]105TTH

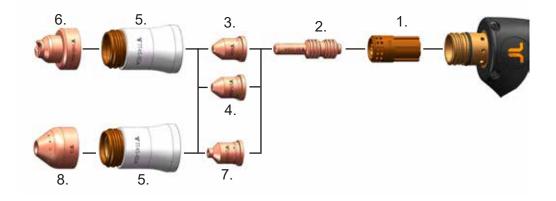
HAND TORCH COMPONENTS



ltem	Part No.	Description	Pcs	ltem	Part No.	Description	Pcs
1.	EX-5-374-010	FHT-EX®105TTH Hand Torch Lead Replacement 5m (16.5')/TCS13	1	9.	EX-0-323-001	TCS13 Plug Body	1
1.	EX-5-374-011	FHT-EX®105TTH Hand Torch Lead Replacement 8m (26')/TCS13	1	10.	EX-5-302-001	Hand Torch Body Repl. Kit (incl. Torch body & Cap sensor)	1
1.	EX-5-374-012	FHT-EX®105TTH Hand Torch Lead Replacement 15m (50')/TCS13	1	11.	EX-5-431-050	O-Ring (fitted on the torch body) - 2 pcs	2
1.	EX-5-374-013	FHT-EX®105TTH Hand Torch Lead Replacement 23m (75')/TCS13	1	12.	EX-5-314-001	Hand Torch Handle Replacement Kit	1
2.	EX-5-318-001	TCS Plug Spring Strain Relief	1	13.	EX-5-305-002	Cap-sensor Replacement Kit with Screws/ Hand Torch	1
3.	EX-0-325-015	TCS Clam Shell Screw Kit (incl. 4 screws)	1	14.	EX-5-313-031	Safety Trigger	1
4.	EX-0-325-002	TCS Clam Shell Upper	1	15.	EX-5-308-001	Hand Torch Handle with Screws	1
5.	EX-0-325-001	TCS Clam Shell Lower	1	16.	EX-5-372-010	Cathode mounting kit	1
6.	EX-0-325-010	Retaining Ring (Outer circlip ring)	1	<mark>a</mark> 17.	EX-0-321-003	Latch w/Key Assembly	1
7.	EX-0-325-009	O-Ring (fitted in the TCS plug)	1	18.	EX-5-313-030	Safety Trigger Micro-Switch	1
8.	EX-0-325-005	Male Crimp Pin for TCS Plug	1				

a LATCH WITH KEY IS NOT CONTENT OF TORCHES ABOVE. IF YOU NEED IT, YOU HAVE TO ORDER SEPARATELY.

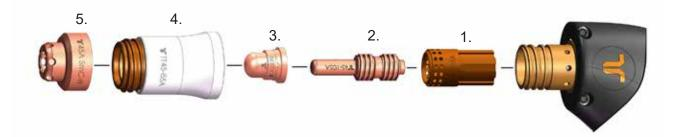
HAND TORCH CONSUMABLES - 45-65 A



ltem	Part No.	Description	Pcs	ltem	Part No.	Description	Pcs
1.	EX-5-404-052	Swirl Ring 45-105 A	1	5.	EX-5-415-050	Nozzle Retaining Cap 45-85 A	1
2.	EX-5-401-051	Electrode 45-105 A	5	6.	EX-5-422-031	Hand Shield 45-85 A	1
3.	EX-5-410-051	Nozzle 45 A	5	7.	EX-5-440-051	Gouging Nozzle 65-85 A	5
4.	EX-5-410-053	Nozzle 65-85 A	5	8.	EX-5-440-050	Gouging Shield	1

Last update of this page: 10/01/2025. See Revision history for details. For product availability, please check with your local THERMACUT* dealer.

HAND TORCH CONSUMABLES - SMOOTHLINE




ltem	Part No.	Description	Pcs
1.	EX-5-404-052	Swirl Ring 45-105 A	1
2.	EX-5-401-051	Electrode 45-105 A	5
3.	EX-5-410-050	Nozzle Smoothline	5
4.	EX-5-415-050	Nozzle Retaining Cap 45-85 A	1
5.	EX-5-420-050	Hand Shield 40/45 A Smoothline	1

Last update of this page: 10/01/2025. See Revision history for details. For product availability, please check with your local THERMACUT* dealer.

FHT-EX[®]105TTM

MACHINE TORCH ASSEMBLY

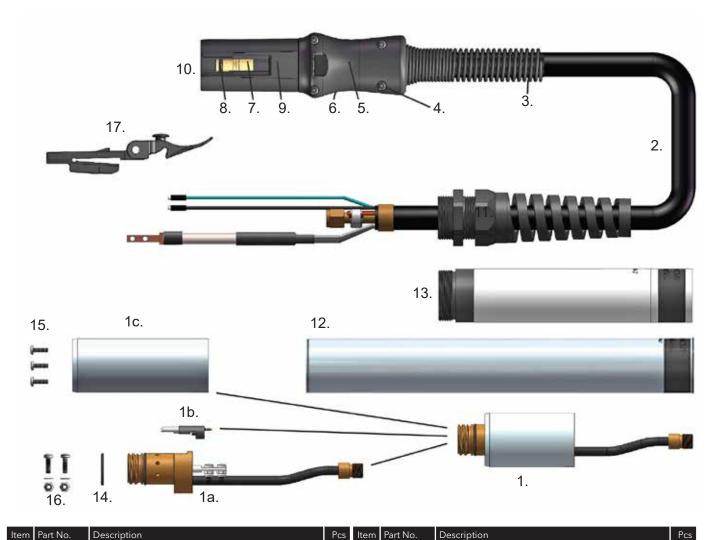


Item Part No.	Description	Pcs
1. EX-5-202-031	1	
1. EX-5-204-031	FHT-EX®105TTM M Torch Assy w/o consumables w/8m (26') Lead/ TCS13	1
1. EX-5-207-032	FHT-EX®105TTM M Torch Assy w/o consumables w/15m (50') Lead/ TCS13	1
1. EX-5-210-034	FHT-EX®105TTM M Torch Assy w/o consumables w/23m (75') Lead/ TCS13	1
NS EX-5-233-020	DEMO FHT-EX®105TTM (STD) Machine Torch Assembly/TCS13	1
2. EX-5-242-021	FHT-EX®105TTSM Short Machine Torch Assembly-w/o consumables w/5m (16.5') Lead/ TCS13	1
2. EX-5-244-021	FHT-EX®105TTSM Short Machine Torch Assembly-w/o consumables w/8m (26') Lead/ TCS13	1
2. EX-5-247-021	FHT-EX®105TTSM Short Machine Torch Assembly-w/o consumables w/15m (50') Lead/ TCS13	1
2. EX-5-250-021	FHT-EX®105TTSM Short Machine Torch Assembly-w/o consumables w/23m (75') Lead/ TCS13	1
NS EX-5-234-021	DEMO FHT-EX®105TTSM Short Machine Torch Assembly/ TCS13	1
a 3. EX-0-321-003	Latch with Key Assembly	1

a LATCH WITH KEY IS NOT CONTENT OF TORCHES ABOVE. IF YOU NEED IT, YOU HAVE TO ORDER SEPARATELY.

FHT-EX[®]105TTM

MACHINE TORCH COMPONENTS

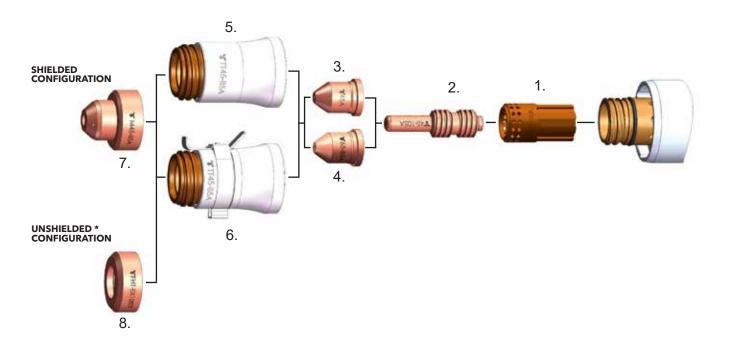


ltem	Part No.	Description	Pcs	ltem	Part No.	Description	Pcs
1.	EX-5-303-011	Machine Torch Body Assembly FHT-EX®105TTM	1	6.	EX-0-325-001	TCS Clam Shell Lower	1
1a.	EX-5-303-010	Machine Torch Body FHT-EX®105TTM	1	7.	EX-0-325-010	Retaining Ring (Outer circlip ring)	1
1b.	EX-5-304-001	Cap Sensor Replacement Kit with Screws/Machine	1	8.	EX-0-325-009	O-Ring (fitted in the TCS plug)	1
TD.	EX-3-304-001	Torch	I	9.	EX-0-325-005	Male Crimp Pin for TCS Plug	1
1c.	EX-5-306-002	Torch Mounting Sleeve (incl. 3 screws)	1	10.	EX-0-323-001	TCS13 Plug Body	1
2.	EX-5-375-010	FHT-EX®105TTM Machine Torch Lead Replacement 5m (16.5')/TCS13	1	11.	EX-5-317-021	Machine Torch Strain Relief	1
2.	EX-5-375-011	FHT-EX®105TTM Machine Torch Lead Replacement 8m (26')/TCS13	1	12.	EX-5-306-011	Standard Mounting Tube *	1
2.	EX-5-375-012	FHT-EX®105TTM Machine Torch Lead Replacement 15m (50')/TCS13	1	13.	EX-5-306-009	Short Mounting Tube	1
2.	EX-5-375-013	FHT-EX®105TTM Machine Torch Lead Replacement 23m (75')/TCS13	1	14.	EX-5-431-050	O-Ring (fitted on the torch body)	1
3.	EX-5-318-001	TCS Plug Spring Strain Relief	1	15.	EX-5-372-005	Torch Mounting Screws Kit (incl. 3 screws)	1
4.	EX-0-325-015	TCS Clam Shell Screw Kit (incl. 4 screws)	1	16.	EX-5-372-010	Catode Mounting Kit	1
5.	EX-0-325-002	TCS Clam Shell Upper	1	a 17.	EX-0-321-003	Latch w/Key Assembly	1

Items EX-5-306-003 Standard Mounting Tube and EX-5-306-005 Standard Mounting Tube Reduction Nut had been replaced with this item (EX-5-306-011) and they are no longer available
 Item EX-5-306-004 Gear rack (designed for the Standard Mounting Tube EX-5-306-003) is no longer available.

a Latch with key is not content of torches above. If you need it, you have to order separately.

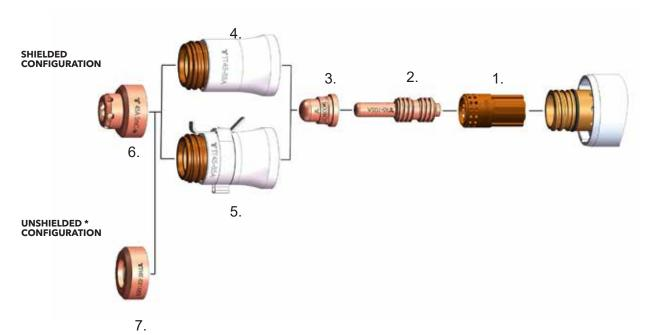
STANDARD MACHINE TORCH CONSUMABLES - 45-65 A



ltem	Part No.	Description	Pcs	ltem	Part No.	Description	Pcs
1.	EX-5-404-052	Swirl Ring 45-105 A	1	5.	EX-5-415-050	Nozzle Retaining Cap 45-85 A	1
2.	EX-5-401-051	Electrode 45-105 A	5	6.	EX-5-415-052	Nozzle Retaining Cap 45-85 A w/IHS Tab	1
3.	EX-5-410-051	Nozzle 45 A	5	7.	EX-5-422-051	Machine Shield 45-85 A	1
4.	EX-5-410-053	Nozzle 65-85 A	5	8.	EX-5-423-001	Deflector	1

* IN COUNTRIES FOLLOWING CE STANDARDS, UNSHIELDED CONSUMABLE CONFIGURATION MAY ONLY BE USED IN MECHANIZED TORCH APPLICATIONS.

MACHINE TORCH CONSUMABLES - SMOOTHLINE

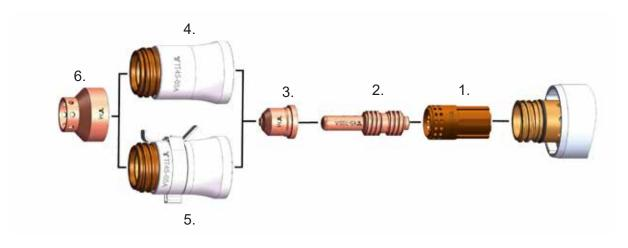


ltem	Part No.	Description	Pcs	Item	Part No.	Description	Pcs
1.	EX-5-404-052	Swirl Ring 45-105 A	1	5.	EX-5-415-052	Nozzle Retaining Cap 45-85 A w/IHS Tab	1
2.	EX-5-401-051	Electrode 45-105 A	5	6.	EX-5-422-050	Machine Shield 40/45 A Smoothline	1
3.	EX-5-410-050	Nozzle Smoothline	5	7.	EX-5-423-001	Deflector	1
4.	EX-5-415-050	Nozzle Retaining Cap 45-85 A	1				

4. EX-5-415-050 Nozzle Retaining Cap 45-85 A

IN COUNTRIES FOLLOWING CE STANDARDS, UNSHIELDED CONSUMABLE CONFIGURATION MAY ONLY BE USED IN MECHANIZED TORCH APPLICATIONS.

MACHINE TORCH CONSUMABLES - MARKING

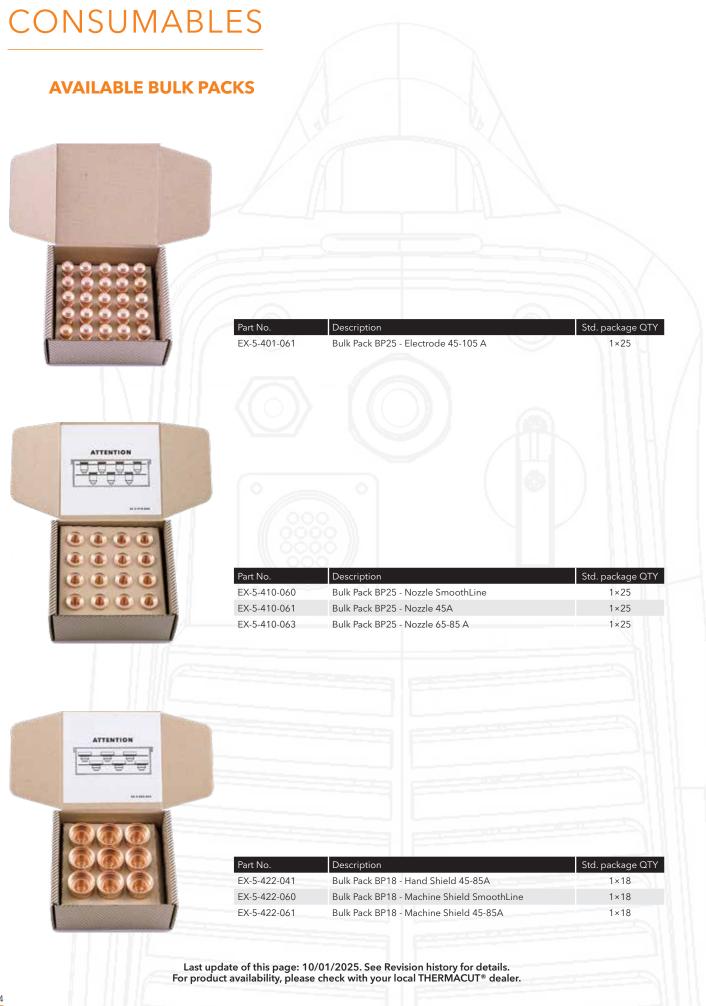


ltem	Part No.	Description	Pcs	ltem	Part No.	Description	Pcs
1.	EX-5-404-052	Swirl Ring 45-105A	1	4.	EX-5-415-050	Nozzle Retaining Cap 45-85A	1
2.	EX-5-401-051	Electrode 45-105 A	5	5.	EX-5-415-052	Nozzle Retaining Cap 45-85A w/IHS Tab	1
3.	EX-5-445-001	Marking Nozzle	5	6.	EX-5-445-002	Marking Shield	1

AVAILABLE TORCH CONSUMABLE KITS FOR ASSEBMLING



Last update of this page: 10/01/2025. See Revision history for details. For product availability, please check with your local THERMACUT® dealer.



THERMACUT®, THE CUTTING COMPANY®, FHT-EX®, EX-TRAFIRE®, EX-TRACK®, EX-TRABEAM® AND EX-TRAFLAME® ARE REGISTERED TRADEMARKS OF THERMACUT, K.S. AND MAY BE REGISTERED IN CZECH REPUBLIC AND/OR OTHER COUNTRIES. ALL OTHER TRADEMARKS ARE PROPERTIES OF THEIR PROFERENCE OWNIERS

CONSUMABLES

AVAILABLE STARTER KIT



CONTAIN OF THE PACKAGE

- 4 pcs of electrodes
- 4 pcs of nozzles 4 pcs of Hand/Machine shields •
- •
- 1 pc of swirl ring 1 pc of torch body O-ring è.

Part No.	Description Std. package QTY
EX-5-432-051	Starter Kit 65-85 A for Hand Torch FHT-EX®105TTH 1
EX-5-433-051	Starter Kit 55/65 A for Machine Torch FHT-EX®105TTM 1
EX-5-432-055	Starter Kit 45 A for Hand Torch FHT-EX®105TTH 1
EX-5-433-055	Starter Kit 45 A for Machine Torch FHT-EX®105TTM 1
	Last update of this page: 10/01/2025. See Revision history for details. For product availability, please check with your local THERMACUT® dealer.
AND MAY BE REGIST	CUTTING COMPANY®, FHT-EX®, EX-TRAFIRE®, EX-TRACK®, EX-TRAFLAME® ARE REGISTERED TRADEMARKS OF THERMACUT, K.S. TERED IN CZECH REPUBLIC AND/OR OTHER COUNTRIES. ALL OTHER PROPERTIES OF THEIR RESPECTIVE OWNERS.

ACCESSORIES



Last update of this page: 10/01/2025. See Revision history for details.

SALES DEPARTMENT EMAIL: SALES@THERMACUT.CZ

ACCESSORIES


	Part No.	Ref. No.	Description	Pcs
	T-12452	EX-0-804-001	Filter-EX Compressed Air Filter	1
2.	T-12453 EX-0-804-002		Filter-EX Air Filter Cartridge	8
3.	EX-0-802-001 EX-0-802-001		Quick Connect Plug with male thread G 1/4" *	1
4.	EX-0-802-002 EX-0-802-002		Quick Connect Coupling with male thread G 1/4" *	1
5.	. T-0994 EX-0-805-001		Silicone Lubricant 0.8 oz	1
6.	EX-5-801-002 EX-5-801-002		Circle Cutting Guide Kit for FHT-EX®105RTXH/FHT-EX®105TTH/FHT-EX®45TTH	1
7.	. EX-5-801-003 EX-5-801-003		Bevel cutting guide kit FHT-EX®105RTXH/105TTH/45TTH	1
8.	N-21811	EX-0-806-001	THERMACUT® Cutting Gloves	1
9.	EX-0-803-001	EX-0-803-001	CNC Interface 14-pin Plug Kit	1
OD 10.	EX-0-803-003	EX-0-803-003	CNC Interface connection lead 3 m	1
	EX-0-803-004	EX-0-803-004	CNC Interface connection lead 6 m	1
HD 11.	EX-0-803-006	EX-0-803-006	CAN bus connection cable 10 m	1
HD	EX-0-803-007	EX-0-803-007	CAN bus connection cable 5 m	1
HD 12.	EX-0-803-008 EX-0-803-008 F		RS422 bus connection cable 10 m	1
HD	EX-0-803-009	EX-0-803-009	RS422 bus connection cable 5 m	1
HD 13.	EX-0-803-010 EX-0-803-010 Universi		Universal connection cable 10 m	1
HD	EX-0-803-011	EX-0-803-011	Universal connection cable 5 m	1
14.	EX-0-803-005	EX-0-803-005	Plasma Arc START/STOP Remote controller for power supplies equipped with CNCinterface	1
15.	EX-5-543-037	EX-5-543-037	Work lead with clamp 300 A/4 m/16 mm²/EU-plug 35-70 mm²	1
OD	EX-5-543-003	EX-5-543-003	Work lead with clamp 300 A/16 m/16 mm²/EU-plug 35-70 mm²	1
OD	EX-5-543-002	EX-5-543-002	Work lead with clamp 300 A/23 m/16 mm²/EU-plug 35-70 mm²	1
OD	EX-5-543-001	EX-5-543-001	Work lead with clamp 300 A/8 m/16 mm²/EU-plug 35-70 mm²	1
17.	EX-6-810-001	EX-6-810-001	Hand gouging heat shield	1

For HD power supplies equipped with serial communication only $\ensuremath{\mathsf{Only}}\xspace$ Only $\ensuremath{\mathsf{OND}}\xspace$ HD

OD *

Items for use with Filter EX

Last update of this page: 10/01/2025. See Revision history for details.



EX-TRAFIRE[®]85HD

INDUSTRIAL CUTTING. HEAVY-DUTY PERFORMANCE.





THERMACUT®, THE CUTTING COMPANY®, FHT-EX®, EX-TRAFIRE®, EX-TRACK®, EX-TRABEAM® AND EX-TRAFLAME® ARE REGISTERED TRADEMARKS OF THERMACUT, K.S. AND MAY BE REGISTERED IN CZECH REPUBLIC AND/OR OTHER COUNTRIES. ALL OTHER TRADEMARKS ARE PROPERTIES OF THEIR RESPECTIVE OWNERS. HEADQUARTES AND PRODUCTION EMAIL: INFO@THERMACUT.CZ

Z EMAIL: SALES DEPARTMENT

EX-TRAFIRE[®]85HD

SPECIFICATIONS

Output current [A]	20-85 (10-85 with built-in Marking Upgrade Kit)
Modes	standard cutting / grid cutting / gouging / marking
Duty cycle T	100 % @ 85 A
Rated output voltage [VDC]	160
Severance cutting capacity [mm]	40(1)
Piercing capacity [mm]	20(1)
Recommended cutting capacity [mm]	20(1)
Plasma gas	compressed air / nitrogen / argon
Max. Air flow (cutting) [lpm/bar]	195/5.2
CNC interface / Serial (RS/CAN bus)	Built - In / optional
Preadjusted voltage divider ratio	50:1
Input voltage [VAC]	$3 \times 400 \pm 15 \%^{(2)}$
Frequency [Hz]	50/60
Dimensions (L×H×W) [mm]	560 × 400 × 260
Weight[kg]	24.4
Certification depending on region	CE
Maximum input pressure [bar/psi]	10/145
Protection level	IP23S
Insulation class	F
Type of hand torch	FHT-EX®105TTH
Type of machine torch	FHT-EX®105TTM

⁽¹⁾Values for low alloy steel, E. G. MS S235JR ⁽²⁾Suitable for generator use



EX-TRAFIRE®85HD

ORDERING INFORMATION

Description	Length	Part No.
MANUAL PLASMA CUTTING SYSTEMS (STANDARD EQUIPPED) Standard (STD) - equipped = CNC interface		
EX-TRAFIRE®85HD/CE/3×400 V / Torch FHT-EX®105TTH /Starter Kit	5 m / 16.4 '	EX-4-010-00
EX-TRAFIRE®85HD/CE/3×400 V / Torch FHT-EX®105TTH /Starter Kit	8 m / 26.2 ′	EX-4-010-01
EX-TRAFIRE®85HD/CE/3×400 V / Torch FHT-EX®105TTH /Starter Kit	15 m / 49.2 '	EX-4-010-01
EXt-TRAFIRE®85HD/CE/3×400 V / Torch FHT-EX®105TTH /Starter Kit	23 m / 49.2 ʻ	EX-4-010-01
MECHANIZED PLASMA CUTTING SYSTEMS (FULLY EQUIPPED) Fully-equipped = CNC interface & Serial interfaceport (RS/CAN bus)		
EX-TRAFIRE®85HD/CE/3×400 V / Torch FHT-EX®105TTM STD-NR /Starter Kit	8 m / 26.2 '	EX-4-011-01
EX-TRAFIRE®85HD/CE/3×400 V / Torch FHT-EX®105TTM STD-NR /Starter Kit	15 m / 49.2 '	EX-4-011-02
EX-TRAFIRE®85HD/CE 3×400 V / Torch FHT-EX®105TTSM /Starter Kit	8 m / 26.2 '	EX-4-012-00
EX-TRAFIRE®85HD/CE 3×400 V / Torch FHT-EX®105TTSM /Starter Kit	15 m / 49.2 '	EX-4-012-00
EX-TRAFIRE®85HD/CE/3×400 V (+ Marking) / Torch FHT-EX®105TTM STD-NR /M Starter Kit	8 m / 26.2 '	EX-4-015-00
EX-TRAFIRE®85HD/CE/3×400 V (+ Marking) / FHT-EX®105TTM STD-NR /M Starter Kit	15 m / 49.2 '	EX-4-015-0
EX-TRAFIRE®85HD CE 3×400 V (+ Marking) / Torch FHT-EX®105TTSM /M Starter Kit	8 m / 26.2 '	EX-4-016-0
EX-TRAFIRE®85HD CE 3×400 V (+ Marking) / Torch FHT-EX®105TTSM /M Starter Kit	15 m / 49.2 '	EX-4-016-0
MECHANIZED PLASMA CUTTING SYSTEMS (STANDARD EQUIPPED) Standard (STD) - equipped = CNC interface		
EX-TRAFIRE®85HD/CE/3×400 V / Torch FHT-EX®105TTM STD-NR /Starter Kit	8 m / 26.2 ′	EX-4-013-00
EX-TRAFIRE®85HD/CE/3×400 V / Torch FHT-EX®105TTM STD-NR /Starter Kit	15 m / 49.2 '	EX-4-013-00
EX-TRAFIRE®85HD/CE 3×400 V / Torch FHT-EX®105TTSM /Starter Kit	8 m / 26.2 '	EX-4-014-0
EX-TRAFIRE®85HD/CE 3×400 V / Torch FHT-EX®105TTSM /Starter Kit	15 m / 49.2 '	EX-4-014-0
EX-TRAFIRE®85HD/CE/3×400 V (+ Marking) / Torch FHT-EX®105TTM STD-NR /M Starter Kit	8 m / 26.2 '	EX-4-017-0
EX-TRAFIRE®85HD/CE/3×400 V (+ Marking) / Torch FHT-EX®105TTM STD-NR /M Starter Kit	15 m / 49.2 '	EX-4-017-00
EX-TRAFIRE®85HD CE 3×400 V (+ Marking) / Torch FHT-EX®105TTSM /M Starter Kit	8 m / 26.2 '	EX-4-018-00
EX-TRAFIRE®85HD CE 3×400 V (+ Marking) / Torch FHT-EX®105TTSM /M Starter Kit	15 m / 49.2 ʻ	EX-4-018-0
PLASMA CUTTING UNITS (FULLY + SUPER FULLY EQUIPPED) Fully-equipped = CNC interface & Serial interfaceport (RS/CAN bus)		
EX-TRAFIRE®85HD/CE/3×400 V power supply unit		EX-4-001-00
EX-TRAFIRE® 85HD/CE/3×400V power supply unit / SUPER FULLY EQUIPPED (+ Marking Upgrade Kit)		EX-4-004-00
PLASMA CUTTING UNITS (STDANDARD + SUPER STD EQUIPPED) Standard (STD) - equipped = CNC interface		
		EX-4-003-00
EX-TRAFIRE®85HD/CE/3×400 V power supply unit		

AVAILABLE BULK PACKS

Information about available bulk packs on the end of Torch Consumables section

AVAILABLE STARTER KITS

Information about available starter kits on the end of Torch Consumables section

ACCESSORIES

Information about available accesories on the last pages of this section

Last update of this page: 10/01/2025. See Revision history for details. For product availability, please check with your local THERMACUT® dealer.

THERMACUT®, THE CUTTING COMPANY®, FHT-EX®, EX-TRAFIRE®, EX-TRACK®, EX-TRABEAM® AND EX-TRAFLAME® ARE REGISTERED TRADEMARKS OF THERMACUT, K.S. AND MAY BE REGISTERED IN CZECH REPUBLIC AND/OR OTHER COUNTRIES. ALL OTHER TRADEMARKS ARE PROPERTIES OF THEIR RESPECTIVE OWNERS.

85HD_3

FHT-EX[®]105TT





TThe high-performing FHT-EX®105TT H/M hand and machine torches meet the tough demands of continuous operations. Designed for optimal use with 105HD power supply for cutting, gouging, grid-cutting and marking, while allowing cut thickness up to 50 mm with greater precision and speed.

Thanks to the THERMACUT® Torch Connection System (TCS), changing the torch is a quick and easy process. The powerful torches are the result of decades of experience in the field of plasma cutting. They feature an extremely robust and durable design in which all consumables can be replaced quickly and easily.



BENEFITS

- High-performant torches for mechanised applications and handheld use
- Ergonomic handheld torches for safe and reliable holding and guiding in all positions
- Compact and flexible for handheld applications, even in the case of tight radii or gouging of fillet welds
 - 100 % duty cycle at 85 A, ideal for continuous use
- Optimal for plate thicknesses of up to 40 mm, thanks to high power reserves
- Consumables with an extended lifetime
- Quick and tool-free replacement of consumables
- Piercing 20 mm
- Perfectly designed for use with EX-TRAFIRE®105HD power supplies



FHT-EX[®]105TTH

HAND TORCH ASSEMBLY



ltem	Part No.	Description	Pcs
1.	EX-5-133-002	DEMO FHT-EX®105TTH Hand Torch Assembly/TCS13	1
	EX-5-139-001	FHT-EX®105TTH Hand Torch Assembly-w/o consumables w/5m (16.5′) Lead/TCS13	1
	EX-5-139-002	FHT-EX®105TTH Hand Torch Assembly w/o consumables w/8m (26') Lead/TCS13	1
	EX-5-139-003	FHT-EX®105TTH Hand Torch Assembly w/o consumables w/15m (50') Lead/TCS13	1
	EX-5-139-004	FHT-EX®105TTH Hand Torch Assembly w/o consumables w/23m (75') Lead/TCS13	1
<mark>a</mark> 2.	EX-0-321-003	Latch with Key Assembly	1

a LATCH WITH KEY IS NOT CONTENT OF TORCHES ABOVE. IF YOU NEED IT, YOU HAVE TO ORDER SEPARATELY.

FHT-EX[®]105TTH

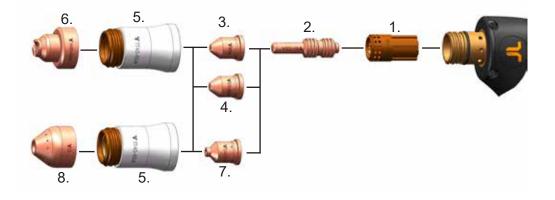
HAND TORCH COMPONENTS



ltem	Part No.	Description	Pcs	ltem	Part No.	Description	Pcs
1.	EX-5-374-010	FHT-EX®105TTH Hand Torch Lead Replacement 5m (16.5')/TCS13	1	9.	EX-0-323-001	TCS13 Plug Body	1
1.	EX-5-374-011	FHT-EX®105TTH Hand Torch Lead Replacement 8m (26')/TCS13	1	10.	EX-5-302-001	Hand Torch Body Repl. Kit (incl. Torch body & Cap sensor)	1
1.	EX-5-374-012	FHT-EX®105TTH Hand Torch Lead Replacement 15m (50')/TCS13	1	11.	EX-5-431-050	O-Ring (fitted on the torch body) - 2 pcs	2
1.	EX-5-374-013	FHT-EX®105TTH Hand Torch Lead Replacement 23m (75')/TCS13	1	12.	EX-5-314-001	Hand Torch Handle Replacement Kit	1
2.	EX-5-318-001	TCS Plug Spring Strain Relief	1	13.	EX-5-305-002	Cap-sensor Replacement Kit with Screws/ Hand Torch	1
3.	EX-0-325-015	TCS Clam Shell Screw Kit (incl. 4 screws)	1	14.	EX-5-313-031	Safety Trigger	1
4.	EX-0-325-002	TCS Clam Shell Upper	1	15.	EX-5-308-001	Hand Torch Handle with Screws	1
5.	EX-0-325-001	TCS Clam Shell Lower	1	16.	EX-5-372-010	Cathode mounting kit	1
6.	EX-0-325-010	Retaining Ring (Outer circlip ring)	1	a 17.	EX-0-321-003	Latch w/Key Assembly	1
7.	EX-0-325-009	O-Ring (fitted in the TCS plug)	1	18.	EX-5-313-030	Safety Trigger Micro-Switch	1
8.	EX-0-325-005	Male Crimp Pin for TCS Plug	1				

a LATCH WITH KEY IS NOT CONTENT OF TORCHES ABOVE. IF YOU NEED IT, YOU HAVE TO ORDER SEPARATELY.

HAND TORCH CONSUMABLES - 45-85 A

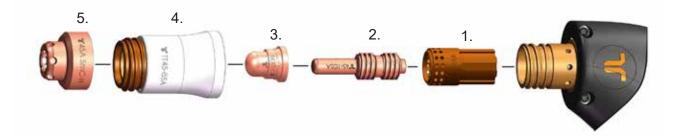


lt	em Part No.	Description	Pcs	ltem	Part No.	Description	Pcs
	1. EX-5-404-052	Swirl Ring 45-105 A	1	5.	EX-5-415-050	Nozzle Retaining Cap 45-85 A	1
	2. EX-5-401-051	Electrode 45-105 A	5	6.	EX-5-422-031	Hand Shield 45-85 A	1
	3. EX-5-410-051	Nozzle 45 A	5	7.	EX-5-440-051	Gouging Nozzle 65-85 A	5
	4. EX-5-410-053	Nozzle 65-85 A	5	8.	EX-5-440-050	Gouging Shield	1

Last update of this page: 10/01/2025. See Revision history for details. For product availability, please check with your local THERMACUT* dealer.

85HD_7


HAND TORCH CONSUMABLES - SMOOTHLINE



ltem	Part No.	Description	Pcs
1.	EX-5-404-052	Swirl Ring 45-105 A	1
2.	EX-5-401-051	Electrode 45-105 A	5
3.	EX-5-410-050	Nozzle Smoothline	5
4.	EX-5-415-050	Nozzle Retaining Cap 45-85 A	1
5.	EX-5-420-050	Hand Shield 40/45 A Smoothline	1

FHT-EX[®]105TTM

MACHINE TORCH ASSEMBLY

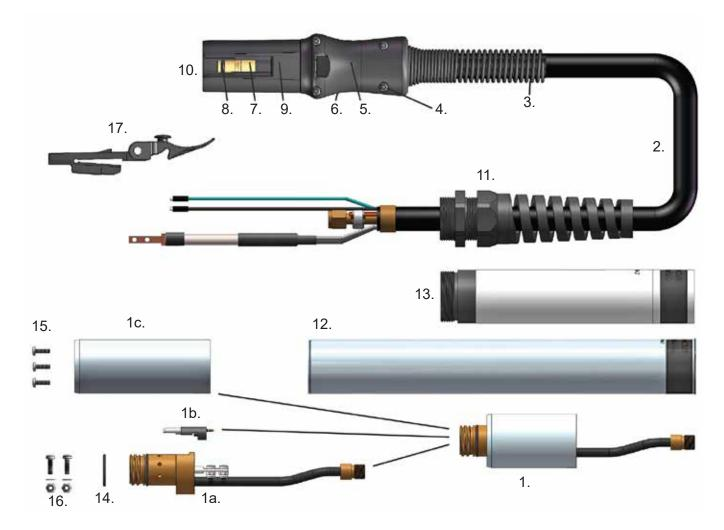


ltem	Part No.	Description	Pcs
1.	EX-5-202-031	FHT-EX®105TTM M Torch Assy w/o consumables w/5m (16.5')Lead/ TCS13	1
1.	EX-5-204-031	FHT-EX®105TTM M Torch Assy w/o consumables w/8m (26') Lead/ TCS13	1
1.	EX-5-207-032	FHT-EX®105TTM M Torch Assy w/o consumables w/15m (50') Lead/ TCS13	1
1.	EX-5-210-034	FHT-EX®105TTM M Torch Assy w/o consumables w/23m (75') Lead/ TCS13	1
NS	EX-5-233-020	DEMO FHT-EX®105TTM (STD) Machine Torch Assembly/TCS13	1
2.	EX-5-242-021	FHT-EX®105TTSM Short Machine Torch Assembly-w/o consumables w/5m (16.5') Lead/ TCS13	1
2.	EX-5-244-021	FHT-EX®105TTSM Short Machine Torch Assembly-w/o consumables w/8m (26') Lead/ TCS13	1
2.	EX-5-247-021	FHT-EX®105TTSM Short Machine Torch Assembly-w/o consumables w/15m (50') Lead/ TCS13	1
2.	EX-5-250-021	FHT-EX®105TTSM Short Machine Torch Assembly-w/o consumables w/23m (75') Lead/ TCS13	1
NS	EX-5-234-021	DEMO FHT-EX®105TTSM Short Machine Torch Assembly/ TCS13	1
a 3.	EX-0-321-003	Latch with Key Assembly	1

a LATCH WITH KEY IS NOT CONTENT OF TORCHES ABOVE. IF YOU NEED IT, YOU HAVE TO ORDER SEPARATELY.

FHT-EX[®]105TTM

MACHINE TORCH COMPONENTS

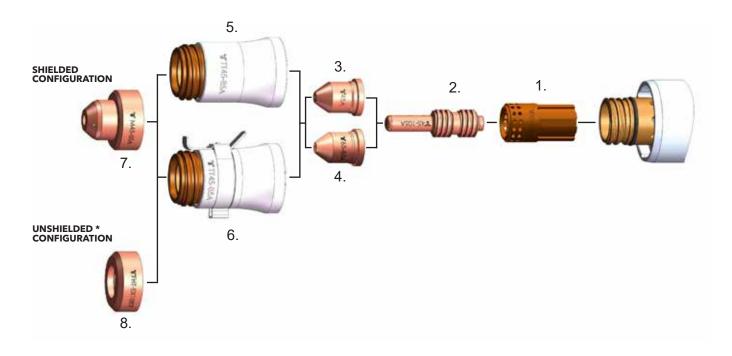


ltem	Part No.	Description	Pcs	Item	Part No.	Description	Pcs
1.	EX-5-303-011	Machine Torch Body Assembly FHT-EX®105TTM	1	7.	EX-0-325-010	Retaining Ring (Outer circlip ring)	1
1a.	EX-5-303-010	Machine Torch Body FHT-EX®105TTM	1	8.	EX-0-325-009	O-Ring (fitted in the TCS plug)	1
1b.	EX-5-304-001	Cap Sensor Repl. Kit with Screws/Machine Torch	1	9.	EX-0-325-005	Male Crimp Pin for TCS Plug	1
1c.	EX-5-306-002	Torch Mounting Sleeve (incl. 3 screws)	1	10.	EX-0-323-001	TCS13 Plug Body	1
2.	EX-5-375-010	FHT-EX®105TTM Machine Torch Lead Replacement 5m (16.5')/TCS13	1	11.	EX-5-317-021	Machine Torch Strain Relief	1
2.	EX-5-375-011	FHT-EX®105TTM Machine Torch Lead Replacement 8m (26')/TCS13	1	12.	EX-5-306-011	Standard Mounting Tube *	1
2.	EX-5-375-012	FHT-EX®105TTM Machine Torch Lead Replacement 15m (50')/TCS13	1	13.	EX-5-306-009	Short Mounting Tube	1
2.	EX-5-375-013	FHT-EX®105TTM Machine Torch Lead Replacement 23m (75')/TCS13	1	14.	EX-5-431-050	O-Ring (fitted on the torch body)	1
3.	EX-5-318-001	TCS Plug Spring Strain Relief	1	15.	EX-5-372-005	Torch Mounting Screws Kit (incl. 3 screws)	1
4.	EX-0-325-015	TCS Clam Shell Screw Kit (incl. 4 screws)	1	16.	EX-5-372-010	Catode Mounting Kit	1
5.	EX-0-325-002	TCS Clam Shell Upper	1	a17.	EX-0-321-003	Latch w/Key Assembly	1
6.	EX-0-325-001	TCS Clam Shell Lower	1				

Items EX-5-306-003 Standard Mounting Tube and EX-5-306-005 Standard Mounting Tube Reduction Nut had been replaced with this item (EX-5-306-011) and they are no longer available Item EX-5-306-004 Gear rack (designed for the Standard Mounting Tube EX-5-306-003) is no longer available.

Latch with Key is not content of torches above. If you need it, you have to order separately а

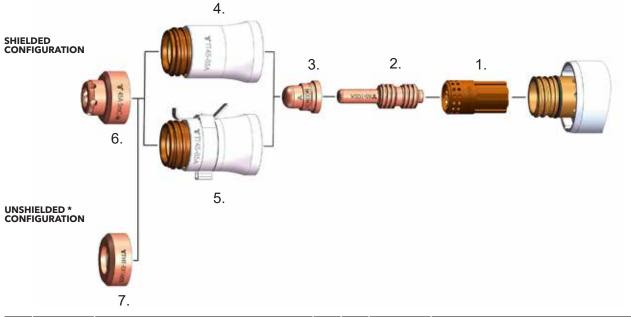
STANDARD MACHINE TORCH SPOTŘEBNÍ DÍLY - 45-85 A



ltem	Part No.	Description	Pcs	ltem	Part No.	Description	Pcs
1.	EX-5-404-052	Swirl Ring 45-105 A	1	5.	EX-5-415-050	Nozzle Retaining Cap 45-85 A	1
2.	EX-5-401-051	Electrode 45-105 A	5	6.	EX-5-415-052	Nozzle Retaining Cap 45-85 A w/IHS Tab	1
3.	EX-5-410-051	Nozzle 45 A	5	7.	EX-5-422-051	Machine Shield 45-85 A	1
4.	EX-5-410-053	Nozzle 65-85 A	5	8.	EX-5-423-001	Deflector	1

* IN COUNTRIES FOLLOWING CE STANDARDS, UNSHIELDED CONSUMABLE CONFIGURATION MAY ONLY BE USED IN MECHANIZED TORCH APPLICATIONS.

MACHINE TORCH CONSUMABLES - SMOOTHLINE

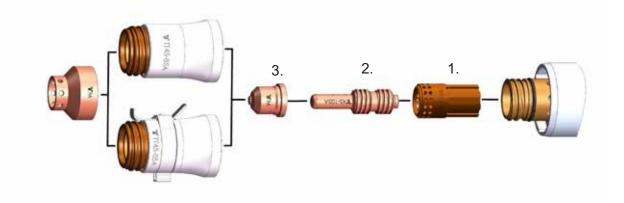


ltem	Part No.	Description	Pcs	ltem	Part No.	Description	Pcs
1.	EX-5-404-052	Swirl Ring 45-105 A	1	5.	EX-5-415-052	Nozzle Retaining Cap 45-85 A w/IHS Tab	1
2.	EX-5-401-051	Electrode 45-105 A	5	6.	EX-5-422-050	Machine Shield 40/45 A Smoothline	1
3.	EX-5-410-050	Nozzle Smoothline	5	7.	EX-5-423-001	Deflector	1
4.	EX-5-415-050	Nozzle Retaining Cap 45-85 A	1				

4. EX-5-415-050 Nozzle Retaining Cap 45-85 A

IN COUNTRIES FOLLOWING CE STANDARDS, UNSHIELDED CONSUMABLE CONFIGURATION MAY ONLY BE USED IN MECHANIZED TORCH * APPLICATIONS.

MACHINE TORCH CONSUMABLES - MARKING



ltem	Part No.	Description	Pcs	ltem	Part No.	Description	Pcs
1.	EX-5-404-052	Swirl Ring 45-105A	1	4.	EX-5-415-050	Nozzle Retaining Cap 45-85A	1
2.	EX-5-401-051	Electrode 45-105 A	5	5.	EX-5-415-052	Nozzle Retaining Cap 45-85A w/IHS Tab	1
3.	EX-5-445-001	Marking Nozzle	5	6.	EX-5-445-002	Marking Shield	1

AVAILABLE TORCH CONSUMABLE KITS FOR ASSEBMLING



Item	Part No.	Description	Std. package QTY
1.	EX-5-439-015	H65A Consumable kit for assembling of FHT-EX®105TTH torch	1
	EX-5-439-016	H85A Consumable kit for assembling of FHT-EX®105TTH torch	1
2.	EX-5-439-010	M65A Consumable kit for assembling of FHT-EX®105TTM torch	1
	EX-5-439-011	M85A Consumable kit for assembling of FHT-EX®105TTM torch	1

Last update of this page: 10/01/2025. See Revision history for details. For product availability, please check with your local THERMACUT® dealer.

85HD_13



CONSUMABLES

AVAILABLE STARTER KIT



CONTAIN OF THE PACKAGE

- 4 pcs of electrodes
- 4 pcs of nozzles 4 pcs of Hand/Machine shields 1 pc of swirl ring 1 pc of torch body O-ring
- è

Part No.	Description	Std. package QTY
EX-5-432-051	Starter Kit 65-85 A for Hand Torch FHT-EX®105TTH	1
EX-5-433-051	Starter Kit 65-85 A for Machine Torch FHT-EX®105TTM	1
EX-5-432-055	Starter Kit 45 A for Hand Torch FHT-EX®105TTH	1
EX-5-433-055	Starter Kit 45 A for Machine Torch FHT-EX®105TTM	1
	Last update of this page: 10/01/202 For product availability, please check v	

85HD_15

THERMACUT®, THE CUTTING COMPANY®, FHT-EX®, EX-TRAFIRE®, EX-TRACK®, EX-TRABEAM® AND EX-TRAFLAME® ARE REGISTERED TRADEMARKS OF THERMACUT, K.S. AND MAY BE REGISTERED IN CZECH REPUBLIC AND/OR OTHER COUNTRIES. ALL OTHER TRADEMARKS ARE PROPERTIES OF THEIR RESPECTIVE OWNERS.

HEADQUARTES AND PRODUCTION

EMAIL: INFO@THERMACUT.CZ

SALES DEPARTMENT EMAIL: SALES@THERMACUT.CZ

ACCESSORIES



Last update of this page: 10/01/2025. See Revision history for details.

ACCESSORIES


	Part No.	Ref. No.	Description	Pcs
1.	T-12452	EX-0-804-001	Filter-EX Compressed Air Filter	1
2.	T-12453	EX-0-804-002	Filter-EX Air Filter Cartridge	8
3.	EX-0-802-001	EX-0-802-001	Quick Connect Plug with male thread G 1/4" *	1
4.	EX-0-802-002	EX-0-802-002	Quick Connect Coupling with male thread G 1/4" *	1
5.	T-0994	EX-0-805-001	Silicone Lubricant 0.8 oz	1
6.	EX-5-801-002	EX-5-801-002	Circle Cutting Guide Kit for FHT-EX®105RTXH/FHT-EX®105TTH/FHT-EX®45TTH	1
7.	EX-5-801-003	EX-5-801-003	Bevel cutting guide kit FHT-EX®105RTXH/105TTH/45TTH	1
8.	N-21811	EX-0-806-001	THERMACUT® Cutting Gloves	1
9.	EX-0-803-001	EX-0-803-001	CNC Interface 14-pin Plug Kit	1
od 10.	EX-0-803-003	EX-0-803-003	CNC Interface connection lead 3 m	1
	EX-0-803-004	EX-0-803-004	CNC Interface connection lead 6 m	1
HD 11.	EX-0-803-006	EX-0-803-006	CAN bus connection cable 10 m	1
HD	EX-0-803-007	EX-0-803-007	CAN bus connection cable 5 m	1
HD 12.	EX-0-803-008	EX-0-803-008	RS422 bus connection cable 10 m	1
HD	EX-0-803-009	EX-0-803-009	RS422 bus connection cable 5 m	1
HD 13.	EX-0-803-010	EX-0-803-010	Universal connection cable 10 m	1
HD OD	EX-0-803-011	EX-0-803-011	Universal connection cable 5 m	1
14.	EX-0-803-005	EX-0-803-005	Plasma Arc START/STOP Remote controller for power supplies equipped with CNCinterface	1
15.	EX-5-543-037	EX-5-543-037	Work lead with clamp 300 A/4 m/16 mm²/EU-plug 35-70 mm²	1
OD	EX-5-543-003	EX-5-543-003	Work lead with clamp 300 A/16 m/16 mm²/EU-plug 35-70 mm²	1
OD	EX-5-543-002	EX-5-543-002	Work lead with clamp 300 A/23 m/16 mm²/EU-plug 35-70 mm²	1
OD	EX-5-543-001	EX-5-543-001	Work lead with clamp 300 A/8 m/16 mm²/EU-plug 35-70 mm²	1
17.	EX-6-810-001	EX-6-810-001	Hand gouging heat shield	1

For HD power supplies equipped with serial communication only $\ensuremath{\mathsf{Only}}\xspace$ Only ON DEMAND HD

0D *

Items for use with Filter EX

Last update of this page: 10/01/2025. See Revision history for details.



EX-TRAFIRE[®]105HD

INDUSTRIAL CUTTING. HEAVY-DUTY PERFORMANCE.





THERMACUT®, THE CUTTING COMPANY®, FHT-EX®, EX-TRAFIRE®, EX-TRACK®, EX-TRABEAM® AND EX-TRAFLAME® ARE REGISTERED TRADEMARKS OF THERMACUT, K.S. AND MAY BE REGISTERED IN CZECH REPUBLIC AND/OR OTHER COUNTRIES. ALL OTHER TRADEMARKS ARE PROPERTIES OF THEIR RESPECTIVE OWNERS.

HEADQUARTES AND PRODUCTION EMAIL: INFO@THERMACUT.CZ

EX-TRAFIRE®105HD

SPECIFICATIONS

Output current [A]	20-105 (10-105 with built-in Marking Upgrade Kit
Modes	standard cutting / grid cutting / gouging / marking
Duty cycle	100 % @ 105 A
Rated output voltage [VDC]	180
Severance cutting capacity [mm]	50 ⁽¹⁾
Piercing capacity [mm]	2011
Recommended cutting capacity [mm]	20'')
Plasma gas	compressed air / nitrogen / argon
Max. Air flow (cutting) [lpm/bar]	205/5.2
CNC interface / Serial (RS/CAN bus)	Built - In / optional
Preadjusted voltage divider ratio	50:1
Input voltage [VAC]	$3 \times 400 \pm 15 \%$ ⁽²⁾
Frequency [Hz]	50/60
Dimensions (L×H×W) [mm]	613 × 515 × 302
Weight[kg]	35.4
Certification depending on region	CE
Maximum input pressure [bar/psi]	10/145
Protection level	IP23S
Insulation class	F
Type of torch - Hand / Machine	FHT-EX®105TTH/M
Type of machine torch	FHT-EX®105TTM

⁽¹⁾Values for low alloy steel, E. G. MS S235JR ⁽²⁾Suitable for generator use



EX-TRAFIRE®105HD

ORDERING INFORMATION

Description		Length	Part No.
MANUAL PLASMA CUTTING SYSTEMS (STANDARD EQUIPPED) Standard (STD) - equipped = CNC interface			
EX-TRAFIRE®105HD/CE/3×400 V / Torch FHT-EX®105TTH/Starter Kit		5 m / 16.4 '	EX-5-010-009
EX-TRAFIRE®105HD/CE/3×400 V / Torch FHT-EX®105TTH/Starter Kit		8 m / 26.2 '	EX-5-010-010
EX-TRAFIRE®105HD/CE/3×400 V / Torch FHT-EX®105TTH/Starter Kit		15 m / 49.2 ′	EX-5-010-011
EX-TRAFIRE®105HD/CE/3×400 V / Torch FHT-EX®105TTH/Starter Kit		23 m / 75.5 '	EX-5-010-012
MECHANIZED PLASMA CUTTING SYSTEMS (FULLY EQUIPPED) Fully-equipped = CNC interface & Serial interfaceport (RS/CAN bus)			
EX-TRAFIRE®105HD/CE/3×400 V / Torch FHT-EX®105TTM STD-NR/Starter Kit		8 m / 26.2 '	EX-5-011-019
EX-TRAFIRE®105HD/CE/3×400 V / Torch FHT-EX®105TTM STD-NR/Starter Kit		15 m / 49.2 '	EX-5-011-020
EX-TRAFIRE®105HD CE 3×400 V / Torch FHT-EX®105TTSM/Starter Kit		8 m / 26.2 '	EX-5-012-006
EX-TRAFIRE®105HD CE 3×400 V / Torch FHT-EX®105TTSM/Starter Kit		15 m / 49.2 '	EX-5-012-007
EX-TRAFIRE®105HD/CE/3×400 V (+ Marking) / Torch FHT-EX®105TTM STD-NR /M	M Starter Kit	8 m / 26.2 '	EX-5-015-001
EX-TRAFIRE®105HD/CE/3×400 V (+ Marking) / Torch FHT-EX®105TTM STD-NR /N	VI Starter Kit	15 m / 49.2 '	EX-5-015-002
EX-TRAFIRE®105HD CE 3×400 V (+ Marking) / Torch FHT-EX®105TTSM /M Starter	r Kit	8 m / 26.2 '	EX-5-016-001
EX-TRAFIRE®105HD CE 3×400 V (+ Marking) / Torch FHT-EX®105TTSM /M Starter	r Kit	15 m / 49.2 '	EX-5-016-002
MECHANIZED PLASMA CUTTING SYSTEMS (STANDARD EQUIPPED Standard (STD) - equipped = CNC interface)		
EX-TRAFIRE®105HD/CE/3×400 V / Torch FHT-EX®105TTM STD-NR/Starter Kit		8 m / 26.2 '	EX-5-013-002
EX-TRAFIRE®105HD/CE/3×400 V / Torch FHT-EX®105TTM STD-NR/Starter Kit		15 m / 49.2 "	EX-5-013-003
EX-TRAFIRE®105HD CE 3×400 V / Torch FHT-EX®105TTSM/Starter Kit		8 m / 26.2 ′	EX-5-014-002
EX-TRAFIRE®105HD CE 3×400 V / Torch FHT-EX®105TTSM/Starter Kit		15 m / 49.2 '	EX-5-014-003
EX-TRAFIRE®105HD/CE/3×400 V (+ Marking) / Torch FHT-EX®105TTM STD-NR /N	VI Starter Kit	8 m / 26.2 ′	EX-5-017-001
EX-TRAFIRE®105HD/CE/3×400 V (+Marking) / Torch FHT-EX®105TTM STD-NR /W	1 Starter Kit	15 m / 49.2 '	EX-5-017-002
EX-TRAFIRE®105HD CE 3×400 V (+ Marking / Torch FHT-EX®105TTSM /M Starter		8 m / 26.2 ′	EX-5-018-001
EX-TRAFIRE®105HD CE 3×400 V (+ Marking) / Torch FHT-EX®105TTSM /M Starter	r Kit	15 m / 49.2 '	EX-5-018-002
PLASMA CUTTING UNITS (FULLY + SUPER FULLY EQUIPPED)			
Fully-equipped = CNC interface & Serial interfaceport (RS/CAN bus (+ Marking Up	pgrade Kit)		
EX-TRAFIRE®105HD/CE/3×400 V power supply unit			EX-5-001-002
EX-TRAFIRE® 105HD/CE/3×400V power supply unit/SUPER FULLY EQUIPPED (+ 1	Marking Upgrade Kit	:)	EX-5-004-001
PLASMA CUTTING UNITS (STANDARD + SUPER STD EQUIPPED) Standard (STD) - equipped = CNC interface (+ Marking Upgrade Kit)			
EX-TRAFIRE®105HD/CE/3×400 V power supply unit			EX-5-003-001
EX-TRAFIRE® 105HD/CE/3×400 V power supply unit EX-TRAFIRE® 105HD/CE/3×400 V power supply unit / SUPER STD EQUIPPED (+ N	Marking Upgrade Kit)	EX-5-005-001
			EX 3 003 001
VAILABLE BULK PACKS			
formation about available bulk packs on the end of Torch Consumables section			
VAILABLE STARTER KITS			
formation about available starter kits on the end of Torch Consumables section			
CCESSORIES			
formation about available accesories on the last pages of this section			
Last update of this page: 10/01/2025. For product availability, please check wit			
For product availability, please check wit	an your local THERI	naco i · uealer.	
HERMACUT®, THE CUTTING COMPANY®, FHT-EX®, EX-TRAFIRE®, EX-TRACK®, K-TRABEAM® AND EX-TRAFLAME® ARE REGISTERED TRADEMARKS OF THERMACUT, K.S.	HEADQUARTES AND PROD		SERVICE AND COMPLAINT

THERMACUT®, THE CUTTING COMPANY®, FHT-EX®, EX-TRAFIRE®, EX-TRACK®, EX-TRABEAM® AND EX-TRAFLAME® ARE REGISTERED TRADEMARKS OF THERMACUT, K.S. AND MAY BE REGISTERED IN CZECH REPUBLIC AND/OR OTHER COUNTRIES. ALL OTHER TRADEMARKS ARE PROPERTIES OF THEIR RESPECTIVE OWNERS. EMAIL: INFO@THERMACUT.CZ

SERVICE AND COMPLAINTS DEPARTMENT EMAIL: SALES@THERMACUT.CZ

105HD_3

FHT-EX®105TT





TThe high-performing FHT-EX®105TT H/M hand and machine torches meet the tough demands of continuous operations. Designed for optimal use with 105HD power supply for cutting, gouging, grid-cutting and marking, while allowing cut thickness up to 50 mm with greater precision and speed.

Thanks to the THERMACUT® Torch Connection System (TCS), changing the torch is a quick and easy process. The powerful torches are the result of decades of experience in the field of plasma cutting. They feature an extremely robust and durable design in which all consumables can be replaced quickly and easily.



BENEFITS

- High-performant torches for mechanised applications and handheld use
- Ergonomic handheld torches for safe and reliable holding and guiding in all positions
- Compact and flexible for handheld applications, even in the case of tight radii or gouging of fillet welds



- 100 % duty cycle at 105 A, ideal for continuous use Optimal for plate thicknesses of up to 50 mm, thanks to high power reserves
- Consumables with an extended lifetime •
- Quick and tool-free replacement of consumables •
- Piercing 20 mm
 - Perfectly designed for use with EX-TRAFIRE®105HD power supplies

FHT-EX[®]105TTH

HAND TORCH ASSEMBLY



ltem	Part No.	Description	Pcs
1.	EX-5-133-002	DEMO FHT-EX®105TTH Hand Torch Assembly/TCS13	1
	EX-5-139-001	FHT-EX®105TTH Hand Torch Assembly-w/o consumables w/5m (16.5′) Lead/TCS13	1
	EX-5-139-002	FHT-EX®105TTH Hand Torch Assembly w/o consumables w/8m (26') Lead/TCS13	1
	EX-5-139-003	FHT-EX®105TTH Hand Torch Assembly w/o consumables w/15m (50') Lead/TCS13	1
	EX-5-139-004	FHT-EX®105TTH Hand Torch Assembly w/o consumables w/23m (75') Lead/TCS13	1
a 2.	EX-0-321-003	Latch with Key Assembly	1

a Latch with Key is not content of torches above. If you need it, you have to order separately.

FHT-EX[®]105TTH

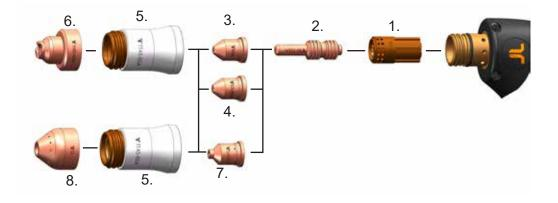
HAND TORCH COMPONENTS



ltem	Part No.	Description	Pcs	ltem	Part No.	Description	Pcs
1.	EX-5-374-010	FHT-EX®105TTH Hand Torch Lead Replacement 5m (16.5')/TCS13	1	9.	EX-0-323-001	TCS13 Plug Body	1
1.	EX-5-374-011	FHT-EX®105TTH Hand Torch Lead Replacement 8m (26')/TCS13	1	10.	EX-5-302-001	Hand Torch Body Repl. Kit (incl. Torch body & Cap sensor)	1
1.	EX-5-374-012	FHT-EX®105TTH Hand Torch Lead Replacement 15m (50')/TCS13	1	11.	EX-5-431-050	O-Ring (fitted on the torch body) - 2 pcs	2
1.	EX-5-374-013	FHT-EX®105TTH Hand Torch Lead Replacement 23m (75')/TCS13	1	12.	EX-5-314-001	Hand Torch Handle Replacement Kit	1
2.	EX-5-318-001	TCS Plug Spring Strain Relief	1	13.	EX-5-305-002	Cap-sensor Replacement Kit w/Screws / Hand Torch	1
3.	EX-0-325-015	TCS Clam Shell Screw Kit (incl. 4 screws)	1	14.	EX-5-313-031	Safety Trigger	1
4.	EX-0-325-002	TCS Clam Shell Upper	1	15.	EX-5-308-001	Hand Torch Handle with Screws	1
5.	EX-0-325-001	TCS Clam Shell Lower	1	16.	EX-5-372-010	Cathode mounting kit	1
6.	EX-0-325-010	Retaining Ring (Outer circlip ring)	1	<mark>a</mark> 17.	EX-0-321-003	Latch w/Key Assembly	1
7.	EX-0-325-009	O-Ring (fitted in the TCS plug)	1	18.	EX-5-313-030	Safety Trigger Micro-Switch	1
8.	EX-0-325-005	Male Crimp Pin for TCS Plug	1				

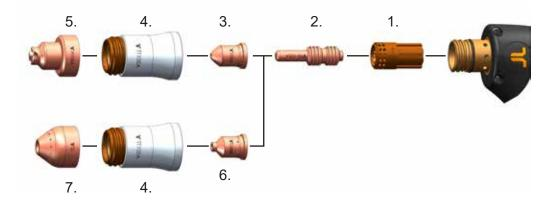
a LATCH WITH KEY IS NOT CONTENT OF TORCHES ABOVE. IF YOU NEED IT, YOU HAVE TO ORDER SEPARATELY.

HAND TORCH CONSUMABLES - 45-85 A



ltem	Part No.	Description	Pcs	ltem	Part No.	Description	Pcs
1.	EX-5-404-052	Swirl Ring 45-105 A	1	5.	EX-5-415-050	Nozzle Retaining Cap 45-85 A	1
2.	EX-5-401-051	Electrode 45-105 A	5	6.	EX-5-422-031	Hand Shield 45-85 A	1
3.	EX-5-410-051	Nozzle 45 A	5	7.	EX-5-440-051	Gouging Nozzle 65-85 A	5
4.	EX-5-410-053	Nozzle 65-85 A	5	8.	EX-5-440-050	Gouging Shield	1

HAND TORCH CONSUMABLES - 105 A

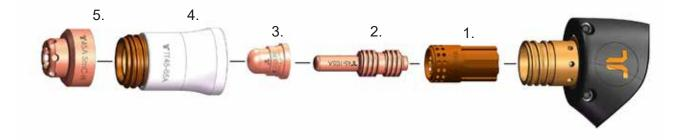


ltem	Part No.	Description	Pcs	ltem	Part No.	Description	Pcs
1.	EX-5-404-052	Swirl Ring 45-105 A	1	5.	EX-5-422-032	Hand Shield 105 A	1
2.	EX-5-401-051	Electrode 45-105 A	5	6.	EX-5-440-052	Gouging Nozzle 105 A	5
3.	EX-5-410-056	Nozzle 105 A	5	7.	EX-5-440-050	Gouging Shield	1
4.	EX-5-415-051	Nozzle Retaining Cap 105 A	1				

Last update of this page: 10/01/2025. See Revision history for details. For product availability, please check with your local THERMACUT* dealer.

105HD_7


HAND TORCH CONSUMABLES - SMOOTHLINE



ltem	Part No.	Description	Pcs
1.	EX-5-404-052	Swirl Ring 45-105 A	1
2.	EX-5-401-051	Electrode 45-105 A	5
3.	EX-5-410-050	Nozzle Smoothline	5
4.	EX-5-415-050	Nozzle Retaining Cap 45-85 A	1
5.	EX-5-420-050	Hand Shield 40/45 A Smoothline	1

FHT-EX[®]105TTM

MACHINE TORCH ASSEMBLY

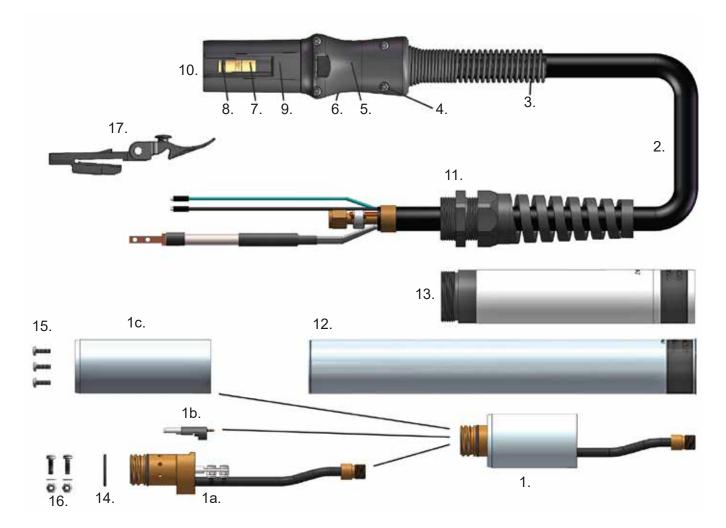


I	ltem	Part No.	Description	Pcs
	1.	EX-5-202-031	FHT-EX®105TTM M Torch Assy w/o consumables w/5m (16.5')Lead/ TCS13	1
	1.	EX-5-204-031	FHT-EX®105TTM M Torch Assy w/o consumables w/8m (26') Lead/ TCS13	1
	1.	EX-5-207-032	FHT-EX®105TTM M Torch Assy w/o consumables w/15m (50') Lead/ TCS13	1
	1.	EX-5-210-034	FHT-EX®105TTM M Torch Assy w/o consumables w/23m (75') Lead/ TCS13	1
	NS	EX-5-233-020	DEMO FHT-EX®105TTM (STD) Machine torch assembly /TCS13	1
	2.	EX-5-242-021	FHT-EX®105TTSM Short Machine torch assembly-w/o consumables w/5m (16.5') Lead/ TCS13	1
	2.	EX-5-244-021	FHT-EX®105TTSM Short Machine torch assembly-w/o consumables w/8m (26') Lead/ TCS13	1
	2.	EX-5-247-021	FHT-EX®105TTSM Short Machine torch assembly-w/o consumables w/15m (50') Lead/ TCS13	1
	2.	EX-5-250-021	FHT-EX®105TTSM Short Machine torch assembly-w/o consumables w/23m (75') Lead/ TCS13	1
	NS	EX-5-234-021	DEMO FHT-EX®105TTSM Short Machine torch assembly/ TCS13	1
а	3.	EX-0-321-003	Latch with Key	1

a Latch with Key is not content of torches above. If you need it, you have to order separately.

FHT-EX[®]105TTM

MACHINE TORCH COMPONENTS



ltem	Part No.	Description	Pcs	Item	Part No.	Description	Pcs
1.	EX-5-303-011	Machine Torch Body Assembly FHT-EX®105TTM	1	7.	EX-0-325-010	Retaining Ring (Outer circlip ring)	1
1a.	EX-5-303-010	Machine Torch Body FHT-EX®105TTM	1	8.	EX-0-325-009	O-Ring (fitted in the TCS plug)	1
1b.	EX-5-304-001	Cap Sensor Repl. Kit with Screws/Machine Torch	1	9.	EX-0-325-005	Male Crimp Pin for TCS Plug	1
1c.	EX-5-306-002	Torch Mounting Sleeve (incl. 3 screws)	1	10.	EX-0-323-001	TCS13 Plug Body	1
2.	EX-5-375-010	FHT-EX®105TTM Machine Torch Lead Repl. 5m (16.5')/TCS13	1	11.	EX-5-317-021	Machine Torch Strain Relief	1
2.	EX-5-375-011	FHT-EX®105TTM Machine Torch Lead Repl. 8m (26')/TCS13	1	12.	EX-5-306-011	Standard Mounting Tube *	1
2.	EX-5-375-012	FHT-EX®105TTM Machine Torch Lead Repl. 15m (50')/TCS13	1	13.	EX-5-306-009	Short Mounting Tube	1
2.	EX-5-375-013	FHT-EX®105TTM Machine Torch Lead Repl. 23m (75')/TCS13	1	14.	EX-5-431-050	O-Ring (fitted on the torch body)	1
3.	EX-5-318-001	TCS Plug Spring Strain Relief	1	15.	EX-5-372-005	Torch Mounting Screws Kit (incl. 3 screws)	1
4.	EX-0-325-015	TCS Clam Shell Screw Kit (incl. 4 screws)	1	16.	EX-5-372-010	Catode Mounting Kit	1
5.	EX-0-325-002	TCS Clam Shell Upper	1	<mark>a</mark> 17.	EX-0-321-003	Latch w/Key Assembly	1
6.	EX-0-325-001	TCS Clam Shell Lower	1				

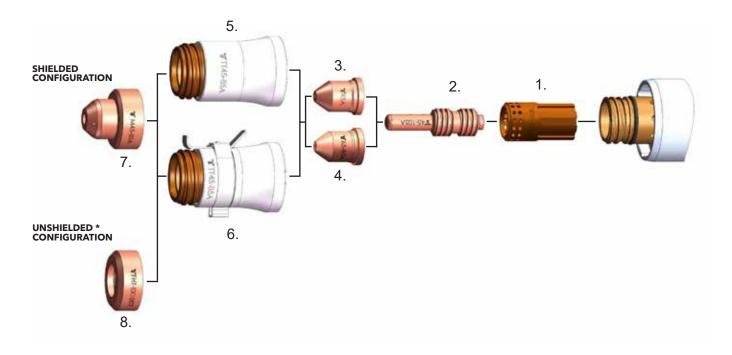
 Items EX-5-306-003 Standard Mounting Tube and EX-5-306-005 Standard Mounting Tube Reduction Nut had been replaced with this Items (EX-5-306-011) and they are no longer available

Item EX-5-306-004 Gear rack (designed for the Standard Mounting Tube EX-5-306-003) is no longer available.

a Latch with Key is not content of torches above. If you need it, you have to order separately.

Last update of this page: 10/01/2025. See Revision history for details. For product availability, please check with your local THERMACUT® dealer.

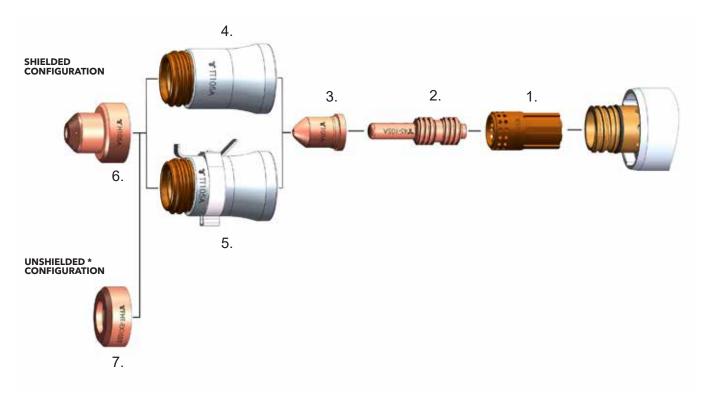
STANDARD MACHINE TORCH CONSUMABLES - 45-85 A



ltem	Part No.	Description	Pcs	ltem	Part No.	Description	Pcs
1.	EX-5-404-052	Swirl Ring 45-105 A	1	5.	EX-5-415-050	Nozzle Retaining Cap 45-85 A	1
2.	EX-5-401-051	Electrode 45-105 A	5	6.	EX-5-415-052	Nozzle Retaining Cap 45-85 A w/IHS Tab	1
3.	EX-5-410-051	Nozzle 45 A	5	7.	EX-5-422-051	Machine Shield 45-85 A	1
4.	EX-5-410-053	Nozzle 65-85 A	5	8.	EX-5-423-001	Deflector	1

* IN COUNTRIES FOLLOWING CE STANDARDS, UNSHIELDED CONSUMABLE CONFIGURATION MAY ONLY BE USED IN MECHANIZED TORCH APPLICATIONS.

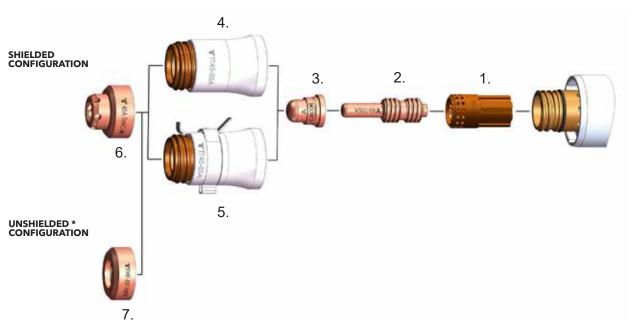
MACHINE TORCH CONSUMABLES - 105 A



Item	Part No.	Description	Pcs
1.	EX-5-404-052	Swirl Ring 45-105 A	1
2.	EX-5-401-051	Electrode 45-105 A	5
3.	EX-5-410-056	Nozzle 105 A	5
4.	EX-5-415-051	Nozzle Retaining Cap 105 A	1
5.	EX-5-415-053	Nozzle Retaining Cap 105 A w/IHS Tab	1
6.	EX-5-422-052	Machine Shield 105 A	1
7.	EX-5-423-001	Deflector	1

* IN COUNTRIES FOLLOWING CE STANDARDS, UNSHIELDED CONSUMABLE CONFIGURATION MAY ONLY BE USED IN MECHANIZED TORCH APPLICATIONS.

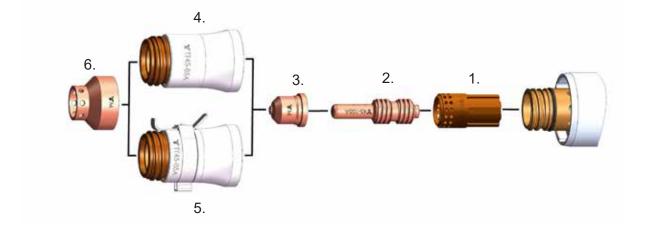
MACHINE TORCH CONSUMABLES - SMOOTHLINE



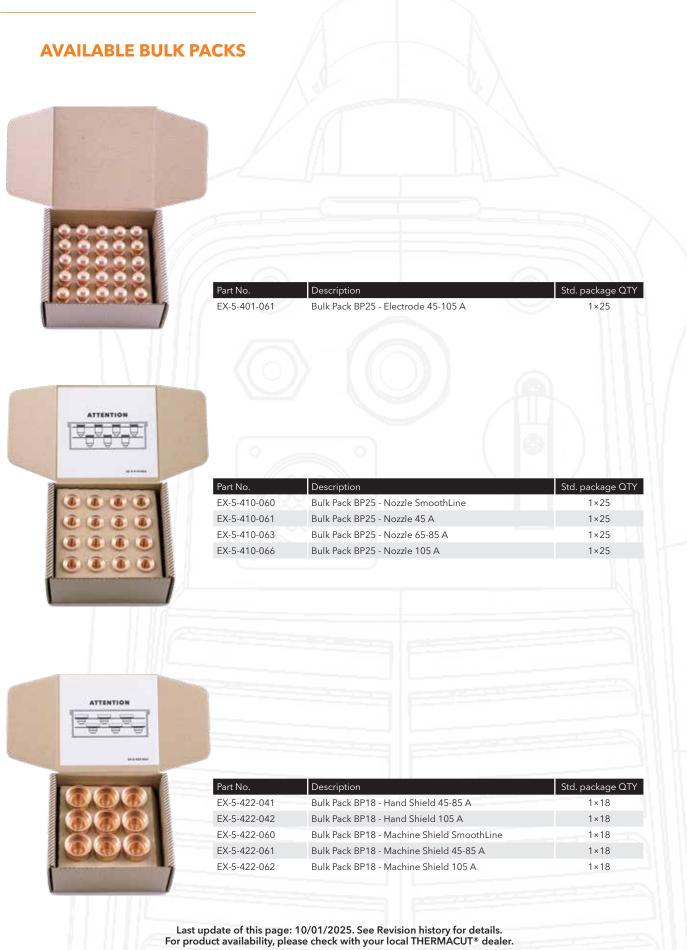
lten	Part No.	Description	Pcs	ltem	Part No.	Description	Pcs
1	. EX-5-404-052	Swirl Ring 45-105 A	1	5.	EX-5-415-052	Nozzle Retaining Cap 45-85 A w/IHS Tab	1
2.	. EX-5-401-051	Electrode 45-105 A	5	6.	EX-5-422-050	Machine Shield 40/45 A Smoothline	1
3	. EX-5-410-050	Nozzle Smoothline	5	7.	EX-5-423-001	Deflector	1
4	. EX-5-415-050	Nozzle Retaining Cap 45-85 A	1				

* IN COUNTRIES FOLLOWING CE STANDARDS, UNSHIELDED CONSUMABLE CONFIGURATION MAY ONLY BE USED IN MECHANIZED TORCH APPLICATIONS.

MACHINE TORCH CONSUMABLES - MARKING



ltem	Part No.	Description	Pcs	Item	Part No.	Description	Pcs
1.	EX-5-404-052	Swirl Ring 45-105A	1	4.	EX-5-415-050	Nozzle Retaining Cap 45-85A	1
2.	EX-5-401-051	Electrode 45-105 A	5	5.	EX-5-415-052	Nozzle Retaining Cap 45-85A w/IHS Tab	1
3.	EX-5-445-001	Marking Nozzle	5	6.	EX-5-445-002	Marking Shield	1



_				
	THERMACUT®, THE CUTTING COMPANY®, FHT-EX®, EX-TRAFIRE®, EX-TRACK®, EX-TRABEAM® AND EX-TRAFI AME® ARE REGISTERED TRADEMARKS OF THERMACUT, K.S.		SALES DEPARTMENT	SERVICE AND COMPLAINTS DEPARTMENT
	AND MAY BE REGISTERED IN CZECH REPUBLIC AND/OR OTHER COUNTRIES. ALL OTHER	EMALE IN OUTLENWACOLOG	EMAIL SALESGITTERMACOT.CZ	EWALL COMPERING THERMACOLOG
	TRADEMARKS ARE PROPERTIES OF THEIR RESPECTIVE OWNERS.			

CONSUMABLES

AVAILABLE STARTER KIT



CONTAIN OF THE PACKAGE

- 4 pcs of electrodes
- 4 pcs of nozzles
- 4 pcs of Hand/Machine shields
- 1 pc of swirl ring
- 1 pc of torch body O-ring

Part No.	Description	Std. package QTY
EX-5-432-051	Starter Kit 65-85 A for Hand Torch FHT-EX®105TTH	1
EX-5-432-054	Starter Kit 105 A for Hand Torch FHT-EX®105TTH	1
EX-5-433-051	Starter Kit 65-85 A for Machine Torch FHT-EX®105TTM	1
EX-5-433-054	Starter Kit 105 A for Machine Torch FHT-EX®105TTM	1
EX-5-432-055	Starter Kit 45 A for Hand Torch FHT-EX®105TTH	1
EX-5-433-055	Starter Kit 45 A for Machine Torch FHT-EX®105TTM	1

AVAILABLE TORCH CONSUMABLE KITS FOR ASSEBMLING



. EX-5-439-015 H65A Consumable kit for assembling of FHT-EX®105TTH torch	
	1
EX-5-439-016 H85A Consumable kit for assembling of FHT-EX®105TTH torch	1
EX-5-439-017 H105A Consumable kit for assembling of FHT-EX®105TTH torch	1
. EX-5-439-010 M65A Consumable kit for assembling of FHT-EX®105TTM torch	1
EX-5-439-011 M85A Consumable kit for assembling of FHT-EX®105TTM torch	1
EX-5-439-012 M105A Consumable kit for assembling of FHT-EX®105TTM torch	1

ACCESSORIES



Last update of this page: 10/01/2025. See Revision history for details.

ACCESSORIES

				_
ltem	Part No.	Ref. No.	Description	Pcs
1.	T-12452	EX-0-804-001	Filter-EX Compressed Air Filter	1
2.	T-12453	EX-0-804-002	Filter-EX Air Filter Cartridge	8
3.	EX-0-802-001	EX-0-802-001	Quick Connect Plug with male thread G 1/4" *	1
4.	EX-0-802-002	EX-0-802-002	Quick Connect Coupling with male thread G 1/4" *	1
5.	T-0994	EX-0-805-001	Silicone Lubricant 0.8 oz	1
6.	EX-5-801-002	EX-5-801-002	Circle Cutting Guide Kit for FHT-EX®105RTXH/FHT-EX®105TTH/FHT-EX®45TTH	1
7.	EX-5-801-003	EX-5-801-003	Bevel cutting guide kit FHT-EX®105RTXH/105TTH/45TTH	1
8.	N-21811	EX-0-806-001	THERMACUT® Cutting Gloves	1
9.	EX-0-803-001	EX-0-803-001	CNC Interface 14-pin Plug Kit	1
od 10.	EX-0-803-003	EX-0-803-003	CNC Interface connection lead 3 m	1
	EX-0-803-004	EX-0-803-004	CNC Interface connection lead 6 m	1
HD 11.	EX-0-803-006	EX-0-803-006	CAN bus connection cable 10 m	1
HD	EX-0-803-007	EX-0-803-007	CAN bus connection cable 5 m	1
HD 12.	EX-0-803-008	EX-0-803-008	RS422 bus connection cable 10 m	1
HD	EX-0-803-009	EX-0-803-009	RS422 bus connection cable 5 m	1
HD 13.	EX-0-803-010	EX-0-803-010	Universal connection cable 10 m	1
HD OD	EX-0-803-011	EX-0-803-011	Universal connection cable 5 m	1
14.	EX-0-803-005	EX-0-803-005	Plasma Arc START/STOP Remote controller for power supplies equipped with CNCinterface	1
15.	EX-5-543-037	EX-5-543-037	Work lead with clamp 300 A/4 m/16 mm²/EU-plug 35-70 mm²	1
OD	EX-5-543-003	EX-5-543-003	Work lead with clamp 300 A/16 m/16 mm²/EU-plug 35-70 mm²	1
OD	EX-5-543-002	EX-5-543-002	Work lead with clamp 300 A/23 m/16 mm²/EU-plug 35-70 mm²	1
OD	EX-5-543-001	EX-5-543-001	Work lead with clamp 300 A/8 m/16 mm²/EU-plug 35-70 mm²	1
17.	EX-6-810-001	EX-6-810-001	Hand gouging heat shield	1

For HD power supplies equipped with serial communication only $\ensuremath{\mathsf{Only}}\xspace$ Only $\ensuremath{\mathsf{OND}}\xspace$ HD

0D *

Items for use with Filter EX

Last update of this page: 10/01/2025. See Revision history for details.

105HD_17



EX-IRAFIRE[®]125HD

INDUSTRIAL CUTTING. HEAVY-DUTY PERFORMANCE.





Automotive and transportation



Steel mils and steel service centers



Shipyards and Offshore



Heavy fabrication

THERMACUT®, THE CUTTING COMPANY®, FHT-EX®, EX-TRAFIRE®, EX-TRACK®, EX-TRABEAM® AND EX-TRAFLAME® ARE REGISTERED TRADEMARKS OF THERMACUT, K.S. AND MAY BE REGISTERED IN CZECH REPUBLIC AND/OR OTHER COUNTRIES. ALL OTHER TRADEMARKS ARE PROPERTIES OF THEIR RESPECTIVE OWNERS. HEADQUARTES AND PRODUCTION EMAIL: INFO@THERMACUT.CZ

UT.CZ EMAIL: SALES@THERMACUT.CZ

EX-TRAFIRE[®]125HD

SPECIFICATIONS

Output current [A]	30-125 (10-125 with built-in Marking Upgrade Kit)
Modes	standard cutting / grid cutting / gouging / marking
Duty cycle	100 % @ 125 A
Rated output voltage [VDC]	180
Severance cutting capacity [mm]	60 ⁽¹⁾
Piercing capacity [mm]	25(1)
Recommended cutting capacity [mm]	401)
Plasma gas	compressed air / nitrogen / argon
Max. Air flow (cutting) [lpm/bar]	175/5.2
CNC interface / Serial (RS/CAN bus)	Built - In / optional
Preadjusted voltage divider ratio	50:1
Input voltage [VAC]	$3 \times 400 \pm 15 \%^{(2)}$
Frequency [Hz]	50/60
Dimensions (L×H×W) [mm]	615 × 310 × 535
Weight[kg]	37.7
Certification depending on region	CE
Maximum input pressure [bar/psi]	10/145
Protection level	IP23S
Insulation class	F
Type of hand torch	FHT-EX®125TTH
Type of machine torch	FHT-EX®125TTM

⁽¹⁾Values for low alloy steel, E. G. MS S235JR ⁽²⁾Suitable for generator use

4 DIFFERENT OPERATION MODES

The plasma cutting systems in the EX-TRAFIRE®HD range are the absolute specialists in meeting tough demands in continuous operation. The mobile EX-TRAFIRE®125HD plasma cutting system with 100% duty cycle is the perfect solution for demanding heavy duty applications in industry.



Last update of this page: 10/01/2025. See Revision history for details. For product availability, please check with your local THERMACUT® dealer.

SALES DEPARTMENT EMAIL: SALES@THERMACUT.CZ

EX-TRAFIRE®125HD

ORDERING INFORMATION

AANUAL PLASMA CUTTING SYSTEMS (STANDARD FOURPED)		Part No.
itandard (STD) - equipped = CNC interface		
X-TRAFIRE®125HD/CE/3×400 V / Torch FHT-EX®125TTH /Starter Kit	8 m / 26.2 ″	EX-6-010-001
EX-TRAFIRE®125HD/CE/3×400 V / Torch FHT-EX®125TTH /Starter Kit	15 m / 49.2 "	EX-6-010-002
MECHANIZED PLASMA CUTTING SYSTEMS (FULLY EQUIPPED) Fully-equipped = CNC interface & Serial interfaceport (RS/CAN bus)		
RAFIRE*125HD/CE/3×400 V / Torch FHT-EX*125TTH /Starter Kit 15 m / 49.2 RAFIRE*125HD/CE/3×400 V / Torch FHT-EX*125TTH /Starter Kit 15 m / 49.2 CHANIZED PLASMA CUTTING SYSTEMS (FULLY EQUIPPED) -equipped = C/NC interface & Serial interfaceport (RS/CAN bus) RAFIRE*125HD/CE/3×400 V / Torch FHT-EX*125TTM /Starter Kit 8 m / 26.2 RAFIRE*125HD/CE/3×400 V / Torch FHT-EX*125TTM /Starter Kit 15 m / 49. RAFIRE*125HD/CE/3×400 V / Torch FHT-EX*125TTM /Starter Kit 8 m / 26.2 RAFIRE*125HD/CE/3×400 V / Torch FHT-EX*125TTM /Starter Kit 15 m / 49. RAFIRE*125HD/CE/3×400 V / Torch FHT-EX*125TTM /M Starter Kit 8 m / 26.2 CHANIZED PLASMA CUTTING SYSTEMS (STANDARD EQUIPPED) dard (STD) - equipped = C/NC interface RAFIRE*125HD/CE/3×400 V / Torch FHT-EX*125TTM /Starter Kit 8 m / 26.2 RAFIRE*125HD/CE/3×400 V / Torch FHT-EX*125TTM /Starter Kit 8 m / 26.2 RAFIRE*125HD/CE/3×400 V / Torch FHT-EX*125TTM /Starter Kit 15 m / 49. RAFIRE*125HD/CE/3×400 V / Torch FHT-EX*125TTM /M Starter Kit 8 m / 26.2 RAFIRE*125HD/CE/3×400 V / Torch FHT-EX*125TTM /M Starter Kit 15 m / 49. RAFIRE*125HD/CE/3×400 V (+ Marking) / Torch FHT-EX*125TTM /M Starter Kit 15 m / 49. RAFIRE*125HD/CE/3×400 V (+ Marking) / Torch FHT-EX*125TTM /M Starter Kit 15 m / 49. RAFIRE*125HD/CE/3×400 V (+ Marking) / Torch FHT-EX*125TTM /M Starter Kit 15 m / 49. RAFIRE*125HD/CE/3×400 V (+ Marking) / Torch FHT-EX*125TTM /M Starter Kit 15 m / 49. RAFIRE*125HD/CE/3×400 V (+ Ighter version) power supply unit /SUPER FULLY EQUIPPED (+ Marking Upgrade Kit) RAFIRE*125HD/CE/3×400 V (Fighter version) power supply unit /SUPER FULLY EQUIPPED (+ Marking Upgrade Kit) RAFIRE*125HD/CE/3×400 V (Fighter version) power supply unit /SUPER STD EQUIPPED (+ Marking Upgrade Kit) ALLABLE STARTER KITS Nation about available starter kits on the end of Torch Consumables section CESSORIES		EX-6-011-001
EX-TRAFIRE®125HD/CE/3×400 V / Torch FHT-EX®125TTM /Starter Kit	15 m / 49.2 "	EX-6-011-002
EX-TRAFIRE®125HD/CE/3×400V (+ Marking) / Torch FHT-EX®125TTM /M Starter Kit	8 m / 26.2 ″	EX-6-015-001
EX-TRAFIRE®125HD/CE/3×400V (+ Marking) / Torch FHT-EX®125TTM /M Starter Kit	15 m / 49.2 "	EX-6-015-002
MECHANIZED PLASMA CUTTING SYSTEMS (STANDARD EQUIPPED) Standard (STD) - equipped = CNC interface		
EX-TRAFIRE®125HD/CE/3×400 V / Torch FHT-EX®125TTM /Starter Kit	8 m / 26.2 ″	EX-6-013-005
EX-TRAFIRE®125HD/CE/3×400 V / Torch FHT-EX®125TTM /Starter Kit	15 m / 49.2 "	EX-6-013-006
EX-TRAFIRE®125HD/CE/3×400 V (+ Marking) / Torch FHT-EX®125TTM /M Starter Kit	8 m / 26.2 ″	EX-6-017-001
EX-TRAFIRE®125HD/CE/3×400 V (+ Marking) / Torch FHT-EX®125TTM /M Starter Kit	15 m / 49.2 "	EX-6-017-002
PLASMA CUTTING UNITS (FULLY + SUPER FULLY EQUIPPED) Fully-equipped = CNC interface & Serial interfaceport (RS/CAN bus (+ Marking Upgrade Kit)		
EX-TRAFIRE® 125HD/CE/3×400 V (Fighter version) power supply unit		EX-6-001-002
EX-TRAFIRE® 125HD/CE/3×400 V (Fighter version) power supply unit /SUPER FULLY EQUIPPED (+ Mar	king Upgrade Kit)	EX-6-004-001
PLASMA CUTTING UNITS (STANDARD + SUPER STD EQUIPPED) Standard (STD) - equipped = CNC interface (+ Marking Upgrade Kit)		
EX-TRAFIRE® 125HD/CE/3×400 V (Fighter version) power supply unit		EX-6-003-001
VAILABLE STARTER KITS		
formation about available starter kits on the end of Torch Consumables section		
CCESSODIES		
CCESSORIES		
formation about available accesories on the last pages of this section	y for details.	
formation about available accesories on the last pages of this section	y for details. ACUT® dealer.	

FHT-EX[®]125TT



125HD 4

The high-performant FHT-EX®125TT H/M hand and machine torches are ideal for meeting tough demands in continuous operation. These torches are optimally designed for use with EX-TRAFIRE®125HD power supplies and are suitable for cutting, gouging, grid-cutting and marking. They can cut plate thickness of up to 60 mm and more precisely and quickly.

Thanks to the THERMACUT® Torch Connection System (TCS), changing the torch is a quick and easy process. The powerful torches are the result of decades of experience in the field of plasma cutting. They feature an extremely robust and durable design in which all consumables can be replaced quickly and easily.

BENEFITS

- High-performant torches for mechanised applications and handheld use
- Ergonomic handheld torches for safe and reliable holding and guiding in all positions
- Compact and flexible for handheld applications, even in the case of tight radii or gouging of fillet welds
- 100 % duty cycle at 125 A, ideal for continuous use
- Optimal for plate thicknesses of up to 60 mm, thanks to high power reserves
- Consumables with an extended lifetime
- Quick and tool-free replacement of consumables
- Piercing 25 mm
- Perfectly designed for use with EX-TRAFIRE®125HD power supplies

Last update of this page: 10/01/2025. See Revision history for details. For product availability, please check with your local THERMACUT® dealer.

FHT-EX[®]125TTH

HAND TORCH ASSEMBLY



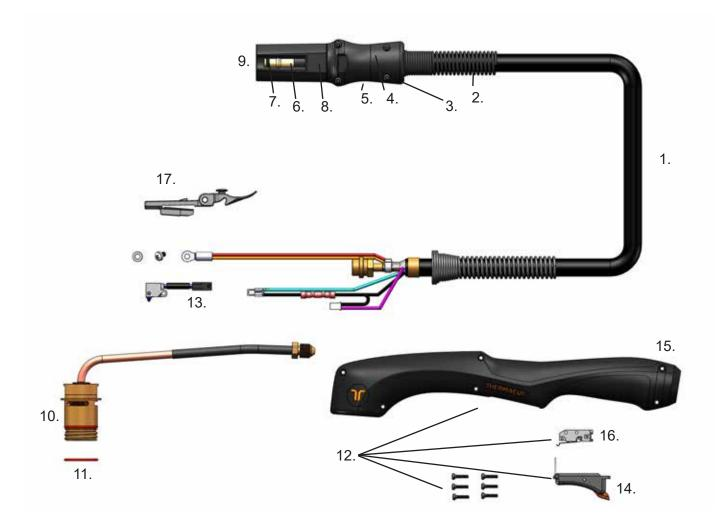
ltem	Part No.	Description	Pcs
NS	EX-6-133-001	DEMO FHT-EX®125TTH Hand Torch Assembly/TCS13	1
1.	EX-6-139-001	FHT-EX®125TTH Hand Torch Assembly-w/o consumables w/5m (16.5')Lead/TCS13	1
1.	EX-6-139-002	FHT-EX®125TTH Hand Torch Assembly-w/o consumables w/8m (26.2') Lead/TCS13	1
1.	EX-6-139-003	FHT-EX®125TTH Hand Torch Assembly-w/o consumables w/15m (49.2') Lead/TCS13	1
1.	EX-6-139-004	FHT-EX®125TTH Hand Torch Assembly-w/o consumables w/23m (75.5') Lead/TCS13	1
a 2.	EX-0-321-003	Latch with Key Assembly	1

LATCH WITH KEY IS NOT CONTENT OF TORCHES ABOVE. IF YOU NEED IT, YOU HAVE TO ORDER SEPARATELY.

Last update of this page: 10/01/2025. See Revision history for details. For product availability, please check with your local THERMACUT* dealer.

FHT-EX[®]125TTH

HAND TORCH COMPONENTS

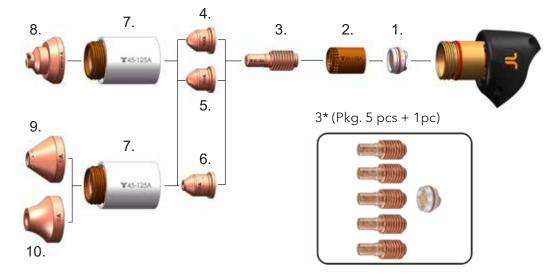


ltem	Part No.	Description	Pcs	Item	Part No.	Description	Pcs
1.	EX-6-374-001	FHT-EX®125TTH Hand Torch Lead Replacement 5m (16.5')/TCS13	1	8.	EX-0-325-005	Male Crimp Pin for TCS Plug	1
1.	EX-6-374-002	FHT-EX®125TTH Hand Torch Lead Replacement 8m (26.2')/TCS13	1	9.	EX-0-323-001	TCS13 Plug Body	1
1.	EX-6-374-003	FHT-EX®125TTH Hand Torch Lead Replacement 15m (49.2')/TCS13	1	10.	EX-6-302-001	Hand Torch Body	1
1.	EX-6-374-004	FHT-EX®125TTH Hand Torch Lead Replacement 23m (75')/TCS13	1	11.	EX-6-431-001	O-Ring (fitted on the torch body) - 2 pcs	1
2.	EX-5-318-001	TCS Plug Spring Strain Relief	1	12.	EX-6-314-001	Hand Torch Handle Replacement Kit	1
3.	EX-0-325-015	TCS Clam Shell Screw Kit (incl. 4 screws)	1	13.	EX-5-305-001	Cap-sensor Replacement Kit with Screws/ Hand Torch	1
4.	EX-0-325-002	TCS Clam Shell Upper	1	14.	EX-5-313-031	Safety Trigger	1
5.	EX-0-325-001	TCS Clam Shell Lower	1	15.	EX-6-308-001	Hand Torch Handle with Screws (6pcs)	1
6.	EX-0-325-010	Retaining Ring (Outer circlip ring)	1	16.	EX-5-313-030	Safety Trigger Micro-Switch	1
7.	EX-0-325-009	O-Ring (fitted in the TCS plug)	1	a 17.	EX-0-321-003	Latch w/Key Assembly	1

a LATCH WITH KEY IS NOT CONTENT OF TORCHES ABOVE. IF YOU NEED IT, YOU HAVE TO ORDER SEPARATELY.

Last update of this page: 10/01/2025. See Revision history for details. For product availability, please check with your local THERMACUT® dealer.

CONSUMABLES

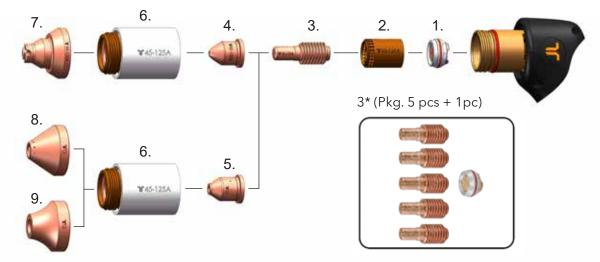


HAND TORCH CONSUMABLES - 45-65 A

ltem	Part No.	Description	Pcs	ltem	Part No.	Description	Pcs
1.	EX-6-446-001	Swirl Ring Holder	1	6.	EX-6-440-020	Gouging Nozzle	5
2.	EX-6-404-021	Swirl Ring 45-125A	1	7.	EX-6-415-021	Retaining Cap 45-125A	1
3.	EX-6-401-021	Electrode 45-125A (5pcs package) *	1×5	8.	EX-6-419-022	Shield 45-65A, Hand	1
4.	EX-6-409-024	Nozzle 45A	5	9.	EX-6-440-023	Gouging Shield, Standard	1
5.	EX-6-409-023	Nozzle 65A	5	10.	EX-6-440-024	Gouging Shield, High Removal	1

THIS PART IS AVAILABLE IN 5 PCS + 1PC OF SWIRL RING HOLDER SET ONLY

HAND TORCH CONSUMABLES - 85-125 A



ltem	Part No.	Description	Pcs	ltem	Part No.	Description	Pcs
1.	EX-6-446-001	Swirl Ring Holder	1	6	EX-6-415-021	Retaining Cap 45-125A	1
2.	EX-6-404-021	Swirl Ring 45-125A	1	7.	EX-6-419-021	Shield 85-125A, Hand	1
3.	EX-6-401-021	Electrode 45-125A (5pcs package *	1×5	8.	EX-6-440-023	Gouging Shield, Standard	1
4.	EX-6-409-021	Nozzle 85-125A	5	9.	EX-6-440-024	Gouging Shield, High Removal	1
5.	EX-6-440-020	Gouging Nozzle	5				

THIS PART IS AVAILABLE IN 5 PCS + 1PC OF SWIRL RING HOLDER SET ONLY

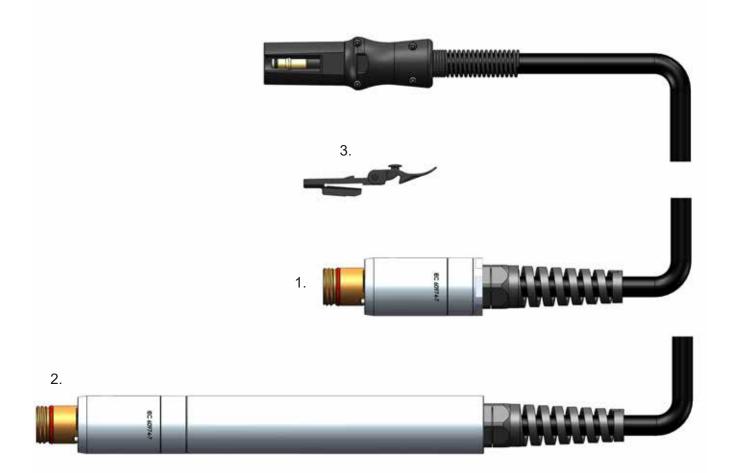
Last update of this page: 10/01/2025. See Revision history for details. For product availability, please check with your local THERMACUT* dealer.

THERMACUT®, THE CUTTING COMPANY®, FHT-EX®, EX-TRAFIRE®, EX-TRACK®, EX-TRABEAM® AND EX-TRAFLAME® ARE REGISTERED TRADEMARKS OF THERMACUT, K.S. AND MAY BE REGISTERED IN CZECH REPUBLIC AND/OR OTHER COUNTRIES. ALL OTHER TRADEMARKS ARE PROPERTIES OF THEIR RESPECTIVE OWNERS.

HEADQUARTES AND PRODUCTION EMAIL: INFO@THERMACUT.CZ

FHT-EX[®]125TTM

MACHINE TORCH ASSEMBLY



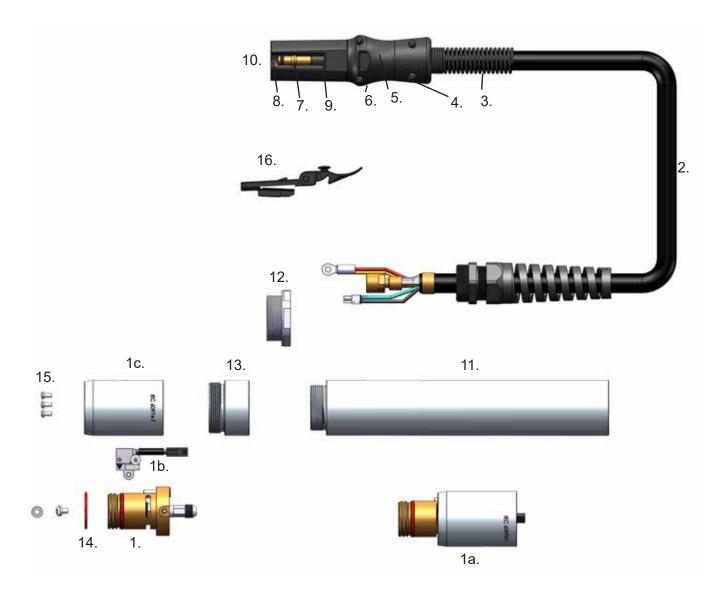
ltem	Part No.	Description	Pcs
NS	EX-6-233-001	DEMO FHT-EX®125TTM Machine Torch Assembly/TCS13	1
NS	EX-6-234-001	DEMO FHT-EX®125TTSM Short Machine Torch Assembly/TCS13	1
1.	EX-6-272-001	FHT-EX®125TTSM Short Machine Torch Assembly-w/o consumables w/5m (16.5') Lead/TCS13	1
1.	EX-6-272-002	FHT-EX®125TTSM Short Machine Torch Assembly-w/o consumables w/8m (26.2') Lead/TCS13	1
1.	EX-6-272-003	FHT-EX®125TTSM Short Machine Torch Assembly-w/o consumables w/15m (49.2') Lead/TCS13	1
1.	EX-6-272-004	FHT-EX®125TTSM Short Machine Torch Assembly-w/o consumables w/23m (75.5') Lead/TCS13	1
2.	EX-6-270-001	FHT-EX®125TTM Machine Torch Assy w/o consumables w/5m (16.5')Lead/TCS13	1
2.	EX-6-270-002	FHT-EX®125TTM Machine Torch Assy w/o consumables w/8m (26.2') Lead/TCS13	1
2.	EX-6-270-003	FHT-EX®125TTM Machine Torch Assy w/o consumables w/15m (49.2') Lead/TCS13	1
2.	EX-6-270-004	FHT-EX®125TTM Machine Torch Assy w/o consumables w/23m (75.5') Lead/TCS13	1
<mark>a</mark> 3.	EX-0-321-003	Latch with Key Assembly	1

LATCH WITH KEY IS NOT CONTENT OF TORCHES ABOVE. IF YOU NEED IT, YOU HAVE TO ORDER SEPARATELY.

Last update of this page: 10/01/2025. See Revision history for details. For product availability, please check with your local THERMACUT® dealer.

FHT-EX[®]125TTM

MACHINE TORCH COMPONENTS



ltem	Part No.	Description	Pcs	ltem	Part No.	Description	Pcs
1.	EX-6-303-001	FHT-EX125TTM/TTSM Machine Torch Body Replacement Kit	1	6.	EX-0-325-001	TCS Clam Shell Lower	1
1a.	EX-6-303-002	FHT-EX®125TTM/TTSM Machine Torch Body Assembly	1	7.	EX-0-325-010	Retaining Ring (Outer circlip ring)	1
1b.	EX-5-304-030	Cap Sensor Replacement Kit with Screws/Machine Torch	1	8.	EX-0-325-009	O-Ring (fitted in the TCS plug)	1
1c.	EX-6-306-001	Torch Mounting Sleeve (incl. 3 screws)	1	9.	EX-0-325-005	Male Crimp Pin for TCS Plug	1
2.	EX-6-375-001	FHT-EX®125TT Machine Torch Lead Repl. 5m (16.5')/TCS13	1	10.	EX-0-323-001	TCS13 Plug Body	1
2.	EX-6-375-002	FHT-EX®125TT Machine Torch Lead Repl. 8m (26.2')/TCS13	1	11.	EX-6-306-002	Mounting Tube (dia 44.5mm, length 241mm)	1
2.	EX-6-375-003	FHT-EX®125TT Machine Torch Lead Repl. 15m (49.2')/TCS13	1	12.	EX-6-306-004	Strain Relief Thread Adaptor	1
2.	EX-6-375-004	FHT-EX®125TT Machine Torch Lead Repl. 23m (75')/TCS13	1	13.	EX-6-306-003	Reduction Nut	1
3.	EX-5-318-001	TCS Plug Spring Strain Relief		14.	EX-6-431-001	O-Ring (fitted on the torch body)	1
4.	EX-0-325-015	TCS Clam Shell Screw Kit (incl. 4 screws)	1	15.	EX-5-372-005	Torch Mounting Screws Kit (incl. 3 screws)	1
5.	EX-0-325-002	TCS Clam Shell Upper	1	<mark>a</mark> 16.	EX-0-321-003	Latch w/Key Assembly	1

a LATCH WITH KEY IS NOT CONTENT OF TORCHES ABOVE. IF YOU NEED IT, YOU HAVE TO ORDER SEPARATELY.

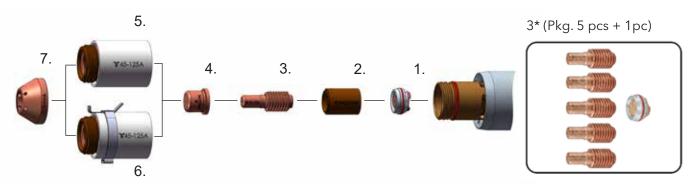
Last update of this page: 10/01/2025. See Revision history for details. For product availability, please check with your local THERMACUT® dealer.

THERMACUT®, THE CUTTING COMPANY®, FHT-EX®, EX-TRAFIRE®, EX-TRACK®, EX-TRABEAM® AND EX-TRAFLAME® ARE REGISTERED TRADEMARKS OF THERMACUT, K.S. AND MAY BE REGISTERED IN CZECH REPUBLIC AND/OR OTHER COUNTRIES. ALL OTHER TRADEMARKS ARE PROPERTIES OF THEIR RESPECTIVE OWNERS.

HEADQUARTES AND PRODUCTION EMAIL: INFO@THERMACUT.CZ

CONSUMABLES

MACHINE TORCH CONSUMABLES - MARKING

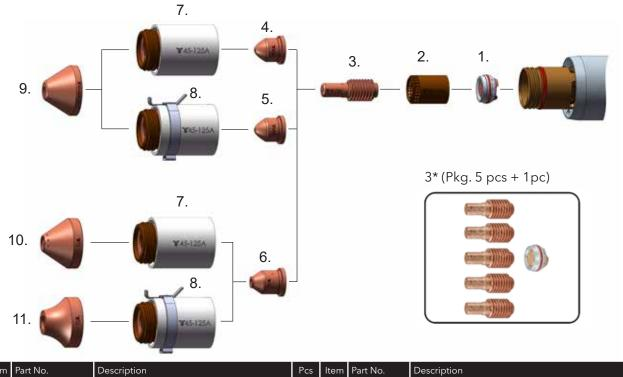


ltem	Part No.	Description	Pcs	ltem	Part No.	Description	Pcs
1.	EX-6-446-001	Swirl Ring Holder	1	5.	EX-6-415-021	Retaining Cap 45-125 A	1
2.	EX-6-404-021	Swirl Ring 45-125 A	1	6.	EX-6-415-022	Retaining Cap 45-125 A, IHS Tab	1
3.	EX-6-401-021	Electrode 45-125 A (5 pcs package) *	1×5	7.	EX-6-445-002	Shield, Marking	1
4.	EX-6-445-001	Nozzle, Marking	5				

4. EX-6-445-001 Nozzle, Marking

THIS PART IS AVAILABLE IN 5 PCS + 1PC OF SWIRL RING HOLDER SET ONLY

MACHINE TORCH CONSUMABLES - 45-65 A



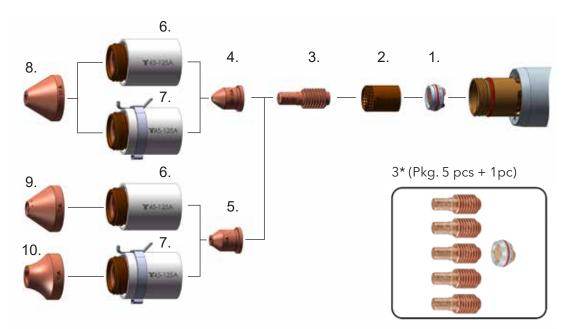
ltem	Part No.	Description	Pcs	ltem	Part No.	Description	Pcs
1.	EX-6-446-001	Swirl Ring Holder	1	7.	EX-6-415-021	Retaining Cap 45-125A	1
2.	EX-6-404-021	Swirl Ring 45-125A	1	8.	EX-6-415-022	Retaining Cap 45-125A, IHS Tab	1
3.	EX-6-401-021	Electrode 45-125A (5pcs package) *	1×5	9.	EX-6-421-022	Shield 45-65A, Machine	1
4.	EX-6-409-024	Nozzle 45A	5	10.	EX-6-440-023	Gouging Shield, Standard	1
5.	EX-6-409-023	Nozzle 65A	5	11.	EX-6-440-024	Gouging Shield, High Removal	1
6.	EX-6-440-020	Gouging Nozzle	5				

THIS PART IS AVAILABLE IN 5 PCS + 1PC OF SWIRL RING HOLDER SET ONLY

Last update of this page: 10/01/2025. See Revision history for details. For product availability, please check with your local THERMACUT® dealer.

CONSUMABLES

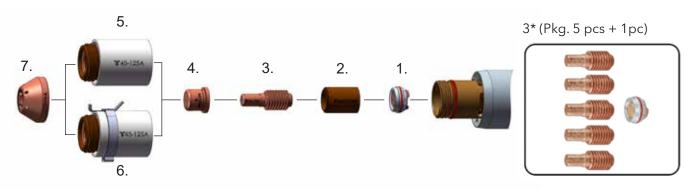
MACHINE TORCH CONSUMABLES - 85-125 A



ltem	Part No.	Description	Pcs	ltem	Part No.	Description	Pcs
1.	EX-6-446-001	Swirl Ring Holder	1	6.	EX-6-415-021	Retaining Cap 45-125 A	1
2.	EX-6-404-021	Swirl Ring 45-125 A	1	7.	EX-6-415-022	Retaining Cap 45-125 A, IHS Tab	1
3.	EX-6-401-021	Electrode 45-125 A (5 pcs package)	1×5	8.	EX-6-421-021	Shield 85-125 A, Machine	1
4.	EX-6-409-021	Nozzle 85-125 A	5	9.	EX-6-440-023	Gouging Shield, Standard	1
5.	EX-6-440-020	Gouging Nozzle	5	10.	EX-6-440-024	Gouging Shield, High Removal	1

^{*} THIS PART IS AVAILABLE IN 5 PCS + 1PC OF SWIRL RING HOLDER SET ONLY

MACHINE TORCH CONSUMABLES - SMOOTHLINE



Item	Part No.	Description	Pcs	ltem	Part No.	Description	Pcs
1.	EX-6-446-001	Swirl Ring Holder	1	5.	EX-6-415-021	Retaining Cap 45-125 A	1
2.	EX-6-440-021	Swirl Ring SmoothLine	1	6.	EX-6-415-022	Retaining Cap 45-125 A, IHS Tab	1
3.	EX-6-401-021	Electrode 45-125 A (5 pcs package) *	1×5	7.	EX-6-414-022	SmoothLine Shield	1
4.	EX-6-414-021	SmoothLine Nozzle	5				

* THIS PART IS AVAILABLE IN 5 PCS + 1PC OF SWIRL RING HOLDER SET ONLY

Last update of this page: 10/01/2025. See Revision history for details. For product availability, please check with your local THERMACUT* dealer.

CONSUMABLES

AVAILABLE STARTER KIT



Description

CONTAIN OF THE PACKAGE

Std. package QTY


1

- 4 pcs of electrodes
- 4 pcs of nozzles
- 4 pcs of Hand/Machine shields
- 1 pc of swirl ring
- 1 pc of torch body O-ring

Part No. EX-6-432-001 EX-6-433-001

Starter Kit 125 A for Hand Torch FHT-EX®125TTH Starter Kit 125 A for Machine Torch FHT-EX®125TTM

AVAILABLE TORCH CONSUMABLE KITS FOR ASSEBMLING





Last update of this page: 10/01/2025. See Revision history for details. For product availability, please check with your local THERMACUT® dealer.

ACCESSORIES



Last update of this page: 10/01/2025. See Revision history for details.

SALES DEPARTMENT EMAIL: SALES@THERMACUT.CZ

ACCESSORIES

ltem	Part No.	Ref. No.	Description	Pcs
1.	T-12452	EX-0-804-001	Filter-EX Compressed Air Filter	1
2.	T-12453	EX-0-804-002	Filter-EX Air Filter Cartridge	8
3.	EX-0-802-001	EX-0-802-001	Quick Connect Plug with male thread G 1/4" *	1
4.	EX-0-802-002	EX-0-802-002	Quick Connect Coupling with male thread G 1/4" *	1
5.	T-0994	EX-0-805-001	Silicone Lubricant 0.8 oz	1
	EX-6-801-002	EX-6-801-002	Circle Cutting Guide Kit for FHT-EX®125TTH	1
7.	EX-6-801-003	EX-6-801-003	Bevel Cutting Guide Kit for FHT-EX®125TTH	1
8.	N-21811	EX-0-806-001	THERMACUT® Cutting Gloves	1
9.	EX-0-803-001	EX-0-803-001	CNC Interface 14-pin Plug Kit	1
<mark>od</mark> 10.	EX-0-803-003	EX-0-803-003	CNC Interface connection lead 3 m	1
	EX-0-803-004	EX-0-803-004	CNC Interface connection lead 6 m	1
HD 00 11.	EX-0-803-006	EX-0-803-006	CAN bus connection cable 10 m	1
HD	EX-0-803-007	EX-0-803-007	CAN bus connection cable 5 m	1
HD 12.	EX-0-803-008	EX-0-803-008	RS422 bus connection cable 10 m	1
HD	EX-0-803-009	EX-0-803-009	RS422 bus connection cable 5 m	1
HD 13.	EX-0-803-010	EX-0-803-010	Universal connection cable 10 m	1
HD	EX-0-803-011	EX-0-803-011	Universal connection cable 5 m	1
14.	EX-0-803-005	EX-0-803-005	Plasma Arc START/STOP Remote controller for power supplies equipped with CNCinterface	1
15.	EX-5-543-037	EX-5-543-037	Work lead with clamp 300 A/4 m/16 mm²/EU-plug 35-70 mm²	1
OD	EX-5-543-003	EX-5-543-003	Work lead with clamp 300 A/16 m/16 mm²/EU-plug 35-70 mm²	1
OD	EX-5-543-002	EX-5-543-002	Work lead with clamp 300 A/23 m/16 mm²/EU-plug 35-70 mm²	1
OD	EX-5-543-001	EX-5-543-001	Work lead with clamp 300 A/8 m/16 mm²/EU-plug 35-70 mm²	1
17.	EX-6-810-001	EX-6-810-001	Hand gouging heat shield	1

For HD power supplies equipped with serial communication only $\ensuremath{\mathsf{Only}}\xspace$ Only $\ensuremath{\mathsf{OND}}\xspace$ HD

0D *

Items for use with Filter EX



















Iraining and education

<u>Au</u>tomotive and transportation

Energy

Steel mils and steel service centers

Shipyards and Offshore

Heavy fabrication

EX-TRAFIRE[®]SD PORTABLE AND POWERFUL PLASMA CUTTING SYSTEM



THERMACUT®, THE CUTTING COMPANY®, FHT-EX®, EX-TRAFIRE®, EX-TRACK®, EX-TRABEAM® AND EX-TRAFLAME® ARE REGISTERED TRADEMARKS OF THERMACUT, K.S. AND MAY BE REGISTERED IN CZECH REPUBLIC AND/OR OTHER COUNTRIES. ALL OTHER TRADEMARKS ARE PROPERTIES OF THEIR RESPECTIVE OWNERS.

HEADQUARTES AND PRODUCTION EMAIL: INFO@THERMACUT.CZ

SALES DEPARTMENT EMAIL: SALES@THERMACUT.CZ

EX-TRAFIRE® SD LINE OVERVIEW

Fetures / System	EX-TRAFIRE*30H	EX-TRAFII	RE*45SD			
Cutting current [12]	10-30 A	20-45 A (20-25 A)	20-45 A			
Input voltage [I2]	CE 220-240 VAC ± 15 %	1×230 VAC ± 15 % (1×120 VAC)	3×400 VAC ± 15 %			
Duty cycle	35 % @ 30 A-92 V 60 % @ 25 A-90 V 100 % @ 21 A-88,4 V	50 % @ 45 A,100 % @ 32 A (230 VAC) 40 % @ 25 A,100 % @ 16 A (120 VAC)	80 % @ 45 A, 100 % @ 40 A			
l1max	22 A	33 A (36.7 A)	16,2 A			
l1eff	13 A	23.3 A (23.2 A)	14,4 A			
Weight [kg]	10,5	12				
Dimensions (L × H × W) [mm]	480 × 290 × 165	470 × 22				
Industry (IOT) 4.0		Not applicable				
Handheld / Mechanised Application	Yes / No	Yes / Yes				
Application modes	standard cutting, grid cutting standard cutting, grid cutting					
Torch	FHT-EX®30H FHT-EX®45TT					
Max. gas flow rate for cutting	48 l/min @ 4.5 bar dynamic	bar dynamic 90 l/min @ 4.8 bar dynamic				
Recommended Cut (MS / SS / AL) [mm] *	8/4/6	10 / 10 / 10	10/10/10			
Maximum (MS / SS / AL) [mm] *	10 / 8 / 10	25 / 20 / 20	25 / 20 / 20			
Piercing capacity (MS / SS / AL) [mm] *	8/4/6	10/10/10	10/10/10			
Gas type	Compressed air/nitrogen					
	Recommended Air quality: ISO 8	3573-1 Class 1.2.2.				
Gas quality						
Air specification	Air max. oil: 0.1 mg/m³, class 2 ref.: ISO 8573,					
	Air max. dew point: +3° C, class	4 ref. to ISO 8573				
	Purity min. 99.3 %					
	Clean, moisture-free, without oil					
(*)	Recommendation based on cutti	ing starting from the edge (up to)				
Cutting system content: Power supply including TCS Latch wi Work lead with clamp (4 m) Hand or Machine Torch including firs Starter kit (of consumables)		t power cable (without plug)				

Operator manual

Separate power supply content

Power supply including TCS Latch with Key assembly and Input power cable (without plug) Work lead with clamp (4 m) Operator manual

EX-TRAFIRE*55SD	EX-TRAFIRE*75SD	EX-TRAFIRE®100SD
30-55 A	30-75 A	30-100 A
CE 3×400 VAC ± 15 %	CE 3 × 400 VAC ± 15 %	3 × 400 VAC ± 15 %
50 % @55 A-170 V 60 % @50 A-170 V 100 % @41 A-170 V	100%@75A-170 V	50 % @100 A-170 V 60 % @91 A-170 V 10 0% @80 A-170 V
14.9 A	28.1 A	39.3 A
10.5 A	28.1 A	27.8 A
11.8	24	24
470 × 229 × 177	560 × 400 × 265	560 × 400 × 265
Yes / Yes	Yes / Yes	Yes / Yes
standard cutting, grid cutting	standard cutting, grid cutting, gouging	standard cutting, grid cutting, gougir
	FHT-EX*105RTX	
100 A approx. 135 l/min, 75 A approx.	. 110 l/min, 55 A approx. 98 l/min, 45 A approx. 87 l/m	nin @ 5.2 bar (Cutting mode)
16/12/12	20 / 16 / 16	20 / 20 / 20
30 / 25 / 25	35 / 25 / 25	50 / 32 / 32
16 / 12 / 12	20 / 20 / 20	20 / 20 / 20

SD_3



EX-TRAFIRE[®] 30H

PORTABLE AND POWERFUL PLASMA CUTTING SYSTEM





THERMACUT®, THE CUTTING COMPANY®, FHT-EX®, EX-TRAFIRE®, EX-TRACK®, EX-TRABEAM® AND EX-TRAFLAME® ARE REGISTERED TRADEMARKS OF THERMACUT, K.S. AND MAY BE REGISTERED IN CZECH REPUBLIC AND/OR OTHER COUNTRIES. ALL OTHER TRADEMARKS ARE PROPERTIES OF THEIR RESPECTIVE OWNERS. HEADQUARTES AND PRODUCTION EMAIL: INFO@THERMACUT.CZ

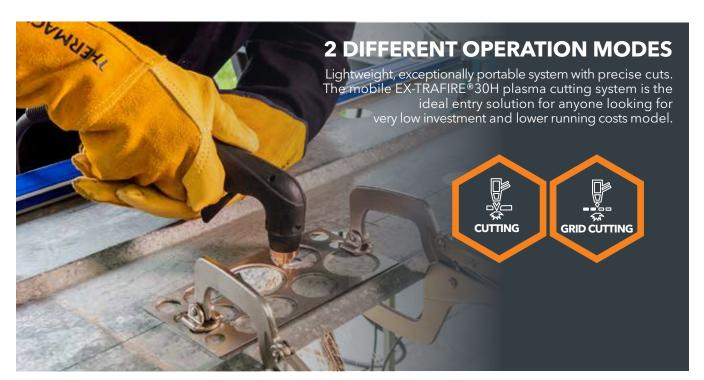
N SALES DEPARTMENT EMAIL: SALES@THERMACUT.CZ

EX-TRAFIRE[®]30H

SPECIFICATIONS

Output current [A]	10-30
Modes	cutting / grid cutting
Duty cycle	35 % @ 30 A, 100 % @ 21 A
Rated output voltage [VDC]	92
Severance cutting capacity [mm]	10 (1)
Piercing capacity [mm]	8 (1)
Recommended cutting capacity [mm]	8(1)
Plasma gas	compressed air
Max. Air flow (cutting) [lpm/bar]	48/4.5
CNC interface	No
Input voltage [VAC]	220-240 V ± 15 %
Frequency [Hz]	50/60
Dimensions (L×H×W)[mm]	480 × 290 × 165
Weight [kg]	10.5
Certification depending on region	CE
Maximum input pressure [bar/psi]	10/145
Protection level	IP23S
Insulation class	F
Type of hand torch	FHT-EX®30H

⁽¹⁾Values for low alloy steel, E. G. MS S235JR ⁽²⁾Suitable for generator use



Last update of this page: 10/01/2025. See Revision history for details. For product availability, please check with your local THERMACUT® dealer.

EX-TRAFIRE[®]30H

Length

ORDERING INFORMATION

Description MANUAL PLASMA CUTTING SYSTEMS

EX-TRAFIRE®30H/CE/1×220-240 VAC Hand System/ Torch FHT-EX30H-FC /H Starter Kit

4 m / 13.1 ′ EX-1-010-005

Part No.

AVAILABLE BULK PACKS

Information about available bulk packs on the end of Torch Consumables section

AVAILABLE STARTER KITS

Information about available starter kits on the end of Torch Consumables section

ACCESSORIES

Information about available accesories on the last pages of this section

Last update of this page: 10/01/2025. See Revision history for details.
For product availability, please check with your local THERMACUT® dealer.

FHT-EX[®]30H



The extra-lightweight FHT-EX®30H handheld torch with a flexible cable is suitable for a wide range of applications and ideal for mobile use. This torch is optimally designed for use with EX-TRAFIRE® 30H power supplies. It is permanently connected to the power supply and provides precise cutting results on plate thicknesses of up to 10 mm and more.

This particularly cost-effective entry-level torch is the result of decades of experience in the field of plasma cutting. It features a robust and durable design in which all consumables can be replaced quickly and easily.



30H 4

BENEFITS

- An ergonomically shaped handheld torch that reduces fatigue
- Compact and particularly flexible for handheld applications, even if difficult to reach
- A long lifetime thanks to a 100% duty cycle at 21 A
- Optimal for plate thicknesses of up to 10 mm, thanks to high power reserves
- Consumables with an extended lifetime
- Optimal heat dissipation thanks to a screw-on electrode
- Piercing max. 8 mm
- Specially designed for use with the EX-TRAFIRE®30H power supply



HAND TORCH ASSEMBLY





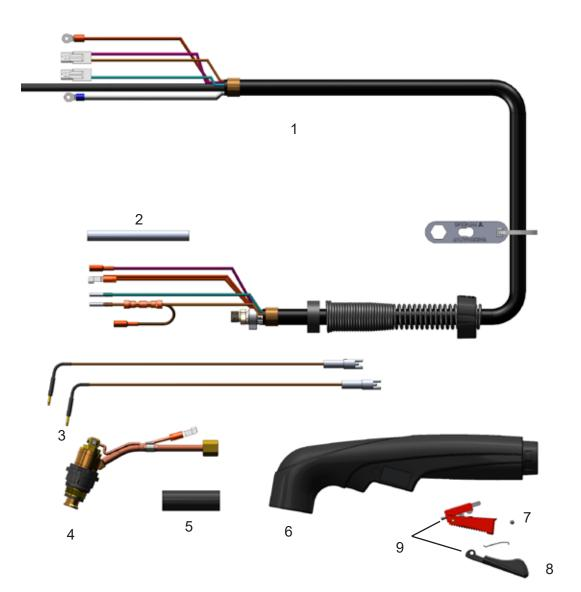
Description

FHT-EX®30H Hand Torch Assembly with 4m Lead/FC

Pcs.

FHT-EX[®]30H

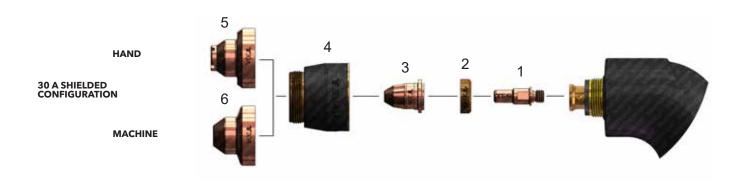
HAND TORCH COMPONENTS



Item	Part No.	Description	Pcs.	ltem	Part No.	Description	Pcs.
1.	EX-1-373-001	Hand Torch Lead Replacement Kit 4m Lead/FC	1	6.	EX-2-314-015	Hand Torch Handle Replacement Kit	1
2.	EX-0-319-021	Insulating Teflon Tube	1	7.	EX-5-309-013	Trigger	1
3.	EX-2-304-020	Hand Torch PIP Pins Replacement Kit (with Wires)	1	8.	EX-5-310-014	Trigger Guard	1
4.	EX-2-302-009	Hand Torch Body FHT-EX®30H	1	9.	EX-5-313-018	Safety Trigger Replacement Kit	1
5.	EX-0-319-011	Shrink Tube	1	NS	EX-2-431-014	O-Ring (fitted on the torch body)	2

CONSUMABLES

HAND TORCH CONSUMABLES



ltem	Part No.	Description	Pcs	ltem	Part No.	Description	Pcs
1.	EX-2-401-001	Electrode	5	a 6.	EX-2-421-006	Machine Shield 30 A	1
2.	EX-2-404-002	Swirl Ring	2	NS	EX-2-434-014	Bulk Pack - Electrode - 25 pcs	1
3.	EX-2-409-003	Nozzle 30 A, 0.8 mm	5	NS	EX-2-435-015	Bulk Pack - Nozzle 30 A, 0.8 mm - 25 pcs	1
4.	EX-2-415-004	Nozzle Retaining Cap (Protection Cap)	1	NS	EX-2-437-017	Bulk Pack - Machine Shield 30 A - 18 pcs	1
5.	EX-2-419-005	Hand Shield 30 A	1				

NS NOT SHOWN IN THE PICTURE

a FOR USE WITH CIRCLE CUTTING GUIDE OR FOR BEVEL CUTTING

Last update of this page: 10/01/2025. See Revision history for details.

THERMACUT®, THE CUTTING COMPANY®, FHT-EX®, EX-TRAFIRE®, EX-TRACK®, EX-TRABEAM® AND EX-TRAFLAME® ARE REGISTERED TRADEMARKS OF THERMACUT, K.S. AND MAY BE REGISTERED IN CZECH REPUBLIC AND/OR OTHER COUNTRIES. ALL OTHER TRADEMARKS ARE PROPERTIES OF THEIR RESPECTIVE OWNERS.

HEADQUARTES AND PRODUCTION EMAIL: INFO@THERMACUT.CZ



CONSUMABLES

AVAILABLE STARTER KIT



Description

CONTA	IN OF	THE P	ACKA	GE

Std. package QTY

- 4 pcs of electrodes
- 4 pcs of electrodes 4 pcs of nozzles 4 pcs of Hand/Machine shields 1 pc of swirl ring 1 pc of torch body O-ring



Starter Kit 30A for Hand Torch FHT-EX®30/40H

Last update of this page: 10/01/2025. See Revision history for details.

THERMACUT®, THE CUTTING COMPANY®, FH EX-TRABEAM® AND EX-TRAFLAME® ARE REG AND MAY BE REGISTERED IN CZECH REPUBL TRADEMARKS ARE PROPERTIES OF THEIR RE FHT-EX®, EX-TRAFIRE®, EX-TRACK®, EGISTERED TRADEMARKS OF THERMACUT, K.S. BLIC AND/OR OTHER COUNTRIES. ALL OTHER RESPECTIVE OWNERS. HEADQUARTES AND PRODUCTION EMAIL: INFO@THERMACUT.CZ

SALES DEPARTMENT

ACCESSORIES




ACCESSORIES

ltem	Part No.	Ref. No.	Description	Pcs
1.	T-12452	EX-0-804-001	Filter-EX Compressed Air Filter	1
2.	T-12453	EX-0-804-002	Filter-EX Air Filter Cartridge	8
3.	EX-0-802-001	EX-0-802-001	Quick Connect Plug with male thread G 1/4" *	1
4.	EX-0-802-002	EX-0-802-002	Quick Connect Coupling with male thread G 1/4" *	1
5.	T-0994	EX-0-805-001	Silicone Lubricant 0.8 oz	1
6.	EX-2-801-001	EX-2-801-001	Circle Cut. Guide Kit for FHT-EX®30/40H	1
8.	N-21811	EX-0-806-001	THERMACUT® Cutting Gloves	1
OD 10.				
HD 11.				
HD				
HD 12.				
HD				
HD 13.				
HD OD				
OD				
OD				
OD				
18.	EX-0-809-001	EX-0-809-001	Transport case w/foam insert for EX-TRAFIRE®30H/45SD/45HD/55SD	1

For HD power supplies equipped with serial communication only Only ON $\ensuremath{\mathsf{DEMAND}}$ HD

OD *

Items for use with Filter EX



PRODUCT OF THERMACUT' THE CUTTING COMPANY



Sale discontinued





THERMACUT®, THE CUTTING COMPANY®, FHT-EX®, EX-TRAFIRE®, EX-TRACK®, EX-TRABEAM® AND EX-TRAFLAME® ARE REGISTERED TRADEMARKS OF THERMACUT, K.S AND MAY BE REGISTERED IN CZECH REPUBLIC AND/OR OTHER COUNTRIES. ALL OTHER TRADEMARKS ARE PROPERTIES OF THEIR RESPECTIVE OWNERS.

40SD_2

THERMACUT®, THE CUTTING COMPANY®, FHT-EX®, EX-TRAFIRE®, EX-TRACK®, EX-TRABEAM® AND EX-TRAFLAME® ARE REGISTERED TRADEMARKS OF THERMACUT, K.S. AND MAY BE REGISTERED IN CZECH REPUBLIC AND/OR OTHER COUNTRIES. ALL OTHER TRADEMARKS ARE PROPERTIES OF THEIR RESPECTIVE OWNERS.

HEADQUARTES AND PRODUCTION SALES DEPARTMENT EMAIL: INFO@THERMACUT.CZ

 SALES DEPARTMENT
 SERVICE AND COMPLAINTS DEPARTMENT

 EMAIL: SALES@THERMACUT.CZ
 EMAIL: COMPLAINT@THERMACUT.CZ

EX-TRAFIRE[®]40SD

ORDERING INFORMATION

Description	
MANUAL PLASMA CUTTING SYSTEMS	
MECHANIZED PLASMA CUTTING SYSTEMS	
EX-TRAFIRE®40SD/CE/1×100-240 V Machine System/ Torch FHT-EX40M 4m/M Starter Kit	
EX-TRAFIRE®40SD/CE/1×100-240 V Machine System/ Torch FHT-EX40M 7,5m/M Starter Kit	
PLASMA POWER SUPPLY UNITS	

EX-TRAFIRE®40SD/CE/1×100-240 V power supply unit (fully-equipped*

AVAILABLE BULK PACKS

Information about available bulk packs on the end of Torch Consumables section

AVAILABLE STARTER KITS

Information about available starter kits on the end of Torch Consumables section

ACCESSORIES

Information about available accesories on the last pages of this section

	Last update of this page: 10/01/20	025. See Revision history for de	tails.	
FRMACUT® THE CUTTING COMPAN	Y® FHT-FX® FX-TRAFIRF® FX-TRACK®	HEADQUARTES AND PRODUCTION	SALES DEPARTMENT S	ERVICE AND COMPLAINTS DEPARTM
TRABEAM® AND EX-TRAFLAME® ARE ND MAY BE REGISTERED IN CZECH RE ADEMARKS ARE PROPERTIES OF THE	Y®, FHT-EX®, EX-TRAFIRE®, EX-TRACK®, E REGISTERED TRADEMARKS OF THERMACUT, EPUBLIC AND/OR OTHER COUNTRIES. ALL OTH I'R RESPECTIVE OWNERS	K.S. EMAIL: INFO@THERMACUT.CZ	EMAIL: SALES@THERMACUT.CZ E	MAIL: COMPLAINT@THERMACUT.CZ

FHT-EX[®]40H/M



The lightweight FHT-EX®40H hand and machine torches with flexible cables are suitable for a wide range of applications and ideal for mobile use. These torches are optimally designed for use with EX-TRAFIRE[®]40SD power sources and are suitable for cutting and grid-cutting. They provide precise cutting results on plate thicknesses of up to 15 mm and more.

Thanks to the THERMACUT[®] Torch Connection System (TCS), changing the torch is a quick and easy process. The powerful torches are the result of decades of experience in the field of plasma cutting. They feature an extremely robust and durable design in which all consumables can be replaced quickly and easily.



40SD 4

BENEFITS

- An ergonomically shaped handheld torch that reduces fatigue •
- Compact and particularly flexible for handheld applications, even if difficult to reach •
- Long lifetime thanks to a 100 % duty cycle at 25 A
- Optimal for plate thicknesses of up to 15 mm, thanks to high power reserves
- Consumables with an extended lifetime
- Quick and tool-free replacement of consumables
- Piercing max. 10 mm
- Specially designed for use with the EX-TRAFIRE[®]40SD power supply



HAND TORCH ASSEMBLY



ltem	Part No.	Description	Pcs
1.	EX-2-130-001	FHT-EX®40H Hand Torch Assembly w/o consumables/4m Lead/TCS13	1
	EX-2-101-003	FHT-EX®40H Hand Torch Assembly w/o consumables/5m Lead/TCS13	1
	EX-2-131-005	FHT-EX®40H Hand Torch Assembly w/o consumables/7.5m Lead/TCS13	1
	EX-2-106-007	FHT-EX®40H Hand Torch Assembly w/o consumables/15m Lead/TCS13	1
a 2.	EX-0-321-003	Latch with Key Assembly	1

a LATCH WITH KEY IS NOT CONTENT OF TORCHES ABOVE. IF YOU NEED IT, YOU HAVE TO ORDER SEPARATELY.

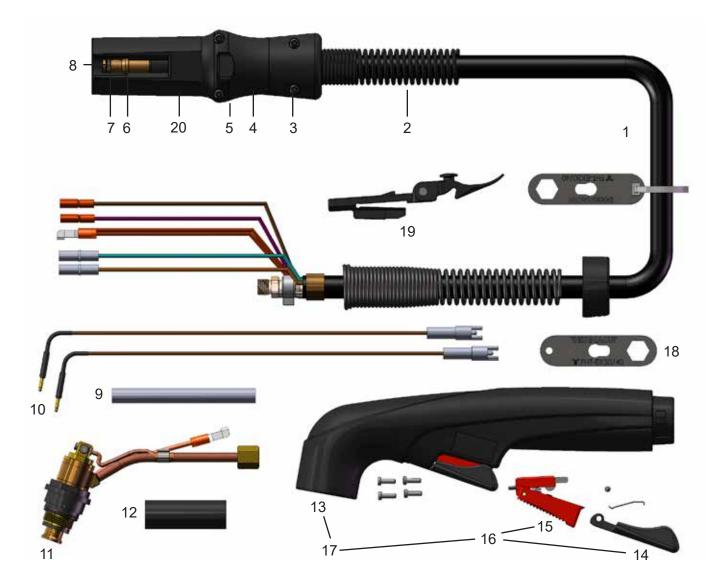
Last update of this page: 10/01/2025. See Revision history for details.

THERMACUT®, THE CUTTING COMPANY®, FHT-EX®, EX-TRAFIRE®, EX-TRACK®, EX-TRABEAM® AND EX-TRAFLAME® ARE REGISTERED TRADEMARKS OF THERMACUT, K.S. AND MAY BE REGISTERED IN CZECH REPUBLIC AND/OR OTHER COUNTRIES. ALL OTHER TRADEMARKS ARE PROPERTIES OF THEIR RESPECTIVE OWNERS.

HEADQUARTES AND PRODUCTION EMAIL: INFO@THERMACUT.CZ

FHT-EX[®]40H

HAND TORCH COMPONENTS



ltem	Part No.	Description	Pcs	ltem	Part No.	Description	Pcs
OD 1.	EX-2-328-001	Hand Torch Lead Replacement Kit 4m Lead/TCS13	1	10.	EX-2-304-020	Hand Torch PIP Pins Replacement Kit (with Wires)	1
OD	EX-2-331-002	Hand Torch Lead Replacement Kit 5m Lead/TCS13	1	11.	EX-2-302-009	Hand Torch Body FHT-EX®40H	1
OD	EX-2-329-003	Hand Torch Lead Replacement Kit 7.5m Lead/TCS13	1	12.	EX-0-319-011	Shrink Tube	1
OD	EX-2-336-004	Hand Torch Lead Replacement Kit 15m Lead/TCS13	1	13.	EX-2-308-012	Hand Torch Handle Kit	1
2.	EX-5-318-001	TCS Plug Spring Strain Relief	1	14.	EX-5-310-014	Trigger Guard	1
3.	EX-0-325-015	TCS Clam Shell Screw	1	15.	EX-5-309-013	Trigger	1
4.	EX-0-325-002	TCS Clam Shell Upper	1	16.	EX-5-313-018	Safety Trigger Replacement Kit	1
5.	EX-0-325-001	TCS Clam Shell Lower	1	17.	EX-2-314-015	Hand Torch Handle Replacement Kit	1
6.	EX-0-325-010	Retaining Ring (Outer circlip ring)	1	18.	EX-2-427-010	Electrode Wrench FHT-EX®30/40	1
7.	EX-0-325-009	O-Ring (fitted in the TCS plug)	1	a 19.	EX-0-321-003	Latch with Key Assembly	1
8.	EX-0-325-005	Male Crimp Pin for TCS Plug	1	20.	EX-0-323-001	TCS13 Plug Body	1
9.	EX-0-319-021	Insulating Teflon Tube	1	NS	EX-2-431-014	O-Ring (fitted on the torch body)	2

OD ON DEMAND - WE DO NOT KEEP THESE PARTS IN STOCK, COST IS SET ACCORDING TO THE ORDERED QUANTITY, DELIVERY TIME MAY DIFFER FROM STANDARD PRODUCT

LATCH WITH KEY IS NOT CONTENT OF TORCHES ABOVE. IF YOU NEED IT, YOU HAVE TO ORDER SEPARATELY.

Last update of this page: 10/01/2025. See Revision history for details.

40SD_6

а



MACHINE TORCH ASSEMBLY



ltem	Part No.	Description	Pcs
1.	EX-2-233-000	DEMO FHT-EX®40M Machine Torch Assembly/TCS13	1
	EX-2-235-001	FHT-EX®40M Machine Torch Assembly w/o consumables/4m Lead/TCS13	1
	EX-2-202-003	FHT-EX®40M Machine Torch Assembly w/o consumables/5m Lead/TCS13	1
	EX-2-236-005	FHT-EX®40M Machine Torch Assembly w/o consumables/7.5m Lead/TCS13	1
	EX-2-207-007	FHT-EX®40M Machine Torch Assembly w/o consumables/15m Lead/TCS13	1
a 2.	EX-0-321-003	Latch with Key Assembly	1

a LATCH WITH KEY IS NOT CONTENT OF TORCHES ABOVE. IF YOU NEED IT, YOU HAVE TO ORDER SEPARATELY.

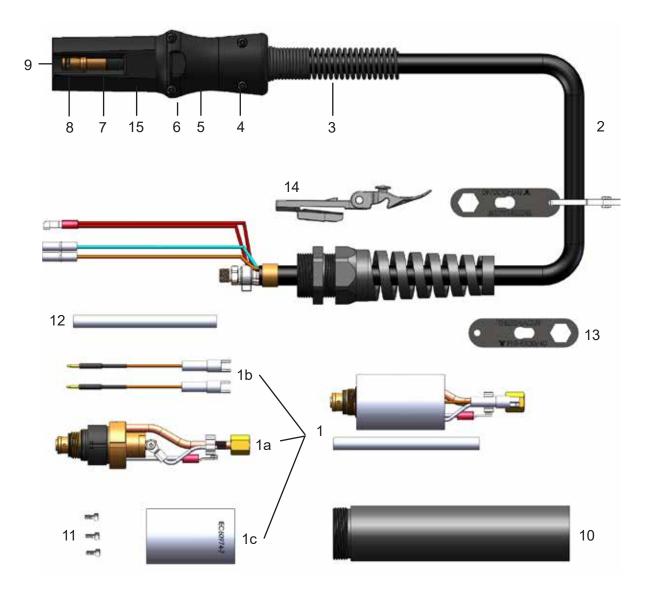
Last update of this page: 10/01/2025. See Revision history for details.

THERMACUT®, THE CUTTING COMPANY®, FHT-EX®, EX-TRAFIRE®, EX-TRACK®, EX-TRABEAM® AND EX-TRAFLAME® ARE REGISTERED TRADEMARKS OF THERMACUT, K.S. AND MAY BE REGISTERED IN CZECH REPUBLIC AND/OR OTHER COUNTRIES. ALL OTHER TRADEMARKS ARE PROPERTIES OF THEIR RESPECTIVE OWNERS.

HEADQUARTES AND PRODUCTION EMAIL: INFO@THERMACUT.CZ

FHT-EX[®]40M

MACHINE TORCH COMPONENTS



1.EX-2-301-010Machine Torch Body Assembly FHT-EX®40M16.EX-0-325-001TCS Clam Shell Lower1a.EX-2-301-011Machine Torch Body FHT-EX®40M17.EX-0-325-010Retaining Ring (Outer Circlip Ring)1b.EX-2-304-021Machine Torch PIP Pins Replacement Kit (with Wires)18.EX-0-325-009O-Ring (fitted in the TCS plug)1c.EX-2-306-022Torch Mounting Sleeve (incl. screws)19.EX-0-325-005Male Crimp Pin for TCS Plug0D2.EX-2-326-005Machine Torch Lead Replacement Kit 4m Lead/TCS13110.EX-2-306-023Torch Positioning Sleeve0D2.EX-2-327-006Machine Torch Lead Replacement Kit 7.5m Lead/TCS13111.EX-0-317-021Insulating Teflon Tube0DEX-2-327-008Machine Torch Lead Replacement Kit 15m Lead/TCS13113.EX-2-427-010Electrode Wrench EHT-EX®40	Pcs	Description	Part No.	ltem	Pcs	. Description	ltem	1
1b.EX-2-304-021Machine Torch PIP Pins Replacement Kit (with Wires)18.EX-0-325-009O-Ring (fitted in the TCS plug)1c.EX-2-306-022Torch Mounting Sleeve (incl. screws)19.EX-0-325-005Male Crimp Pin for TCS Plug0D2.EX-2-326-005Machine Torch Lead Replacement Kit 4m Lead/TCS13110.EX-2-306-023Torch Positioning Sleeve0DEX-2-352-006Machine Torch Lead Replacement Kit 5m Lead/TCS13111.EX-0-372-001Torch Mounting Screw0DEX-2-327-007Machine Torch Lead Replacement Kit 7.5m Lead/TCS13112.EX-0-319-021Insulating Teflon Tube	1	TCS Clam Shell Lower	. EX-0-325-001	6.	1	01-010 Machine Torch Body Assembly FHT-EX®40M	1.	
1c.EX-2-306-022Torch Mounting Sleeve (incl. screws)19.EX-0-325-005Male Crimp Pin for TCS Plug0D2.EX-2-326-005Machine Torch Lead Replacement Kit 4m Lead/TCS13110.EX-2-306-023Torch Positioning Sleeve0DEX-2-352-006Machine Torch Lead Replacement Kit 5m Lead/TCS13111.EX-0-372-001Torch Mounting Screw0DEX-2-327-007Machine Torch Lead Replacement Kit 7.5m Lead/TCS13112.EX-0-319-021Insulating Teflon Tube	1	Retaining Ring (Outer Circlip Ring)	EX-0-325-010	7.	1	01-011 Machine Torch Body FHT-EX®40M	1a.	
OD 2. EX-2-326-005 Machine Torch Lead Replacement Kit 4m Lead/TCS13 1 10. EX-2-306-023 Torch Positioning Sleeve OD EX-2-352-006 Machine Torch Lead Replacement Kit 5m Lead/TCS13 1 11. EX-0-372-001 Torch Mounting Screw OD EX-2-327-007 Machine Torch Lead Replacement Kit 7.5m Lead/TCS13 1 12. EX-0-319-021 Insulating Teflon Tube	1	O-Ring (fitted in the TCS plug)	EX-0-325-009	8.	1	04-021 Machine Torch PIP Pins Replacement Kit (with Wires)	1b.	
OD EX-2-352-006 Machine Torch Lead Replacement Kit 5m Lead/TCS13 1 11. EX-0-372-001 Torch Mounting Screw OD EX-2-327-007 Machine Torch Lead Replacement Kit 7.5m Lead/TCS13 1 12. EX-0-319-021 Insulating Teflon Tube	1	Male Crimp Pin for TCS Plug	. EX-0-325-005	9.	1	06-022 Torch Mounting Sleeve (incl. screws)	1c.	
OD EX-2-327-007 Machine Torch Lead Replacement Kit 7.5m Lead/ICS13 1 12. EX-0-319-021 Insulating Teflon Tube	1	Torch Positioning Sleeve	. EX-2-306-023	10.	1	26-005 Machine Torch Lead Replacement Kit 4m Lead/TCS13	2.	OD
	1	Torch Mounting Screw	. EX-0-372-001	11.	1	52-006 Machine Torch Lead Replacement Kit 5m Lead/TCS13		OD
EX 2 257 008 Machine Terch Land Penlacement Kit 15m Land/ICC12 1 12 EX 2 427 010 Electrode Wronch EHT EX®40	1	Insulating Teflon Tube	. EX-0-319-021	12.	1	27-007 Machine Torch Lead Replacement Kit 7.5m Lead/TCS13		OD
$L^{-2-337-000}$ machine for Leau Replacement Richard Leau/RC313 I IS. $L^{-2-427-010}$ Electrode Wiench PH I- L^{-40}	1	Electrode Wrench FHT-EX®40	. EX-2-427-010	13.	1	57-008 Machine Torch Lead Replacement Kit 15m Lead/TCS13		
3. EX-5-318-001 TCS Plug Spring Strain Relief 1 a 14. EX-0-321-003 Latch with Key Assembly	1	Latch with Key Assembly	. EX-0-321-003	<mark>a</mark> 14.	1	18-001 TCS Plug Spring Strain Relief	3.	
4. EX-0-325-015 TCS Clam Shell Screw 1 15. EX-0-323-001 TCS13 Plug Body	1	TCS13 Plug Body	. EX-0-323-001	15.	1	25-015 TCS Clam Shell Screw	4.	
5. EX-0-325-002 TCS Clam Shell Upper 1 NS EX-2-431-014 O-Ring (fitted on the torch body)	2	O-Ring (fitted on the torch body)	EX-2-431-014	NS	1	25-002 TCS Clam Shell Upper	5.	

OD ON DEMAND - WE DO NOT KEEP THESE PARTS IN STOCK, COST IS SET ACCORDING TO THE ORDERED QUANTITY, DELIVERY TIME MAY DIFFER FROM STANDARD PRODUCT

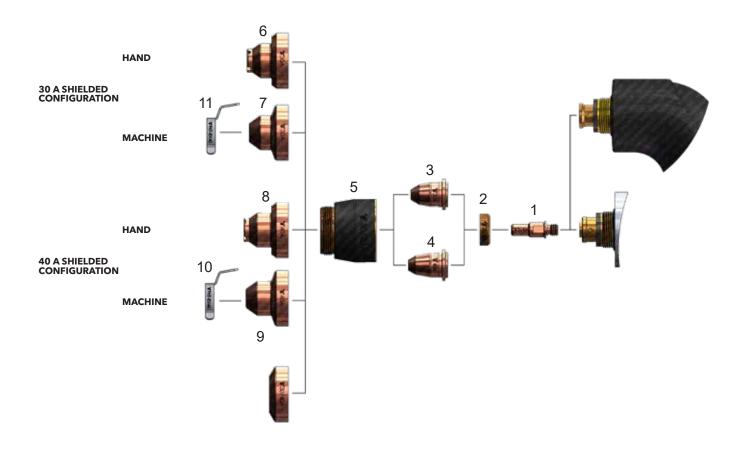
a LATCH WITH KEY IS NOT CONTENT OF TORCHES ABOVE. IF YOU NEED IT, YOU HAVE TO ORDER SEPARATELY.

Last update of this page: 10/01/2025. See Revision history for details.

THERMACUT®, THE CUTTING COMPANY®, FHT-EX®, EX-TRAFIRE®, EX-TRACK®, EX-TRABEAM® AND EX-TRAFLAME® ARE REGISTERED TRADEMARKS OF THERMACUT, K.S. AND MAY BE REGISTERED IN CZECH REPUBLIC AND/OR OTHER COUNTRIES. ALL OTHER TRADEMARKS ARE PROPERTIES OF THEIR RESPECTIVE OWNERS.

CONSUMABLES

HAND / MACHINE TORCH CONSUMABLES



ltem	Part No.	Description	Pcs	ltem	Part No.	Description	Pcs
1.	EX-2-401-001	Electrode	5	a 9.	EX-2-421-001	Machine Shield 40 A	1
2.	EX-2-404-002	Swirl Ring	2	NS	EX-2-434-014	Bulk Pack - Electrode - 25 pcs	1
3.	EX-2-409-003	Nozzle 30 A 0.8 mm	5	NS	EX-2-435-015	Bulk Pack - Nozzle 30 A 0.8 mm - 25 pcs	1
a 4.	EX-2-409-001	Nozzle 40 A 0.9 mm	5	a NS	EX-2-435-001	Bulk Pack - Nozzle 40 A 0.9 mm - 25 pcs	1
5.	EX-2-415-004	Nozzle Retaining Cap (Protection Cap)	1	NS	EX-2-437-017	Bulk Pack - Machine Shield 30 A - 18 pcs	1
6.	EX-2-419-005	Hand Shield 30 A	1	a NS	EX-2-437-001	Bulk Pack - Machine Shield 40 A - 18 pcs	1
7.	EX-2-421-006	Machine Shield 30 A	1	10.	EX-2-428-011	IHS Ohmic Clip	1
a 8.	EX-2-419-001	Hand Shield 40 A	1				

NS NOT SHOWN IN THE PICTURE

a ONLY FOR EX-TRAFIRE®40SD



40SD_10

THERMACUT®, THE CUTTING COMPANY®, FHT-EX®, EX-TRAFIRE®, EX-TRACK®, EX-TRABEAM® AND EX-TRAFLAME® ARE REGISTERED TRADEMARKS OF THERMACUT, K.S. AND MAY BE REGISTERED IN CZECH REPUBLIC AND/OR OTHER COUNTRIES. ALL OTHER TRADEMARKS ARE PROPERTIES OF THEIR RESPECTIVE OWNERS.

Z EMAIL: SALES@THERMACUT.CZ

SERVICE AND COMPLAINTS DEPARTMENT EMAIL: COMPLAINT@THERMACUT.CZ

CONSUMABLES

AVAILABLE STARTER KIT

THERMACUT

40A

CONTAIN OF THE PACKAGE

- 4 pcs of electrodes
- 4 pcs of nozzles

•

•

- 4 pcs of Hand/Machine shields
- 1 pc of swirl ring
- 1 pc of torch body O-ring

lo. 432-013	Description Std. package QTY Starter Kit 40A for Hand Torch FHT-EX®40H 1
433-014	Starter Kit 40A for Machine Torch FHT-EX 40M 1
433-014	
	Last update of this page: 10/01/2025. See Revision history for details.
	CUTTING COMPANY®, FHT-EX®, EX-TRAFIRE®, EX-TRACK®, EX-TRAFLAME® ARE REGISTERED TRADEMARKS OF THERMACUT, K.S. TERED IN CZECH REPUBLIC AND/OR OTHER COUNTRIES. ALL OTHER

40SD_11

ACCESSORIES



ACCESSORIES

ltem	Part No.	Ref. No.	Description	Pcs
1.	T-12452	EX-0-804-001	Filter-EX Compressed Air Filter	1
2.	T-12453	EX-0-804-002	Filter-EX Air Filter Cartridge	8
3.	EX-0-802-001	EX-0-802-001	Quick Connect Plug with male thread G 1/4" *	1
4.	EX-0-802-002	EX-0-802-002	Quick Connect Coupling with male thread G 1/4" *	1
5.	T-0994	EX-0-805-001	Silicone Lubricant 0.8 oz	1
6.	EX-2-801-001	EX-2-801-001	Circle Cut. Guide Kit for FHT-EX®30/40H	1
8.	N-21811	EX-0-806-001	THERMACUT® Cutting Gloves	1
9.	EX-0-803-001	EX-0-803-001	CNC Interface 14-pin Plug Kit	1
OD 10.	EX-0-803-003	EX-0-803-003	CNC Interface connection lead 3 m	1
	EX-0-803-004	EX-0-803-004	CNC Interface connection lead 6 m	1
HD 11.				
HD				
HD 12.				
HD				
HD 13.				
HD OD				
14.	EX-0-803-005	EX-0-803-005	Plasma Arc START/STOP Remote controller for power supplies equipped with CNCinterface	1
OD				
OD				
OD				
16.	EX-1-543-036	EX-1-543-036	Work lead with clamp 300A/4 m/10 mm²/EU-plug 10-25 mm²	1
18.	EX-0-809-001	EX-0-809-001	Transport case w/foam insert for EX-TRAFIRE®30H/45SD/45HD/55SD	1

For HD power supplies equipped with serial communication only Only ON $\ensuremath{\mathsf{DEMAND}}$ HD

0D *

Items for use with Filter EX



PRODUCT OF THERMACUT' THE CUTTING COMPANY'

EX-TRAFIRE[®]455D

PROFESSIONAL AND VERSATILE PLASMA CUTTING SYSTEM





THERMACUT®, THE CUTTING COMPANY®, FHT-EX®, EX-TRAFIRE®, EX-TRACK®, EX-TRABEAM® AND EX-TRAFLAME® ARE REGISTERED TRADEMARKS OF THERMACUT, K.S. AND MAY BE REGISTERED IN CZECH REPUBLIC AND/OR OTHER COUNTRIES. ALL OTHER TRADEMARKS ARE PROPERTIES OF THEIR RESPECTIVE OWNERS.

EX-TRAFIRE[®]45SD

SPECIFICATIONS

	SINGL	THREE PHASE				
Input voltage [VAC]	1×120 V +-15 %	1×230 V +-15 %	3×400 V +-15 %			
Outtput current [A]	20-25	20-45	20-45			
Plasma gas		Compressed air / nitrogen				
Certification	CE	CE	CE			
Modes	st	andard cutting / gouging / grid cutt	ing			
Frequency [Hz]		50/60				
Maximum input power [kVA]	4.4	7.59	11.2			
Output voltage [VDC]		145				
Duty cycle @ 40 °C	40 % @ 25 A / 100 % @16 A	50 % @ 45 A / 10 0% @ 32 A	80 % @ 45 A / 100 % 40 A			
Dimension (L \times H \times W) [mm]						
Weight [kg]		12,7				
Recommended cutting capacity [mm]	4	10)			
Severance cutting capacity [mm]	6					
Piercing capacity [mm]	4)				
Air flow @ [lpm/bar]						
Maximum input pressure [bar/psi]	10/145					
Protection level	IP23S					
Insulation class	F					
CNC interface	YES					
Type of hand torch	FHT-EX®45TTH					
Type of machine torch	FHT-EX®45TTM					

⁽¹⁾Values for low alloy steel, E. G. MS S235JR ⁽²⁾Suitable for generator use



Last update of this page: 10/01/2025. See Revision history for details. For product availability, please check with your local THERMACUT® dealer.

EX-TRAFIRE[®]45SD

ORDERING INFORMATION

Description	Length	Part No.
MANUAL PLASMA CUTTING SYSTEMS Equipped with CNC interface		
EX-TRAFIRE®45SD/CE/3×400 V / Torch FHT-EX®45TTH /H Starter Kit	5 m / 16.4 '	EX-2-010-011
EX-TRAFIRE®45SD/CE/3×400 V / Torch FHT-EX®45TTH /H Starter Kit	8 m / 26.2 '	EX-2-010-012
EX-TRAFIRE®45SD/CE/3×400 V / Torch FHT-EX45®TTH /H Starter Kit	15 m / 49.2 '	EX-2-010-013
EX-TRAFIRE®45SD/CE/1×110/230 V / Torch FHT-EX45®TTH /H Starter Kit	5 m / 16.4 '	EX-2-010-020
EX-TRAFIRE®45SD/CE/1×110/230 V / Torch FHT-EX45®TTH /H Starter Kit	8 m / 26.2 '	EX-2-010-021
EX-TRAFIRE®45SD/CE/1×110/230 V / Torch FHT-EX45®TTH /H Starter Kit	15 m / 49.2 '	EX-2-010-022
MECHANIZED PLASMA CUTTING SYSTEMS Equipped with CNC interface	F (4(4)	EV 0.044.000
EX-TRAFIRE®45SD/CE/3×400 V / Torch FHT-EX45®TTM /M Starter Kit	5 m / 16.4 '	EX-2-011-008
EX-TRAFIRE®45SD/CE/3×400 V / Torch FHT-EX45®TTM /M Starter Kit EX-TRAFIRE®45SD/CE/3×400 V / Torch FHT-EX45®TTM /M Starter Kit	8 m / 26.2 ' 15 m / 49.2 '	EX-2-011-009 EX-2-011-010
EX-TRAFIRE®45SD/CE/1×110/230 V / Torch FHT-EX45®TTM /M Starter Kit	5 m / 16.4 '	EX-2-011-014
EX-TRAFIRE®45SD/CE/1×110/230 V / Torch FHT-EX45®TTM /M Starter Kit	8 m / 26.2 '	EX-2-011-015
EX-TRAFIRE®45SD/CE/1×110/230 V / Torch FHT-EX45®TTM /M Starter Kit	15 m / 49.2 '	EX-2-011-016
PLASMA POWER SUPPLY UNITS Equipped with CNC interface		
EX-TRAFIRE®45SD/CE/3×400 V power supply unit		EX-2-001-030
EX-TRAFIRE®45SD/CE/1×110/230 V power supply unit		EX-2-001-024

AVAILABLE BULK PACKS

Information about available bulk packs on the end of Torch Consumables section

AVAILABLE STARTER KITS

Information about available starter kits on the end of Torch Consumables section

ACCESSORIES

Information about available accesories on the last pages of this section

FHT-EX[®]45TT





The high-performant FHT-EX®45TT H/M hand and machine torches are ideal for meeting tough demands in continuous operation. These torches are optimally designed for use with EX-TRAFIRE®45SD power supplies and are suitable for cutting, gouging and grid-cutting. They can cut plate thickness of up to 25 mm and more precisely and quickly.

Thanks to the THERMACUT® Torch Connection System (TCS), changing the torch is a quick and easy process. The powerful torches are the result of decades of experience in the field of plasma cutting. They feature an extremely robust and durable design in which all consumables can be replaced quickly and easily.

BENEFITS

- High-performant torches for mechanised applications and handheld use
- Ergonomic handheld torches for safe and reliable holding and guiding in all positions
- Compact and flexible for handheld applications, even in the case of tight radii or gouging of fillet welds
- 100 % duty cycle at 40 A, recomended for industrial use
- Optimal for plate thicknesses of up to 25 mm, thanks to high power reserves
- Consumables with an extended lifetime
- Quick and tool-free replacement of consumables
- Piercing max. 10 mm
- Perfectly designed for use with EX-TRAFIRE®45SD power supplies



45SD 4

FHT-EX[®]45TTH

HAND TORCH ASSEMBLY

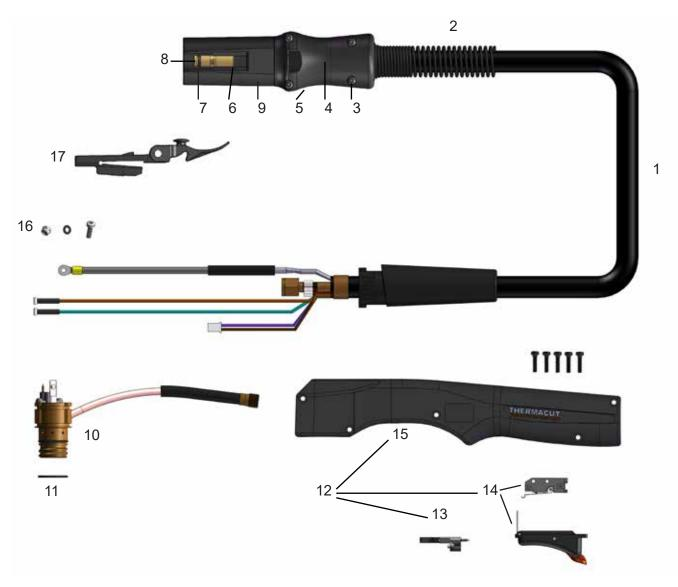


Item	Part No.	Description	Pcs
1.	EX-2-133-001	FHT-EX45®TTH DEMO Hand Torch Assembly w/consumables/TCS13	1
	EX-2-101-001	FHT-EX45®TTH Hand Torch Assembly w/o consumables w/5m Lead/TCS13	1
	EX-2-103-001	FHT-EX45®TTH Hand Torch Assembly w/o consumables w/8m Lead/TCS13	1
	EX-2-106-001	FHT-EX45®TTH Hand Torch Assembly w/o consumables w/15m Lead/TCS13	1
a 2.	EX-0-321-003	Latch with Key Assembly	1

a LATCH WITH KEY IS NOT CONTENT OF TORCHES ABOVE. IF YOU NEED IT, YOU HAVE TO ORDER SEPARATELY.

FHT-EX[®]45TTH

HAND TORCH COMPONENTS



ltem	Part No.	Description	Pcs	ltem	Part No.	Description	Pcs
1.	EX-2-331-001	FHT-EX®45TTH Hand Torch Lead Replacement Kit 5m Lead/TCS13	1	9.	EX-0-323-001	TCS13 Plug Body	1
1.	EX-2-333-001	FHT-EX®45TTH Hand Torch Lead Replacement Kit 8m Lead/TCS13	1	10.	EX-2-302-001	Hand Torch Body FHT-EX®45TTH	1
1.	EX-2-336-001	FHT-EX®45TTH Hand Torch Lead Replacement Kit 15m Lead/TCS13	1	11.	EX-5-431-050	O-Ring (fitted on the torch body)	2
2.	EX-5-318-001	TCS Plug Spring Stain Relief	1	12.	EX-2-314-001	FHT-EX®45TTH Hand Torch Handle Replacement Kit	1
3.	EX-0-325-015	TCS Clam Shell Screw	1	13.	EX-2-305-001	Cap-sensor Replacement Kit with Screws/ Hand Torch	1
4.	EX-0-325-002	TCS Clam Shell Upper	1	14.	EX-2-313-001	Safety Trigger with start switch	1
5.	EX-0-325-001	TCS Clam Shell Lower	1	15.	EX-2-308-001	Hand Torch Handle with Screws	1
6.	EX-0-325-010	Retaining Ring (Outer circlip ring)	1	16.	EX-5-372-010	Cathode mounting kit	1
7.	EX-0-325-009	O-Ring (fitted in the TCS plug)	1	a 17.	EX-0-321-003	Latch w/Key Assembly	1
8.	EX-0-325-005	Male Crimp Pin for TCS Plug	1				

a LATCH WITH KEY IS NOT CONTENT OF TORCHES ABOVE. IF YOU NEED IT, YOU HAVE TO ORDER SEPARATELY.

FHT-EX[®]45TTM

MACHINE TORCH ASSEMBLY

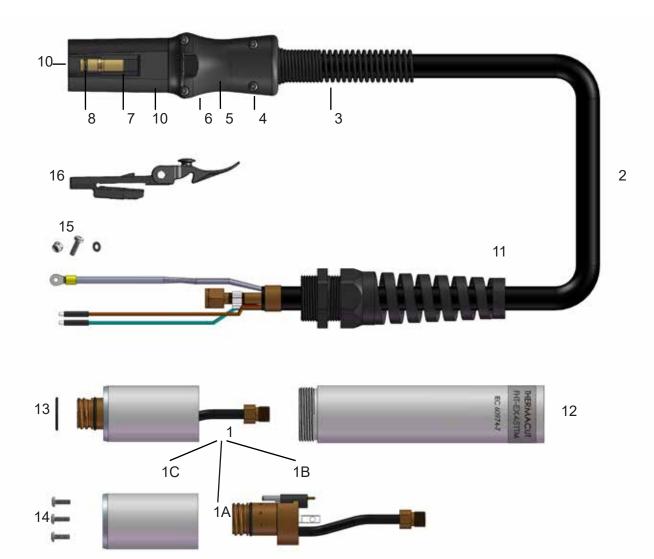


Item	Part No.	Description	Pcs
1.	EX-2-233-001	FHT-EX®45TTM DEMO Machine Torch Assembly w/consumables/TCS13	1
	EX-2-202-001	FHT-EX®45TTM Machine Torch Assembly w/o consumables w/5m Lead/TCS13	1
	EX-2-204-001	FHT-EX®45TTM Machine Torch Assembly w/o consumables w/8m Lead/TCS13	1
	EX-2-207-001	FHT-EX®45TTM Machine Torch Assembly w/o consumables w/15m Lead/TCS13	1
a 2.	EX-0-321-003	Latch with Key Assembly	1

a LATCH WITH KEY IS NOT CONTENT OF TORCHES ABOVE. IF YOU NEED IT, YOU HAVE TO ORDER SEPARATELY.

FHT-EX[®]45TTM

MACHINE TORCH COMPONENTS

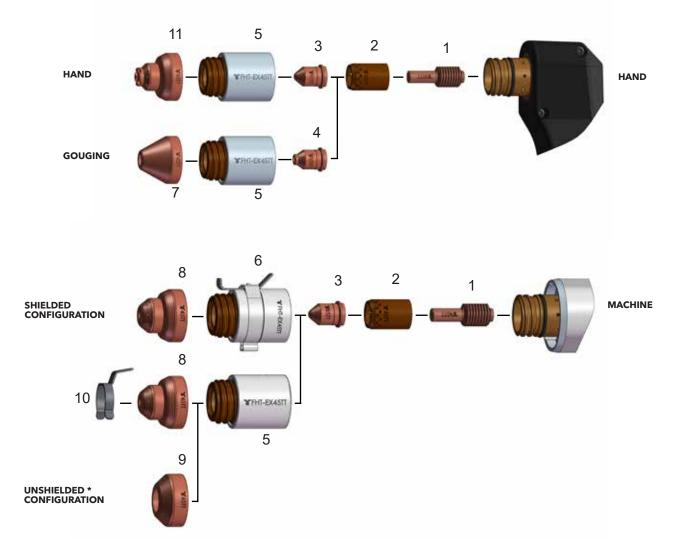


Item	Part No.	Description	Pcs	ltem	Part No.	Description	Pcs
1.	EX-2-301-001	Machine Torch Body Assembly FHT-EX®45TTM	1	7.	EX-0-325-010	Retaining Ring (Outer circlip ring)	1
1a.	EX-2-301-002	Machine Torch Body FHT-EX®45TTM	1	8.	EX-0-325-009	O-Ring (fitted in the TCS plug)	1
1b.	EX-5-304-001	Cap Sensor Replacement Kit with Screws / Machine Torch	1	9.	EX-0-325-005	Male Crimp Pin for TCS Plug	1
1c.	EX-5-306-002	Torch Mounting Sleeve (incl. 3 screws)	1	10.	EX-0-323-001	TCS13 Plug Body	1
2.	EX-2-352-001	<code>FHT-EX®45TTM</code> Machine Torch Lead Replacement Kit 5m Lead/TCS13	1	11.	EX-5-317-021	Machine Torch Strain Relief	1
	EX-2-354-001	FHT-EX®45TTM Machine Torch Lead Replacement 8m Lead/TCS13	1	12.	EX-2-306-001	FHT-EX®45TTM Standard Mounting Tube w/o Rack	1
	EX-2-357-001	FHT-EX®45TTM Machine Torch Lead Replacement 15m Lead/TCS13	1	13.	EX-5-431-050	O-Ring (fitted on the torch body)	2
3.	EX-5-318-001	TCS Plug Spring Strain Relief	1	14.	EX-5-372-005	Torch Mounting Screws Kit (incl. 3 screws)	1
4.	EX-0-325-015	TCS Clam Shell Screw Kit (incl. 4 screws)	1	15.	EX-5-372-010	Cathode Mounting Kit	1
5.	EX-0-325-002	TCS Clam Shell Upper	1	<mark>a</mark> 16.	EX-0-321-003	Latch w/Key Assembly	1
6.	EX-0-325-001	TCS Clam Shell Lower	1				

a LATCH WITH KEY IS NOT CONTENT OF TORCHES ABOVE. IF YOU NEED IT, YOU HAVE TO ORDER SEPARATELY.

CONSUMABLES

HAND / MACHINE TORCH CONSUMABLES



Item	Part No.	Description	Pcs	ltem	Part No.	Description	Pcs
1.	EX-2-401-201	Electrode	5	7.	EX-2-419-202	Gouging Shield	1
2.	EX-2-404-201	Swirl ring	1	8.	EX-2-421-201	Machine Shield	1
3.	EX-2-409-201	Nozzle	5	9	EX-2-423-211	Deflector	1
4.	EX-2-409-202	Gouging nozzle	5	10.	EX-2-428-011	IHS Ohmic Clip	1
5.	EX-2-415-201	Retaining Cap	1	11.	EX-2-419-201	Hand (contact) Shield	1
6.	EX-2-415-202	Retaining Cap w/IHS Tab	1				


* IN COUNTRIES FOLLOWING CE STANDARDS, UNSHIELDED CONSUMABLE CONFIGURATION MAY ONLY BE USED IN MECHANIZED TORCH APPLICATIONS.

Last update of this page: 10/01/2025. See Revision history for details.

THERMACUT®, THE CUTTING COMPANY®, FHT-EX®, EX-TRAFIRE®, EX-TRACK®, EX-TRABEAM® AND EX-TRAFLAME® ARE REGISTERED TRADEMARKS OF THERMACUT, K.S. AND MAY BE REGISTERED IN CZECH REPUBLIC AND/OR OTHER COUNTRIES. ALL OTHER TRADEMARKS ARE PROPERTIES OF THEIR RESPECTIVE OWNERS.

HEADQUARTES AND PRODUCTION EMAIL: INFO@THERMACUT.CZ

SALES DEPARTMENT SER EMAIL: SALES@THERMACUT.CZ EMA



45SD_10

CONSUMABLES

AVAILABLE STARTER KIT

THERMACUT 45A **CONTAIN OF THE PACKAGE** 4 pcs of electrodes 4 pcs of nozzles 4 pcs of Hand/Machine shields 1 pc of swirl ring 1 pc of torch body O-ring Part No. Std. package QTY Description EX-2-432-001 Starter Kit 45A for Hand Torch FHT-EX®45TTH 1 EX-2-433-001 Starter Kit 45A for Machine Torch FHT-EX®45TTM **AVAILABLE TORCH CONSUMABLE KITS FOR ASSEBMLING** HAND 1. MACHINE 2. ltem Part No. Std. package QTY Description EX-2-439-001 H45A Consumable kit for assembling of FHT-EX®45TTH torch 1 2. EX-2-439-002 M45A Consumable kit for assembling of FHT-EX®45TTM torch Last update of this page: 10/01/2025. See Revision history for details.

THERMACUT®, THE CUTTING COMPANY®, FHT-EX®, EX-TRAFIRE®, EX-TRACK®, EX-TRABEAM® AND EX-TRAFLAME® ARE REGISTERED TRADEMARKS OF THERMACUT, K.S AND MAY BE REGISTERED IN CZECH REPUBLIC AND/OR OTHER COUNTRIES. ALL OTHER TRADEMARKS ARE PROPERTIES OF THEIR RESPECTIVE OWNERS. 45SD_11

ACCESSORIES



Last update of this page: 10/01/2025. See Revision history for details.

SALES DEPARTMENT EMAIL: SALES@THERMACUT.CZ

ACCESSORIES

ltem	Part No.	Ref. No.	Description	Pcs
1.	T-12452	EX-0-804-001	Filter-EX Compressed Air Filter	1
2.	T-12453	EX-0-804-002	Filter-EX Air Filter Cartridge	8
3.	EX-0-802-001	EX-0-802-001	Quick Connect Plug with male thread G 1/4" *	1
4.	EX-0-802-002	EX-0-802-002	Quick Connect Coupling with male thread G 1/4" *	1
5.	T-0994	EX-0-805-001	Silicone Lubricant 0.8 oz	1
6.	EX-5-801-002	EX-5-801-002	Circle Cutting Guide Kit for FHT-EX®105RTXH/FHT-EX®105TTH/FHT-EX®45TTH	1
7.	EX-5-801-003	EX-5-801-003	Bevel cutting guide kit FHT-EX®105RTXH/105TTH/45TTH	1
8.	N-21811	EX-0-806-001	THERMACUT® Cutting Gloves	1
9.	EX-0-803-001	EX-0-803-001	CNC Interface 14-pin Plug Kit	1
<mark>od</mark> 10.	EX-0-803-003	EX-0-803-003	CNC Interface connection lead 3 m	1
	EX-0-803-004	EX-0-803-004	CNC Interface connection lead 6 m	1
HD 11.				
HD				
HD 12.				
HD				
HD 13.				
HD OD				
14.	EX-0-803-005	EX-0-803-005	Plasma Arc START/STOP Remote controller for power supplies equipped with CNCinterface	1
OD				
OD				
OD				
16.	EX-1-543-036	EX-1-543-036	Work lead with clamp 300A/4 m/10 mm²/EU-plug 10-25 mm²	1
18.	EX-0-809-001	EX-0-809-001	Transport case w/foam insert for EX-TRAFIRE®30H/45SD/45HD/55SD	1

For HD power supplies equipped with serial communication only Only ON $\ensuremath{\mathsf{DEMAND}}$ HD

0D *

Items for use with Filter EX



EX-TRAFIRE[®]55SD

BEST IN CLASS PLASMA CUTTING SYSTEM





THERMACUT®, THE CUTTING COMPANY®, FHT-EX®, EX-TRAFIRE®, EX-TRACK®, EX-TRABEAM® AND EX-TRAFLAME® ARE REGISTERED TRADEMARKS OF THERMACUT, K.S. AND MAY BE REGISTERED IN CZECH REPUBLIC AND/OR OTHER COUNTRIES. ALL OTHER TRADEMARKS ARE PROPERTIES OF THEIR RESPECTIVE OWNERS.

centers

HEADQUARTES AND PRODUCTION EMAIL: INFO@THERMACUT.CZ 55SD_1

EX-TRAFIRE[®]55 SD

SPECIFICATIONS

Output current [A]	30-55
Modes	standard cutting / gouging / grid cutting
Duty cycle @ 40° C	50 % @ 55 A, 100 % @ 41 A / 60 % @ 50 A, 100 % @ 41 A
Output voltage [VDC]	170 V @ 3 × 400 VAC
Severance cutting capacity [mm]	30 (1)
Piercing capacity [mm]	16 ⁽¹⁾
Recommended cutting capacity [mm]	16 ⁽¹⁾
Plasma gas	Compressed air / nitrogen
Max. Air flow (cutting) [lpm/bar]	98/5.2
CNC interface	YES
Input voltage [VAC]	CE 3 × 400 VAC ± 15 %
Frequency [Hz]	50/60
Dimensions (L×H×W) [mm]	469.9 × 228.6 ×177
Weight [kg]	11.8
Certification depending on region	CE, C-TICK, CCC
Maximum input pressure [bar/psi]	10/145
Protection level	IP23S
Insulation class	H/F
Type of hand torch	FHT-EX®105RTX H
Type of machine torch	FHT-EX®105RTX M

⁽¹⁾Values for low alloy steel, E. G. MS S235JR ⁽²⁾Suitable for generator use



Last update of this page: 10/01/2025. See Revision history for details. For product availability, please check with your local THERMACUT® dealer.

EX-TRAFIRE[®]55SD

ORDERING INFORMATION

	Length	Part No.
ANUAL PLASMA CUTTING SYSTEMS		
X-TRAFIRE®55SD/CE/3×400 V / Torch FHT-EX®105RTXH /H Starter Kit	8 m / 26.2 '	EX-3-010-034
EX-TRAFIRE®55SD/CE/3×400 V / Torch FHT-EX®105RTXH /H Starter Kit	15 m / 49.2 '	EX-3-010-035
MECHANIZED PLASMA CUTTING SYSTEMS Equipped with CNC interface		
EX-TRAFIRE®55SD/CE/3×400 V / Torch FHT-EX®105RTXM-NR /M Starter Kit	8 m / 26.2 '	EX-3-011-030
EX-TRAFIRE®55SD/CE/3×400 V / Torch FHT-EX®105RTXM-NR /M Starter Kit	15 m / 49.2 '	EX-3-011-031
PLASMA POWER SUPPLY UNITS Equipped with CNC interface		
EX-TRAFIRE®55SD/CE/3×400 V power supply unit		EX-3-001-001
VAILABLE BULK PACKS formation about available bulk packs on the end of Torch Consumables section VAILABLE STARTER KITS		
formation about available starter kits on the end of Torch Consumables section		
VAILABLE CONSUMABLE KITS		
formation about available starter kits on the end of Torch Consumables section		
CCESSORIES		
formation about available accesories on the last pages of this section		
formation about available accesories on the last pages of this section		
formation about available accesories on the last pages of this section		
formation about available accesories on the last pages of this section		
formation about available accesories on the last pages of this section		
formation about available accesories on the last pages of this section		
formation about available accesories on the last pages of this section		
formation about available accesories on the last pages of this section		
formation about available accesories on the last pages of this section		
formation about available accesories on the last pages of this section		
formation about available accesories on the last pages of this section		
formation about available accesories on the last pages of this section		
formation about available accesories on the last pages of this section		
formation about available accesories on the last pages of this section		
formation about available accesories on the last pages of this section		
formation about available accesories on the last pages of this section		
formation about available accesories on the last pages of this section		
formation about available accesories on the last pages of this section		
formation about available accesories on the last pages of this section		
formation about available accesories on the last pages of this section		
formation about available accesories on the last pages of this section	sion history for details.	
	sion history for details.	
Last update of this page: 10/01/2025. See Revis	sion history for details.	SERVICE AND COMPLAINTS DEP

FHT-EX[®]105RTXH



The extremely high-performant FHT-EX®105RTXH hand torch is ideal for meeting tough demands in continuous industrial operation. This torch is optimally designed for use with EX-TRAFIRE®55SD, 75SD and 100SD power supplies and are suitable for cutting, gouging and grid-cutting. Depending on the power supply used, they can cut plate thickness of up to 50 mm and more precisely and quickly.

Thanks to the THERMACUT® Torch Connection System (TCS), changing the torch is a quick and easy process. These particularly powerful torches are the result of decades of experience in the field of plasma cutting. They feature an extremely robust and durable design in which all consumables can be replaced quickly and easily.

BENEFITS

- Extremely high-performance torches for handheld use
- Ergonomic handheld torches for safe and reliable holding and guiding in all positions
- Compact and particularly flexible for handheld applications, even in the case of tight radii
- 100 % duty cycle at 41 A, optimal for continuous industrial use
- Optimal for plate thicknesses of up to 30 mm, thanks to high power reserves
- Consumables with an extended lifetime
- Quick and tool-free replacement of consumables
- Piercing max. 16 mm
- Perfectly designed for use with EX-TRAFIRE®55SD power supply



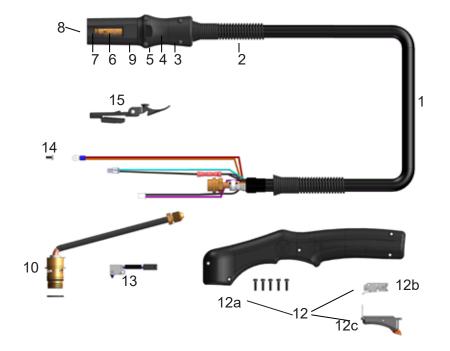
55SD 4

FHT-EX[®]105RTXH

HAND TORCH ASSEMBLY AND TORCH COMPONENTS

Item Part No.	Description	Pcs
1. EX-5-140-002	FHT-EX®105RTXH Hand Torch w/o consumables w/8m Lead/TCS13	1
EX-5-140-003	FHT-EX®105RTXH Hand Torch w/o consumables w/15m Lead/TCS13	1
a 2. EX-0-321-003	Latch w/Key Assembly	1

a LATCH WITH KEY IS NOT CONTENT OF TORCHES ABOVE. IF YOU NEED IT, YOU HAVE TO ORDER SEPARATELY.



ltem	Part No.	Description	Pcs	ltem	Part No.	Description	Pcs
1.	EX-5-374-005	FHT-EX®105RTXH Hand Torch Lead Replacement 8m (26')/TCS13	1	10.	EX-5-302-030	Hand Torch Body Replacement Kit	1
1.	EX-5-374-006	FHT-EX®105RTXH Hand Torch Lead Replacement 15m (50')/TCS13	1	11.	EX-5-431-050	Torch Body O-Ring	2
2.	EX-5-318-001	TCS Plug Spring Stain Relief	1	12.	EX-5-314-030	Hand Torch Handle Replacement Kit	1
3.	EX-0-325-015	TCS Clam Shell Screw Kit (incl. 4 screws)	1	12a.	EX-5-308-030	Hand Torch Handle with Screws	1
4.	EX-0-325-002	TCS Clam Shell Upper	1	12b.	EX-5-313-030	Safety Trigger Micro-Switch	1
5.	EX-0-325-001	TCS Clam Shell Lower	1	12c.	EX-5-313-031	Safety Trigger	1
6.	EX-0-325-010	Retaining Ring (Outer circlip ring)	1	13.	EX-5-305-001	Cap Sensor Microswitch Assembly/Hand Torch	1
7.	EX-0-325-009	O-Ring (fitted in the TCS plug)	1	14.	EX-5-372-030	Pilot Cable Screw	1
8.	EX-0-325-005	Male Crimp Pin for TCS Plug	1	<mark>a</mark> 15.	EX-0-321-003	Latch w/Key Assembly	1
9.	EX-0-323-001	TCS13 Plug Body	1				

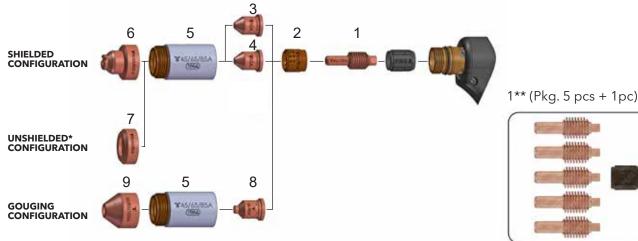
a LATCH WITH KEY IS NOT CONTENT OF TORCHES ABOVE. IF YOU NEED IT, YOU HAVE TO ORDER SEPARATELY.

Last update of this page: 10/01/2025. See Revision history for details.

THERMACUT®, THE CUTTING COMPANY®, FHT-EX®, EX-TRAFIRE®, EX-TRACK®, EX-TRABEAM® AND EX-TRAFLAME® ARE REGISTERED TRADEMARKS OF THERMACUT, K.S. AND MAY BE REGISTERED IN ZECH REPUBLIC AND/OR OTHER COUNTRIES. ALL OTHER TRADEMARKS ARE PROPERTIES OF THEIR RESPECTIVE OWNERS. HEADQUARTES AND PRODUCTION EMAIL: INFO@THERMACUT.CZ

CONSUMABLES

HAND TORCH STANDARD CONSUMABLES - 45-85 A





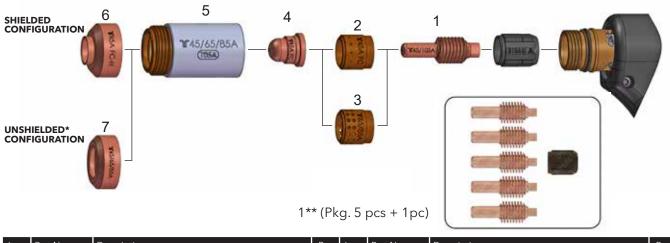
ltem	Part No.	Description	Pcs	ltem	Part No.	Description	Pcs
1.	EX-5-402-030	Electrode 45-105 A (5pcs package) **	1×5	6.	EX-5-419-030	Shield 45-85 A, Hand	1
2.	EX-5-404-031	Swirl Ring 10-85 A	1	7.	EX-5-423-031	Deflector 45-105 A	1
3.	EX-5-410-036	Nozzle 45 A (5 pcs package) ***	1×5	8.	EX-5-440-031	Nozzle 45-85 A, Gouging (5 pcs package) ***	1×5
4.	EX-5-410-037	Nozzle 55/65 A (5 pcs package) ***	1×5	9.	EX-5-440-030	Shield 45-105 A, Gouging	1
5.	EX-5-415-030	Retaining Cap 45-85 A	1				

IN COUNTRIES FOLLOWING CE STANDARDS, UNSHIELDED CONSUMABLE CONFIGURATION MAY ONLY BE USED IN MECHANIZED TORCH APPLICATIONS. *

** THIS PART IS AVAILABLE IN 5 PCS + 1PC OF SWIRL RING HOLDER SET ONLY

*** THIS PART IS AVAILABLE IN 5 PCS

HAND TORCH CONSUMABLES - SMOOTHLINE



Item	Part No.	Description	Pcs	ltem	Part No.	Description	Pcs
1.	EX-5-402-030	Electrode 45-105 A (5 pcs package) **	1×5	6.	EX-5-415-030	Retaining Cap 45-85 A	1
2.	EX-5-404-030	Swirl Ring 45-105 A / Smoothline	1	7.	EX-5-423-030	Deflector 45 A / Smoothline	1
3.	EX-5-404-031	Swirl Ring 10-85 A	1	8.	EX-5-423-031	Deflector 45-105 A	1

4. EX-5-410-035 Nozzle 45 A / Smoothline (5 pcs package) *** 1×5

IN COUNTRIES FOLLOWING CE STANDARDS, UNSHIELDED CONSUMABLE CONFIGURATION MAY ONLY BE USED IN MECHANIZED TORCH APPLICATIONS. *

** THIS PART IS AVAILABLE IN 5 PCS + 1PC OF SWIRL RING HOLDER SET ONLY

*** THIS PART IS AVAILABLE IN 5 PCS

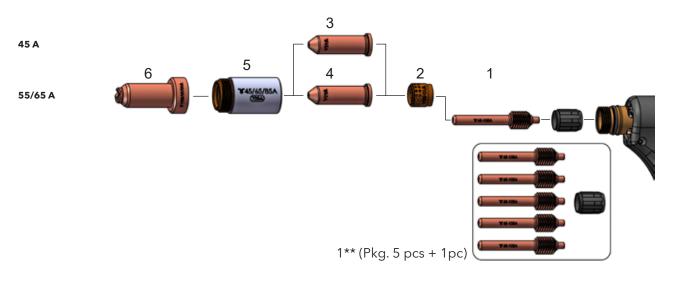
Last update of this page: 10/01/2025. See Revision history for details.

THERMACUT®, THE CUTTING COMPANY®, FHT-EX®, EX-TRAFIRE®, EX-TRACK®, EX-TRABEAM® AND EX-TRAFLAME® ARE REGISTERED TRADEMARKS OF THERMACUT, K.S. AND MAY BE REGISTERED IN CZECH REPUBLIC AND/OR OTHER COUNTRIES. ALL OTHER TRADEMARKS ARE PROPERTIES OF THEIR RESPECTIVE OWNERS.

QUARTES AND PRODUCTION EMAIL: INFO@THERMACUT.CZ

CONSUMABLES

HAND TORCH EXTENDED CONSUMABLES 45-85 A



	Item Part No.	Description.	Pcs	ltem	Part No.	Description.	Pcs
1	1. EX-5-402-001	Electrode 45-105 A, Extended (5pcs package) - part is available in 5pcs set only *	1 × 5	4.	EX-5-406-002	Nozzle 55/65 A, Extended	5
	1. EX 3 402 001		1 ^ 3	6.	EX-5-415-030	Retaining Cap 45-85 A	1
	2. EX-5-404-031	Swirl Ring 10-85 A	1	7.	EX-5-420-001	Shield 45-85 A, Hand Extended	1
	3. EX-5-406-001	Nozzle 45 A, Extended	5				

* THIS PART IS AVAILABLE IN 5 PCS + 1PC OF SWIRL RING HOLDER SET ONLY

FHT-EX[®]105RTXM





Thanks to the THERMACUT® Torch Connection System (TCS), changing the torch is a quick and easy process. These particularly powerful torches are the result of decades of experience in the field of plasma cutting. They feature an extremely robust and durable design in which all consumables can be replaced quickly and easily.



55SD 8

BENEFITS

- Extremely high-performance torches for mechanised applications
- 100 % duty cycle at 41 A, ideal for continuous industrial use
- Optimal for plate thicknesses of up to 30 mm, thanks to high power reserves
- Consumables with an extended lifetime
- Quick and tool-free replacement of consumables
- Piercing max. 16 mm
- Perfectly designed for use with EX-TRAFIRE[®]55SD power supply



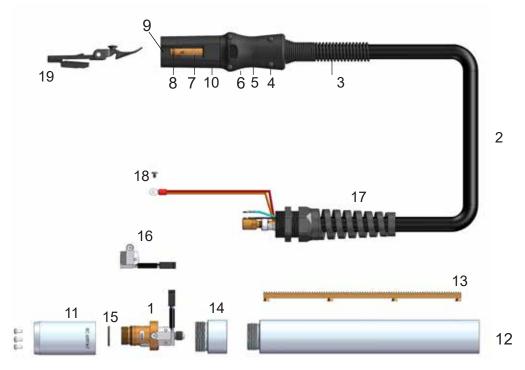
FHT-EX[®]105RTXM

MACHINE TORCH ASSEMBLY AND TORCH COMPONENTS



ltem	Part No.	Description
1.	EX-5-240-001	FHT-EX®105RTXM Machine Torch Assy-w/o consumables w/8m Lead/ TCS13
	EX-5-240-005	FHT-EX®105RTXM Machine Torch Assy-w/o consumables w/15m Lead/ TCS13
2.	EX-5-240-007	FHT-EX®105RTXSM Short (ROBO) Machine Torch Assy-w/o consumables w/8m Lead/TCS13
	EX-5-240-008	FHT-EX®105RTXSM Short (ROBO) Machine Torch Assy-w/o consumables w/15m Lead/TCS13
a 3.	EX-0-321-003	Latch w/Key Assembly

a LATCH WITH KEY IS NOT CONTENT OF TORCHES ABOVE. IF YOU NEED IT, YOU HAVE TO ORDER SEPARATELY.



ltem	Part No.	Description	Pcs	ltem	Part No.	Description	Pcs	
1.	EX-5-303-030	Machine Torch Body Replacement Kit	1	9.	EX-0-325-005	Male Crimp Pin for TCS Plug	1	
2	EX-5-375-001	FHT-EX®105RTXM Machine Torch Lead Replace-	1	10.	EX-0-323-001	TCS13 Plug Body	1	
۷.	LX-J-37 J-00 I	ment 8m (26')/TCS13		11.	EX-5-306-030	Torch Mounting Sleeve (incl. 3 screws)	1	
2	EX-5-375-002	FHT-EX®105RTXM Machine Torch Lead Replace-	1	12.	EX-5-306-032	Standard Mounting Tube w/o Rack	1	
۷.	EX-3-3/3-00Z	ment 15m (50')/TCS13	I	13.	EX-5-306-033	Gear Rack	1	
3.	EX-5-318-001	TCS Plug Spring Strain Relief	1	14.	EX-5-306-031	Standard Mounting Tube Reduction Nut	1	
4.	EX-0-325-015	TCS Clam Shell Screw Kit (incl. 4 screws)	1	15.	EX-5-431-050	Torch Body O-Ring	1	
5.	EX-0-325-002	TCS Clam Shell Upper	1	16.	EX-5-304-030	Cap Sensor Replacement Kit with Screws /Machine Torch	1	
6.	EX-0-325-001	TCS Clam Shell Lower	1	17.	EX-5-317-021	Machine Torch Strain Relief	1	
7.	EX-0-325-010	Retaining Ring (Outer circlip ring)	1	18.	EX-5-372-030	Pilot Cable Screw	1	
8.	EX-0-325-009	O-Ring (fitted in the TCS plug)	1	<mark>a</mark> 19.	EX-0-321-003	Latch w/Key Assembly	1	
а	a LATCH WITH KEY IS NOT CONTENT OF TORCHES ABOVE. IF YOU NEED IT, YOU HAVE TO ORDER SEPARATELY.							

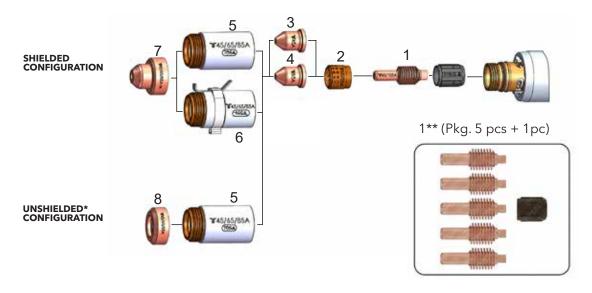
Last update of this page: 10/01/2025. See Revision history for details.

THERMACUT®, THE CUTTING COMPANY®, FHT-EX®, EX-TRAFIRE®, EX-TRACK®, EX-TRABEAM® AND EX-TRAFLAME® ARE REGISTERED TRADEMARKS OF THERMACUT, K.S. AND MAY BE REGISTERED IN CZECH REPUBLIC AND/OR OTHER COUNTRIES. ALL OTHER TRADEMARKS ARE PROPERTIES OF THEIR RESPECTIVE OWNERS.

HEADQUARTES AND PRODUCTION EMAIL: INFO@THERMACUT.CZ

CONSUMABLES

MACHINE TORCH STANDARD CONSUMABLES - 45-85 A



lten	Part No.	Description	Pcs	ltem	Part No.	Description	Pcs
1	EX-5-402-030	Electrode 45-105 A (5 pcs package) **	1×5	5.	EX-5-415-030	Retaining Cap 45-85 A	1
2	EX-5-404-031	Swirl Ring 10-85 A	1	6.	EX-5-415-031	Retaining Cap 45-85 A, IHS Tab	1
3	EX-5-410-036	Nozzle 45 A	5	7.	EX-5-421-031	Shield 45-85 A, Machine	1
4	EX-5-410-037	Nozzle 55/65 A (5 pcs package) ***	1×5	8.	EX-5-423-031	Deflector 45-105 A	1

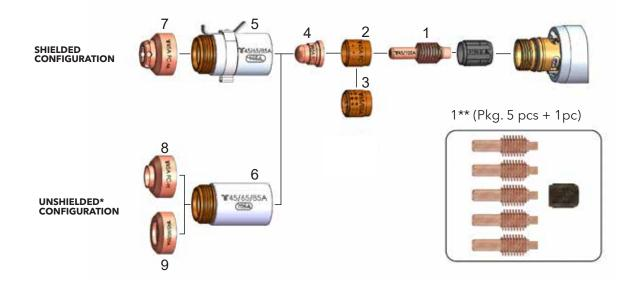
* IN COUNTRIES FOLLOWING CE STANDARDS, UNSHIELDED CONSUMABLE CONFIGURATION MAY ONLY BE USED IN MECHANIZED TORCH APPLICATIONS.

** THIS PART IS AVAILABLE IN 5 PCS + 1PC OF SWIRL RING HOLDER SET ONLY

*** THIS PART IS AVAILABLE IN 5 PCS

CONSUMABLES

MACHINE TORCH CONSUMABLES - SMOOTHLINE



ltem	Part No.	Description	Pcs	ltem	Part No.	Description	Pcs
1.	EX-5-402-030	Electrode 45-105 A (5 pcs package) **	1×5	6.	EX-5-415-030	Retaining Cap 45-85 A	1
2.	EX-5-404-030	Swirl Ring 45-105 A / Smoothline	1	7.	EX-5-421-030	Shield 45 A, IHS, Smoothline	1
3.	EX-5-404-031	Swirl Ring 10-85 A	1	8.	EX-5-423-030	Deflector 45 A / Smoothline	1
4.	EX-5-410-035	Nozzle 45 A / Smoothline (5 pcs package) ***	1×5	9.	EX-5-423-031	Deflector 45-105 A	1
5.	EX-5-415-031	Retaining Cap 45-85 A, IHS Tab	1				

* IN COUNTRIES FOLLOWING CE STANDARDS, UNSHIELDED CONSUMABLE CONFIGURATION MAY ONLY BE USED IN MECHANIZED TORCH APPLICATIONS.

** THIS PART IS AVAILABLE IN 5 PCS + 1PC OF SWIRL RING HOLDER SET ONLY

*** THIS PART IS AVAILABLE IN 5 PCS

AVAILABLE TORCH CONSUMABLE KITS FOR ASSEBMLING




Item	Part No.	Description	Std. package QTY
1.	EX-3-439-031	RTXH55/65A Consumable kit for assembling of FHT-EX®105RTXH torch	1
2.	EX-3-439-030	RTXM55/65A Consumable kit for assembling of FHT-EX®105RTXM torch	1

Last update of this page: 10/01/2025. See Revision history for details.

THERMACUT®, THE CUTTING COMPANY®, FHT-EX®, EX-TRAFIRE®, EX-TRACK®, EX-TRABEAM® AND EX-TRAFLAME® ARE REGISTERED TRADEMARKS OF THERMACUT, K.S. AND MAY BE REGISTERED IN CZECH REPUBLIC AND/OR OTHER COUNTRIES. ALL OTHER TRADEMARKS ARE PROPERTIES OF THEIR RESPECTIVE OWNERS.

CONSUMABLES

AVAILABLE BULK PACKS





AVAILABLE STARTER KIT

-					
	800		F THE PACKAG	16	
	8	 4 pcs of elect 4 pcs of noz: 4 pcs of Han 1 pc of swirl 	trodes zles d/Machine shields		
Part No.	Description		Std. package QTY		
EX-5-432-030	Starter Kit 55/65 A for Hand Torch F	HT-EX®105RTXH	1		
EX-5-433-030	Starter Kit 55/65 A for Machine Torc	h FHT-EX®105RTXM	1		

AVAILABLE CONSUMABLE KITS



CONTAIN OF THE PACKAGE

- 5 pcs of electrodes + 1 pc of swirl ring holder
- 5 pcs of nozzles
- 2 pcs of Hand/Machine shields
- 1 pc of retaining cup (Machine version with IHS Tab)
- 1 pc of swirl ring
 2 pcs of torch bo
 - 2 pcs of torch body O-ring

Part No.	Description	Std. package QTY		
EX-3-443-001	Consumable Kit 55/65 A for Hand Torch FHT-EX®105RTXH	1		
EX-3-444-001	Consumable Kit 55/65 A for Machine Torch FHT-EX®105RTXM	1		
	Last update of this page: 10/01/2025	. See Revision history for	details.	
			SALES DEPARTMENT	
EX-TRABEAM® AN	IE CUTTING COMPANY®, FHT-EX®, EX-TRAFIR®, EX-TRACK®, ID EX-TRAFLAME® ARE REGISTERED TRADEMARKS OF THERMACUT, K.S. ISTERED IN CZECH REPUBLIC AND/OR OTHER COUNTRIES, ALL OTHER	EMAIL: INFO@THERMACUT.CZ	EMAIL: SALES@THERMACUT.CZ	SERVICE AND COMPLAINTS DEPARTMENT EMAIL: COMPLAINT@THERMACUT.CZ
AND MAY BE REG TRADEMARKS ARI	ISTERED IN CZECH REPUBLIC AND/OR OTHER COUNTRIES. ALL OTHER E PROPERTIES OF THEIR RESPECTIVE OWNERS.			

•

ACCESSORIES




ACCESSORIES

ltem	Part No.	Ref. No.	Description	Pcs
1.	T-12452	EX-0-804-001	Filter-EX Compressed Air Filter	1
2.	T-12453	EX-0-804-002	Filter-EX Air Filter Cartridge	8
3.	EX-0-802-001	EX-0-802-001	Quick Connect Plug with male thread G 1/4" *	1
4.	EX-0-802-002	EX-0-802-002	Quick Connect Coupling with male thread G 1/4" *	1
5.	T-0994	EX-0-805-001	Silicone Lubricant 0.8 oz	1
6.	EX-5-801-002	EX-5-801-002	Circle Cutting Guide Kit for FHT-EX®105RTXH/FHT-EX®105TTH/FHT-EX®45TTH	1
7.	EX-5-801-003	EX-5-801-003	Bevel cutting guide kit FHT-EX®105RTXH/105TTH/45TTH	1
8.	N-21811	EX-0-806-001	THERMACUT® Cutting Gloves	1
9.	EX-0-803-001	EX-0-803-001	CNC Interface 14-pin Plug Kit	1
<mark>od</mark> 10.	EX-0-803-003	EX-0-803-003	CNC Interface connection lead 3 m	1
	EX-0-803-004	EX-0-803-004	CNC Interface connection lead 6 m	1
HD 11.				
HD				
HD 12.				
HD				
HD 13.				
HD OD				
14.	EX-0-803-005	EX-0-803-005	Plasma Arc START/STOP Remote controller for power supplies equipped with CNCinterface	1
OD				
16.	EX-1-543-036	EX-1-543-036	Work lead with clamp 300A/4 m/10 mm²/EU-plug 10-25 mm²	1
18.	EX-0-809-001	EX-0-809-001	Transport case w/foam insert for EX-TRAFIRE®30H/45SD/45HD/55SD	1

For HD power supplies equipped with serial communication only Only ON DEMAND HD

OD *

Items for use with Filter EX



EX-TRAFIRE[®]75SD

ENGINEERED FOR ENDURANCE PLASMA CUTTING SYSTEM





THERMACUT®, THE CUTTING COMPANY®, FHT-EX®, EX-TRAFIRE®, EX-TRACK®, EX-TRABEAM® AND EX-TRAFLAME® ARE REGISTERED TRADEMARKS OF THERMACUT, K.S. AND MAY BE REGISTERED IN CZECH REPUBLIC AND/OR OTHER COUNTRIES. ALL OTHER TRADEMARKS ARE PROPERTIES OF THEIR RESPECTIVE OWNERS.

HEADQUARTES AND PRODUCTION EMAIL: INFO@THERMACUT.CZ

EX-TRAFIRE[®]75SD

SPECIFICATIONS

Output current [A]	30-75
Modes	standard cutting / gouging / grid cutting
Duty cycle @ 40° C	100% @ 75 A
Output voltage [VDC]	170 V (EXTRA-BOOST 220 V)
Severance cutting capacity [mm]	35 (1)
Piercing capacity [mm]	20 (1)
Recommended cutting capacity [mm]	25 ⁽¹⁾
Plasma gas	compressed air / nitrogen
Max. Air flow (cutting) [lpm/bar]	110 @ 5.2
CNC interface	YES
Input voltage [VAC]	3 × 400 VAC ± 15 %
Frequency [Hz]	50/60
Dimensions (L×H×W) [mm]	560 × 400 × 265
Weight[kg]	24
Certification depending on region	CE
Maximum input pressure [bar/psi]	10/145
Protection level	IP23S
Insulation class	F
Type of hand torch	FHT-EX®105RTX H
Type of machine torch	FHT-EX®105RTX M

⁽¹⁾Values for low alloy steel, E. G. MS S235JR ⁽²⁾Suitable for generator use



Last update of this page: 10/01/2025. See Revision history for details. For product availability, please check with your local THERMACUT® dealer.

EX-TRAFIRE®75SD

ORDERING INFORMATION

ANUAL PLASMA CUTTING SYSTEMS puipped with CNC interface			
X-TRAFIRE®75SD/CE/3×400 V / Torch FHT-EX®105RTXH /H Starter Kit		8 m / 26.2 '	EX-4-010-041
-TRAFIRE®75SD/CE/3×400 V / Torch FHT-EX®105RTXH /H Starter Kit		15 m / 49.2 '	EX-4-010-042
ECHANIZED PLASMA CUTTING SYSTEMS			
K-TRAFIRE®75SD/CE/3×400 V / Torch FHT-EX®105RTXM-NR /M Starter Kit		8 m / 26.2 '	EX-4-011-030
K-TRAFIRE®75SD/CE/3×400 V / Torch FHT-EX®105RTXM-NR /M Starter Kit		15 m / 49.2 '	EX-4-011-031
LASMA POWER SUPPLY UNITS			
(-TRAFIRE®75SD/CE/3×400 V power supply unit			EX-4-001-004
VAILABLE BULK PACKS			
rmation about available bulk packs on the end of Torch Consumables se	ction		
VAILABLE STARTER KITS			
rmation about available starter kits on the end of Torch Consumables see	ction		
VAILABLE CONSUMABLE KITS			
ormation about available starter kits on the end of Torch Consumables see	ction		
	tion		
rmation about available starter kits on the end of Torch Consumables see	tion		
rmation about available starter kits on the end of Torch Consumables sec	tion		
rmation about available starter kits on the end of Torch Consumables sec	tion		
rmation about available starter kits on the end of Torch Consumables sec	tion		
rmation about available starter kits on the end of Torch Consumables sec	tion		
rmation about available starter kits on the end of Torch Consumables sec	tion		
rmation about available starter kits on the end of Torch Consumables sec	tion		
rmation about available starter kits on the end of Torch Consumables sec	tion		
rmation about available starter kits on the end of Torch Consumables sec	tion		
rmation about available starter kits on the end of Torch Consumables sec	tion		
rmation about available starter kits on the end of Torch Consumables sec	tion		
rmation about available starter kits on the end of Torch Consumables sec	tion		
rmation about available starter kits on the end of Torch Consumables sec	tion		
rmation about available starter kits on the end of Torch Consumables sec	tion		
rmation about available starter kits on the end of Torch Consumables sec	tion		
rmation about available starter kits on the end of Torch Consumables sec	tion		
rmation about available starter kits on the end of Torch Consumables sec	tion		
rmation about available starter kits on the end of Torch Consumables sec	tion		
rmation about available starter kits on the end of Torch Consumables sec	tion		
rmation about available starter kits on the end of Torch Consumables sec	tion		
ermation about available starter kits on the end of Torch Consumables see CCESSORIES promation about available accessories on the last pages of this section			
rmation about available starter kits on the end of Torch Consumables sec		istory for details.	
ermation about available starter kits on the end of Torch Consumables see CCESSORIES promation about available accessories on the last pages of this section		istory for details.	

75SD_3 SERVICE AND COMPLAINTS DEPARTMENT

FHT-EX[®]105RTXH



The extremely high-performant FHT-EX®105RTXH hand torch is ideal for meeting tough demands in continuous industrial operation. This torch is optimally designed for use with EX-TRAFIRE®55SD, 75SD and 100SD power supplies and are suitable for cutting, gouging and grid-cutting. Depending on the power supply used, they can cut plate thickness of up to 50 mm and more precisely and quickly.

Thanks to the Torch Connection System (TCS), changing the torch is a quick and easy process. These particularly powerful torches are the result of decades of experience in the field of plasma cutting. They feature an extremely robust and durable design in which all consumables can be replaced quickly and easily.

BENEFITS

- Extremely high-performance torches for handheld use
- Ergonomic handheld torches for safe and reliable holding and guiding in all positions
- Compact and particularly flexible for handheld applications, even in the case of tight radii
- 100 % duty cycle at 75 A, ideal for continuous industrial use
- Optimal for plate thicknesses of up to 35 mm, thanks to high power reserves
- Consumables with an extended lifetime
- Quick and tool-free replacement of consumables
- Piercing max. 20 mm
- Perfectly designed for use with EX-TRAFIRE®75SD power supply

Last update of this page: 10/01/2025. See Revision history for details.

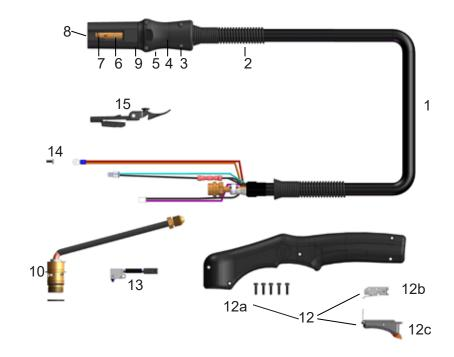
75SD 4

FHT-EX[®]105RTXH

HAND TORCH ASSEMBLY AND TORCH COMPONENTS

ltem	Part No.	Description	Pcs
1.	EX-5-140-002	FHT-EX®105RTXH Hand Torch w/o consumables w/8m Lead/TCS13	1
	EX-5-140-003	FHT-EX®105RTXH Hand Torch w/o consumables w/15m Lead/TCS13	1
a 2.	EX-0-321-003	Latch w/Key Assembly	1

a LATCH WITH KEY IS NOT CONTENT OF TORCHES ABOVE. IF YOU NEED IT, YOU HAVE TO ORDER SEPARATELY.



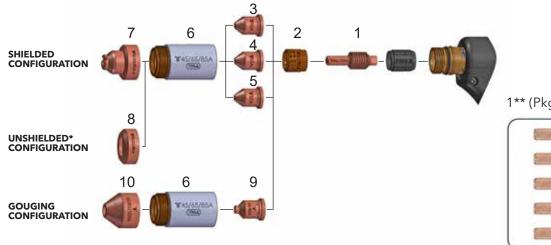
Item	Part No.	Description	Pcs	ltem	Part No.	Description	Pcs
1.	EX-5-374-005	FHT-EX®105RTXH Hand Torch Lead Replacement 8m (26')/TCS13	1	10.	EX-5-302-030	Hand Torch Body Replacement Kit	1
1.	EX-5-374-006	FHT-EX®105RTXH Hand Torch Lead Replacement 15m (50')/TCS13	1	11.	EX-5-431-050	Torch Body O-Ring	2
2.	EX-5-318-001	TCS Plug Spring Stain Relief	1	12.	EX-5-314-030	Hand Torch Handle Replacement Kit	1
3.	EX-0-325-015	TCS Clam Shell Screw Kit (incl. 4 screws)	1	12a.	EX-5-308-030	Hand Torch Handle with Screws	1
4.	EX-0-325-002	TCS Clam Shell Upper	1	12b.	EX-5-313-030	Safety Trigger Micro-Switch	1
5.	EX-0-325-001	TCS Clam Shell Lower	1	12c.	EX-5-313-031	Safety Trigger	1
6.	EX-0-325-010	Retaining Ring (Outer circlip ring)	1	13.	EX-5-305-001	Cap Sensor Microswitch Assembly/Hand Torch	1
7.	EX-0-325-009	O-Ring (fitted in the TCS plug)	1	14.	EX-5-372-030	Pilot Cable Screw	1
8.	EX-0-325-005	Male Crimp Pin for TCS Plug	1	<mark>a</mark> 15.	EX-0-321-003	Latch w/Key Assembly	1
9.	EX-0-323-001	TCS13 Plug Body	1				

a LATCH WITH KEY IS NOT CONTENT OF TORCHES ABOVE. IF YOU NEED IT, YOU HAVE TO ORDER SEPARATELY.


Last update of this page: 10/01/2025. See Revision history for details.

THERMACUT®, THE CUTTING COMPANY®, FHT-EX®, EX-TRAFIRE®, EX-TRACK®, EX-TRABEAM® AND EX-TRAFLAME® ARE REGISTERED TRADEMARKS OF THERMACUT, K.S. AND MAY BE REGISTERED IN CZECH REPUBLIC AND/OR OTHER COUNTRIES. ALL OTHER TRADEMARKS ARE PROPERTIES OF THEIR RESPECTIVE OWNERS. HEADQUARTES AND PRODUCTION EMAIL: INFO@THERMACUT.CZ

HAND TORCH STANDARD CONSUMABLES - 45-85 A



1** (Pkg. 5 pcs + 1pc)



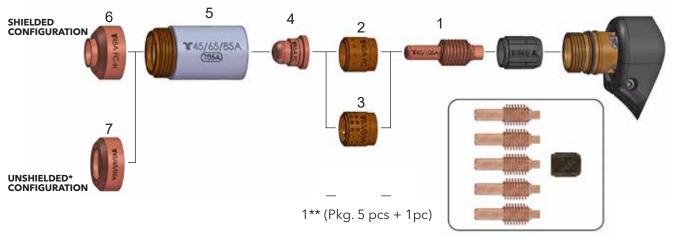
ltem	Part No.	Description	Pcs	ltem	Part No.	Description	Pcs
1.	EX-5-402-030	Electrode 45-105 A (5pcs package) **	1×5	6.	EX-5-415-030	Retaining Cap 45-85 A	1
2.	EX-5-404-031	Swirl Ring 10-85 A	1	7.	EX-5-419-030	Shield 45-85 A, Hand	1
3.	EX-5-410-036	Nozzle 45 A (5 pcs package) ***	1×5	8.	EX-5-423-031	Deflector 45-105 A	1
4.	EX-5-410-037	Nozzle 55/65 A (5 pcs package) ***	1×5	9.	EX-5-440-031	Nozzle 45-85 A, Gouging (5 pcs package) ***	1×5
5.	EX-5-410-038	Nozzle 75/85 A (5 pcs package) ***	1×5	10.	EX-5-440-030	Shield 45-105 A, Gouging	1

IN COUNTRIES FOLLOWING CE STANDARDS, UNSHIELDED CONSUMABLE CONFIGURATION MAY ONLY BE USED IN MECHANIZED TORCH APPLICATIONS. *

** THIS PART IS AVAILABLE IN 5 PCS + 1PC OF SWIRL RING HOLDER SET ONLY

*** THIS PART IS AVAILABLE IN 5 PCS

HAND TORCH CONSUMABLES - SMOOTHLINE



ltem	Part No.	Description	Pcs	ltem	Part No.	Description	Pcs
1.	EX-5-402-030	Electrode 45-105 A (5 pcs package) **	1×5	6.	EX-5-415-030	Retaining Cap 45-85 A	1
2.	EX-5-404-030	Swirl Ring 45-105 A / Smoothline	1	7.	EX-5-423-030	Deflector 45 A / Smoothline	1
3.	EX-5-404-031	Swirl Ring 10-85 A	1	8.	EX-5-423-031	Deflector 45-105 A	1
4.	EX-5-410-035	Nozzle 45 A / Smoothline (5 pcs package) ***	1×5				

4. EX-5-410-035 Nozzle 45 A / Smoothline (5 pcs package) ***

IN COUNTRIES FOLLOWING CE STANDARDS, UNSHIELDED CONSUMABLE CONFIGURATION MAY ONLY BE USED IN MECHANIZED TORCH APPLICATIONS. *

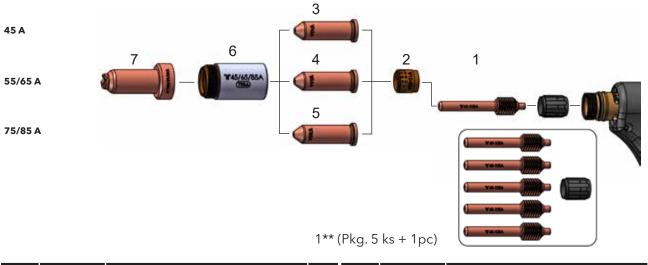
** THIS PART IS AVAILABLE IN 5 PCS + 1PC OF SWIRL RING HOLDER SET ONLY

THIS PART IS AVAILABLE IN 5 PCS

Last update of this page: 10/01/2025. See Revision history for details.

SALES DEPARTMENT EMAIL: SALES@THERMACUT.CZ

HAND TORCH EXTENDED CONSUMABLES 45-85 A



	ltem	Part No.	Description.	Pcs	ltem	Part No.	Description.	Pcs
1	. EX-5-402-001	Electrode 45-105 A, Extended (5pcs package) - part is available in 5pcs set only *	1 x 5	4.	EX-5-406-002	Nozzle 55/65 A, Extended	5	
		2,73 102 001	 part is available in 5pcs set only * 	10	5.	EX-5-406-003	Nozzle 75/85 A, Extended	5
	2.	EX-5-404-031	Swirl Ring 10-85 A	1	6.	EX-5-415-030	Retaining Cap 45-85 A	1
	3.	EX-5-406-001	Nozzle 45 A, Extended	5	7.	EX-5-420-001	Shield 45-85 A, Hand Extended	1

* THIS PART IS AVAILABLE IN 5 KS + 1PC OF SWIRL RING HOLDER SET ONLY

FHT-EX[®]105RTXM





The extremely high-performant FHT-EX®105RTXM machine torches are ideal for meeting tough demands in continuous industrial operation. These torches are optimally designed for use with EX-TRAFIRE®55SD, 75SD and 100SD power supplies and are suitable for cutting, gouging and grid-cutting. Depending on the power supply used, they can cut plate thickness of up to 50 mm and more precisely and quickly.

Thanks to the THERMACUT® Torch Connection System (TCS), changing the torch is a quick and easy process. These particularly powerful torches are the result of decades of experience in the field of plasma cutting. They feature an extremely robust and durable design in which all consumables can be replaced quickly and easily.



BENEFITS

- Extremely high-performance torches for mechanised applications
- 100 % duty cycle at 75 A, ideal for continuous industrial use
- Optimal for plate thicknesses of up to 35 mm, thanks to high power reserves
- Consumables with an extended lifetime
- Quick and tool-free replacement of consumables
- Piercing max. 20 mm
- Perfectly designed for use with EX-TRAFIRE®75SD power supply



75SD 8

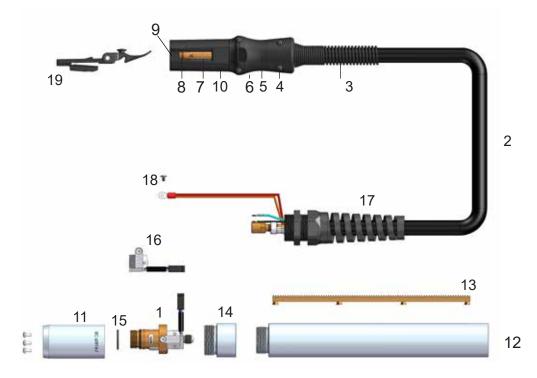
FHT-EX[®]105RTXM

MACHINE TORCH ASSEMBLY AND TORCH COMPONENTS



ltem	Part No.	Description
1.	EX-5-240-001	FHT-EX®105RTXM Machine Torch Assy-w/o consumables w/8m Lead/ TCS13
	EX-5-240-005	FHT-EX®105RTXM Machine Torch Assy-w/o consumables w/15m Lead/ TCS13
2.	EX-5-240-007	FHT-EX®105RTXSM Short (ROBO) Machine Torch Assy-w/o consumables w/8m Lead/TCS13
	EX-5-240-008	FHT-EX®105RTXSM Short (ROBO) Machine Torch Assy-w/o consumables w/15m Lead/TCS13
a 3.	EX-0-321-003	Latch w/Key Assembly

LATCH WITH KEY IS NOT CONTENT OF TORCHES ABOVE. IF YOU NEED IT, YOU HAVE TO ORDER SEPARATELY. а



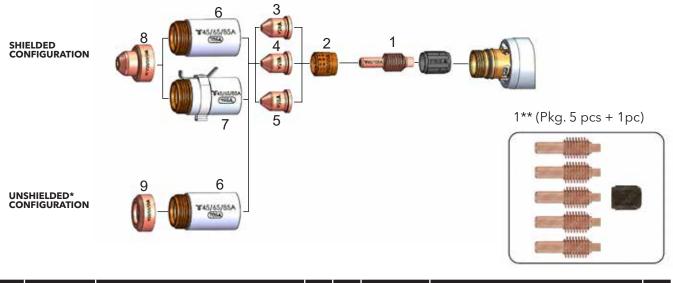
ltem	Part No.	Description	Pcs	ltem	Part No.	Description	Pcs
1.	EX-5-303-030	Machine Torch Body Replacement Kit	1	9.	EX-0-325-005	Male Crimp Pin for TCS Plug	1
2	EX-5-375-001	FHT-EX®105RTXM Machine Torch Lead Replace- ment 8m (26')/TCS13	1	10.	EX-0-323-001	TCS13 Plug Body	1
۷.				11.	EX-5-306-030	Torch Mounting Sleeve (incl. 3 screws)	1
2	EX-5-375-002	FHT-EX®105RTXM Machine Torch Lead Replace- ment 15m (50')/TCS13	1	12.	EX-5-306-032	Standard Mounting Tube w/o Rack	1
۷.	LX-J-37 J-002		I	13.	EX-5-306-033	Gear Rack	1
3.	EX-5-318-001	TCS Plug Spring Strain Relief	1	14.	EX-5-306-031	Standard Mounting Tube Reduction Nut	1
4.	EX-0-325-015	TCS Clam Shell Screw Kit (incl. 4 screws)	1	15.	EX-5-431-050	Torch Body O-Ring	1
5.	EX-0-325-002	TCS Clam Shell Upper	1	16.	EX-5-304-030	Cap Sensor Replacement Kit with Screws /Machine Torch	1
6.	EX-0-325-001	TCS Clam Shell Lower	1	17.	EX-5-317-021	Machine Torch Strain Relief	1
7.	EX-0-325-010	Retaining Ring (Outer circlip ring)	1	18.	EX-5-372-030	Pilot Cable Screw	1
8.	EX-0-325-009	O-Ring (fitted in the TCS plug)	1	a 19.	EX-0-321-003	Latch w/Key Assembly	1
а	LATCH W	/ITH KEY IS NOT CONTENT OF TORCHES ABOVE. IF	YOU NE	ED IT, Y	OU HAVE TO	ORDER SEPARATELY.	

Last update of this page: 10/01/2025. See Revision history for details.

THERMACUT®, THE CUTTING COMPANY®, FHT-EX®, EX-TRAFIRE®, EX-TRACK®, EX-TRABEAM® AND EX-TRAFLAME® ARE REGISTERED TRADEMARKS OF THERMACUT, K.S. AND MAY BE REGISTERED IN CZECH REPUBLIC AND/OR OTHER COUNTRIES. ALL OTHER TRADEMARKS ARE PROPERTIES OF THEIR RESPECTIVE OWNERS. EX-TRABEAM® AND

HEADQUARTES AND PRODUCTION EMAIL: INFO@THERMACUT.CZ

MACHINE TORCH STANDARD CONSUMABLES - 45-85 A



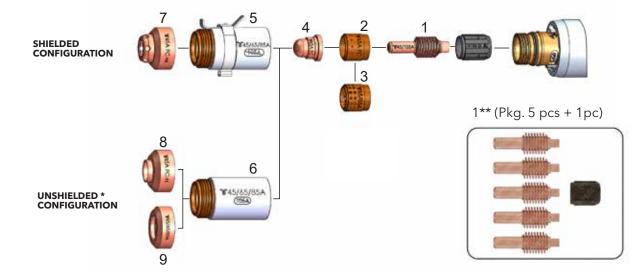
ltem	Part No.	Description	Pcs	Item	Part No.	Description	Pcs
1.	EX-5-402-030	Electrode 45-105 A (5 pcs package) **	1×5	6.	EX-5-415-030	Retaining Cap 45-85 A	1
2.	EX-5-404-031	Swirl Ring 10-85 A	1	7.	EX-5-415-031	Retaining Cap 45-85 A, IHS Tab	1
3.	EX-5-410-036	Nozzle 45 A	5	8.	EX-5-421-031	Shield 45-85 A, Machine	1
4.	EX-5-410-037	Nozzle 55/65 A (5 pcs package) ***	1×5	9.	EX-5-423-031	Deflector 45-105 A	1
5.	EX-5-410-038	Nozzle 75/85 A (5 pcs package) ***	1×5				

* IN COUNTRIES FOLLOWING CE STANDARDS, UNSHIELDED CONSUMABLE CONFIGURATION MAY ONLY BE USED IN MECHANIZED TORCH APPLICATIONS.

** THIS PART IS AVAILABLE IN 5 PCS + 1PC OF SWIRL RING HOLDER SET ONLY

*** THIS PART IS AVAILABLE IN 5 PCS

MACHINE TORCH CONSUMABLES - SMOOTHLINE



ltem	Part No.	Description	Pcs	ltem	Part No.	Description	Pcs
1.	EX-5-402-030	Electrode 45-105 A (5 pcs package) **	1×5	6.	EX-5-415-030	Retaining Cap 45-85 A	1
2.	EX-5-404-030	Swirl Ring 45-105 A / Smoothline	1	7.	EX-5-421-030	Shield 45 A, IHS, Smoothline	1
3.	EX-5-404-031	Swirl Ring 10-85 A	1	8	EX-5-423-030	Deflector 45 A / Smoothline	1
4.	EX-5-410-035	Nozzle 45 A / Smoothline (5 pcs package) ***	1×5	10.	EX-5-423-031	Deflector 45-105 A	1
5.	EX-5-415-031	Retaining Cap 45-85 A, IHS Tab	1				

* IN COUNTRIES FOLLOWING CE STANDARDS, UNSHIELDED CONSUMABLE CONFIGURATION MAY ONLY BE USED IN MECHANIZED TORCH APPLICATIONS.

** THIS PART IS AVAILABLE IN 5 PCS + 1PC OF SWIRL RING HOLDER SET ONLY

*** THIS PART IS AVAILABLE IN 5 PCS

AVAILABLE TORCH CONSUMABLE KITS FOR ASSEBMLING



ltem	Part No.	Description	Std. package QTY
1.	EX-3-439-031	RTXH55/65A Consumable kit for assembling of FHT-EX®105RTXH torch	1
	EX-4-439-031	RTXH75/85A Consumable kit for assembling of FHT-EX®105RTXH torch	1
2.	EX-3-439-030	RTXM55/65A Consumable kit for assembling of FHT-EX®105RTXM torch	1
	EX-4-439-030	RTXM75/85A Consumable kit for assembling of FHT-EX®105RTXM torch	1

Last update of this page: 10/01/2025. See Revision history for details.

THERMACUT®, THE CUTTING COMPANY®, FHT-EX®, EX-TRAFIRE®, EX-TRACK®, EX-TRABEAM® AND EX-TRAFLAME® ARE REGISTERED TRADEMARKS OF THERMACUT, K.S. AND MAY BE REGISTERED IN CZECH REPUBLIC AND/OR OTHER COUNTRIES. ALL OTHER TRADEMARKS ARE PROPERTIES OF THEIR RESPECTIVE OWNERS. PLASMA CUTTING TORCH BY THERMACUT®

CONSUMABLES

AVAILABLE BULK PACKS





AVAILABLE STARTER KIT

THERMACUT 100/105A

> = 5 8

0

CONTAIN OF THE PACKAGE

- 4 pcs of electrodes
- 4 pcs of nozzles
- 4 pcs of Hand/Machine shields
- 1 pc of swirl ring
- 1 pc of torch body O-ring

Part No.	Description	Std. package QTY
EX-5-432-030	Starter Kit 55/65 A for Hand Torch FHT-EX®105RTXH	1
EX-5-432-031	Starter Kit 75/85 A for Hand Torch FHT-EX®105RTXH	1
EX-5-433-030	Starter Kit 55/65 A for Machine Torch FHT-EX®105RTXM	1
EX-5-433-031	Starter Kit 75/85 A for Machine Torch FHT-EX®105RTXM	1

AVAILABLE CONSUMABLE KITS



CONTAIN OF THE PACKAGE

- 5 pcs of electrodes + 1 pc of swirl ring holder
- 5 pcs of nozzles

- 2 pcs of Hand/Machine shields
- 1 pc of retaining cup (Machine version with IHS Tab)

- 1 pc of swirl ring 2 pcs of torch body O-ring

Part No.	Description	Std. package QTY		
EX-3-443-001	Consumable Kit 55/65 A for Hand Torch FHT-EX®105RTXH	1		
EX-3-444-001	Consumable Kit 55/65 A for Machine Torch FHT-EX®105RTXM	1		
EX-4-443-001	Consumable Kit 75/85 A for Hand Torch FHT-EX®105RTXH	1		
EX-4-444-001	Consumable Kit 75/85 A for Machine Torch FHT-EX®105RTXM	1		
		6 B		
	Last update of this page: 10/01/2025	. See Revision history to	r details.	
THERMACUT®, TH	E CUTTING COMPANY®, FHT-EX®, EX-TRAFIRE®, EX-TRACK®, D EX-TRAFLAME® ARE REGISTERED TRADEMARKS OF THERMACUT, K.S.	HEADQUARTES AND PRODUCTION	SALES DEPARTMENT	SERVICE AND COMPLAINTS DEPARTM
EX-TRABEAM® AN AND MAY BE REG	D EX-TRAFLAME® ARE REGISTERED TRADEMARKS OF THERMACUT, K.S. ISTERED IN CZECH REPUBLIC AND/OR OTHER COUNTRIES. ALL OTHER	EMAIL: INFO@THERMACUT.CZ	EMAIL: SALES@THERMACUT.CZ	EMAIL: COMPLAINT@THERMACUT.CZ

ACCESSORIES



Last update of this page: 10/01/2025. See Revision history for details.

N SALES DEPARTMENT EMAIL: SALES@THERMACUT.CZ

ACCESSORIES

Item	Part No.	Ref. No.	Description	Pcs
1.	T-12452	EX-0-804-001	Filter-EX Compressed Air Filter	1
2.	T-12453	EX-0-804-002	Filter-EX Air Filter Cartridge	8
3.	EX-0-802-001	EX-0-802-001	Quick Connect Plug with male thread G 1/4" *	1
4.	EX-0-802-002	EX-0-802-002	Quick Connect Coupling with male thread G 1/4" *	1
5.	T-0994	EX-0-805-001	Silicone Lubricant 0.8 oz	1
6.	EX-5-801-002	EX-5-801-002	Circle Cutting Guide Kit for FHT-EX®105RTXH/FHT-EX®105TTH/FHT-EX®45TTH	1
7.	EX-5-801-003	EX-5-801-003	Bevel cutting guide kit FHT-EX®105RTXH/105TTH/45TTH	1
8.	N-21811	EX-0-806-001	THERMACUT® Cutting Gloves	1
9.	EX-0-803-001	EX-0-803-001	CNC Interface 14-pin Plug Kit	1
<mark>od</mark> 10.	EX-0-803-003	EX-0-803-003	CNC Interface connection lead 3 m	1
	EX-0-803-004	EX-0-803-004	CNC Interface connection lead 6 m	1
HD 11.				
HD				
HD 12.				
HD				
HD 13.				
HD OD				
14.	EX-0-803-005	EX-0-803-005	Plasma Arc START/STOP Remote controller for power supplies equipped with CNCinterface	1
15.	EX-5-543-037	EX-5-543-037	Work lead with clamp 300 A/4 m/16 mm²/EU-plug 35-70 mm²	1
OD	EX-5-543-003	EX-5-543-003	Work lead with clamp 300 A/16 m/16 mm²/EU-plug 35-70 mm²	1
OD	EX-5-543-002	EX-5-543-002	Work lead with clamp 300 A/23 m/16 mm²/EU-plug 35-70 mm²	1
OD	EX-5-543-001	EX-5-543-001	Work lead with clamp 300 A/8 m/16 mm²/EU-plug 35-70 mm²	1

For HD power supplies equipped with serial communication only Only ON $\ensuremath{\mathsf{DEMAND}}$ HD

OD *

Items for use with Filter EX

Last update of this page: 10/01/2025. See Revision history for details.



EX-TRAFIRE[®]1005D

BUILT FOR POWER PLASMA CUTTING SYSTEM





THERMACUT®, THE CUTTING COMPANY®, FHT-EX®, EX-TRAFIRE®, EX-TRACK®, EX-TRABEAM® AND EX-TRAFLAME® ARE REGISTERED TRADEMARKS OF THERMACUT, K.S. AND MAY BE REGISTERED IN CZECH REPUBLIC AND/OR OTHER COUNTRIES. ALL OTHER TRADEMARKS ARE PROPERTIES OF THEIR RESPECTIVE OWNERS. HEADQUARTES AND PRODUCTION EMAIL: INFO@THERMACUT.CZ

EX-TRAFIRE[®]100SD

SPECIFICATIONS

Output current [A]	30-100
Modes	standard cutting / gouging / grid cutting
Duty cycle @ 40° C	50 % @ 100 A, 100 % @ 80 A
Output voltage [VDC]	170 V (EXTRA-BOOST 220 V)
Severance cutting capacity [mm]	50 (1)
Piercing capacity [mm]	20 (1)
Recommended cutting capacity [mm]	20 (1)
Plasma gas	compressed air / nitrogen
Max. Air flow (cutting) [lpm/bar]	135 @ 5.2
CNC interface	YES
Input voltage [VAC]	3 × 400 VAC ± 15 %
Frequency [Hz]	50/60
Dimensions (L×H×W)[mm]	WW
Weight[kg]	24
Certification depending on region	CE
Maximum input pressure [bar/psi]	10/145
Protection level	IP23S
Insulation class	F
Type of hand torch	FHT-EX®105RTX H
Type of mechanised torch	FHT-EX®105RTX M

⁽¹⁾Values for low alloy steel, E. G. MS S235JR ⁽²⁾Suitable for generator use



Last update of this page: 10/01/2025. See Revision history for details. For product availability, please check with your local THERMACUT® dealer.

EX-TRAFIRE[®]100SD

ORDERING INFORMATION

escription		Length	Part No.
IANUAL PLASMA CUTTING SYSTEMS quipped with CNC interface			
EX-TRAFIRE®100SD/CE/3×400 V / Torch FHT-EX®105RTXH /H Starter Kit		8 m / 26.2 '	EX-5-010-033
EX-TRAFIRE®100SD/CE/3×400 V / Torch FHT-EX®105RTXH /H Starter Kit		15 m / 49.2 '	EX-5-010-034
MECHANIZED PLASMA CUTTING SYSTEMS			
EX-TRAFIRE®100SD/CE/3×400 V / Torch FHT-EX®105RTXM-NR /M Starter Kit		8 m / 26.2 ′	EX-5-011-030
EX-TRAFIRE®100SD/CE/3×400 V / Torch FHT-EX®105RTXM-NR /M Starter Kit		15 m / 49.2 '	EX-5-011-031
PLASMA POWER SUPPLY UNITS			
EX-TRAFIRE®100SD/CE/3×400 V power supply unit			EX-5-001-003
VAILABLE BULK PACKS			
ormation about available bulk packs on the end of Torch Consumables section	on		
VAILABLE STARTER KITS			
ormation about available starter kits on the end of Torch Consumables sectio	n		
VAILABLE CONSUMABLE KITS			
ormation about available starter kits on the end of Torch Consumables sectio	'n		
ormation about available starter kits on the end of Torch Consumables sectio	n		
ormation about available starter kits on the end of Torch Consumables sectio	n		
ormation about available starter kits on the end of Torch Consumables sectio	'n		
ormation about available starter kits on the end of Torch Consumables sectio	'n		
ormation about available starter kits on the end of Torch Consumables sectio	n		
ormation about available starter kits on the end of Torch Consumables sectio	n		
ormation about available starter kits on the end of Torch Consumables sectio	n		
ormation about available starter kits on the end of Torch Consumables sectio	n		
ormation about available starter kits on the end of Torch Consumables sectio	n		
ormation about available starter kits on the end of Torch Consumables sectio	n		
ormation about available starter kits on the end of Torch Consumables sectio	n		
ormation about available starter kits on the end of Torch Consumables sectio	n		
ormation about available starter kits on the end of Torch Consumables sectio	n		
ormation about available starter kits on the end of Torch Consumables sectio	n		
ormation about available starter kits on the end of Torch Consumables sectio	n		
ormation about available starter kits on the end of Torch Consumables sectio	n		
ormation about available starter kits on the end of Torch Consumables sectio			
ormation about available starter kits on the end of Torch Consumables sectio			
ormation about available starter kits on the end of Torch Consumables sectio			
formation about available starter kits on the end of Torch Consumables sectio			
formation about available starter kits on the end of Torch Consumables sectio			
formation about available starter kits on the end of Torch Consumables sectio			
formation about available starter kits on the end of Torch Consumables sectio			

FHT-EX[®]105RTXH



The extremely high-performant FHT-EX®105RTXH hand torch is ideal for meeting tough demands in continuous industrial operation. This torch is optimally designed for use with EX-TRAFIRE®55SD, 75SD and 100SD power supplies and are suitable for cutting, gouging and grid-cutting. Depending on the power supply used, they can cut plate thickness of up to 50 mm and more precisely and quickly.

Thanks to the THERMACUT® Torch Connection System (TCS), changing the torch is a quick and easy process. These particularly powerful torches are the result of decades of experience in the field of plasma cutting. They feature an extremely robust and durable design in which all consumables can be replaced quickly and easily.

BENEFITS

- Extremely high-performance torches for handheld use
- Ergonomic handheld torches for safe and reliable holding and guiding in all positions
- Compact and particularly flexible for handheld applications, even in the case of tight radii
- 100 % duty cycle at 80 A, ideal for continuous industrial use
- Optimal for plate thicknesses of up to 50 mm, thanks to high power reserves
- Consumables with an extended lifetime
- Quick and tool-free replacement of consumables
- Piercing max. 20 mm
- Perfectly designed for use with EX-TRAFIRE®100SD power supply



100SD 4

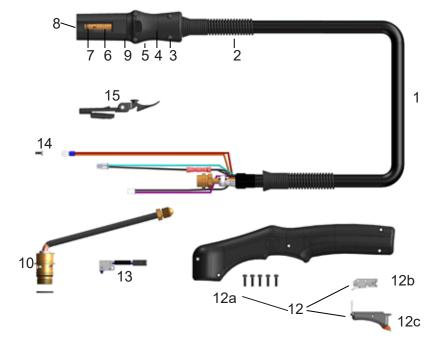
FHT-EX[®]105RTXH

HAND TORCH ASSEMBLY AND TORCH COMPONENTS



ltem	Part No.	Description	Pcs
1.	EX-5-140-002	FHT-EX®105RTXH Hand Torch w/o consumables w/8m Lead/TCS13	1
	EX-5-140-003	FHT-EX®105RTXH Hand Torch w/o consumables w/15m Lead/TCS13	1
a 2.	EX-0-321-003	Latch w/Key Assembly	1

a LATCH WITH KEY IS NOT CONTENT OF TORCHES ABOVE. IF YOU NEED IT, YOU HAVE TO ORDER SEPARATELY.



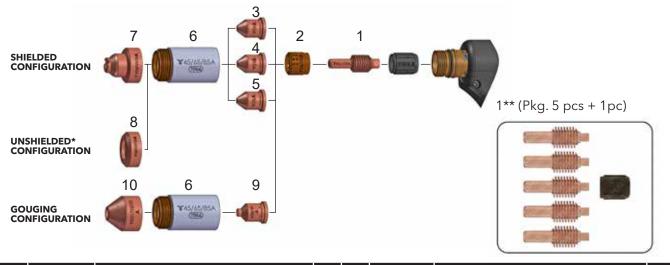
ltem	Part No.	Description	Pcs	ltem	Part No.	Description	Pcs
1.	EX-5-374-005	FHT-EX®105RTXH Hand Torch Lead Replacement 8m (26')/TCS13	1	10.	EX-5-302-030	Hand Torch Body Replacement Kit	1
1.	EX-5-374-006	FHT-EX®105RTXH Hand Torch Lead Replacement 15m (50')/TCS13	1	11.	EX-5-431-050	Torch Body O-Ring	2
2.	EX-5-318-001	TCS Plug Spring Stain Relief	1	12.	EX-5-314-030	Hand Torch Handle Replacement Kit	1
3.	EX-0-325-015	TCS Clam Shell Screw Kit (incl. 4 screws)	1	12a.	EX-5-308-030	Hand Torch Handle with Screws	1
4.	EX-0-325-002	TCS Clam Shell Upper	1	12b.	EX-5-313-030	Safety Trigger Micro-Switch	1
5.	EX-0-325-001	TCS Clam Shell Lower	1	12c.	EX-5-313-031	Safety Trigger	1
6.	EX-0-325-010	Retaining Ring (Outer circlip ring)	1	13.	EX-5-305-001	Cap Sensor Microswitch Assembly/Hand Torch	1
7.	EX-0-325-009	O-Ring (fitted in the TCS plug)	1	14.	EX-5-372-030	Pilot Cable Screw	1
8.	EX-0-325-005	Male Crimp Pin for TCS Plug	1	<mark>a</mark> 15.	EX-0-321-003	Latch w/Key Assembly	1
9.	EX-0-323-001	TCS13 Plug Body	1				

a LATCH WITH KEY IS NOT CONTENT OF TORCHES ABOVE. IF YOU NEED IT, YOU HAVE TO ORDER SEPARATELY.

Last update of this page: 10/01/2025. See Revision history for details.

THERMACUT®, THE CUTTING COMPANY®, FHT-EX®, EX-TRAFIRE®, EX-TRACK®, EX-TRABEAM® AND EX-TRAFLAME® ARE REGISTERED TRADEMARKS OF THERMACUT, K.S. AND MAY BE REGISTERED IN CZECH REPUBLIC AND/OR OTHER COUNTRIES. ALL OTHER TRADEMARKS ARE PROPERTIES OF THEIR RESPECTIVE OWNERS. HEADQUARTES AND PRODUCTION
EMAIL: INFO@THERMACUT.CZ

HAND TORCH STANDARD CONSUMABLES - 45-85 A



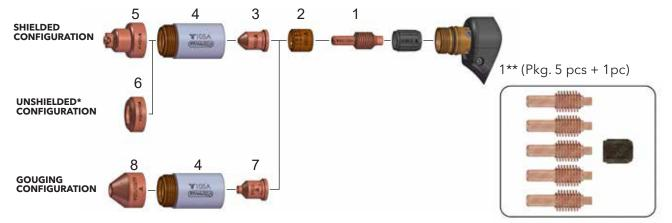
ltem	Part No.	Description	Pcs	ltem	Part No.	Description	Pcs
1.	EX-5-402-030	Electrode 45-105 A (5pcs package) **	1×5	6.	EX-5-415-030	Retaining Cap 45-85 A	1
2.	EX-5-404-031	Swirl Ring 10-85 A	1	7.	EX-5-419-030	Shield 45-85 A, Hand	1
3.	EX-5-410-036	Nozzle 45 A (5 pcs package)	1×5	8.	EX-5-423-031	Deflector 45-105 A	1
4.	EX-5-410-037	Nozzle 55/65 A (5 pcs package) ***	1×5	9.	EX-5-440-031	Nozzle 45-85 A, Gouging (5 pcs package) ***	1×5
5.	EX-5-410-038	Nozzle 75/85 A (5 pcs package) ***	1×5	10.	EX-5-440-030	Shield 45-105 A, Gouging	1

* IN COUNTRIES FOLLOWING CE STANDARDS, UNSHIELDED CONSUMABLE CONFIGURATION MAY ONLY BE USED IN MECHANIZED TORCH APPLICATIONS.

** THIS PART IS AVAILABLE IN 5 PCS + 1PC OF SWIRL RING HOLDER SET ONLY

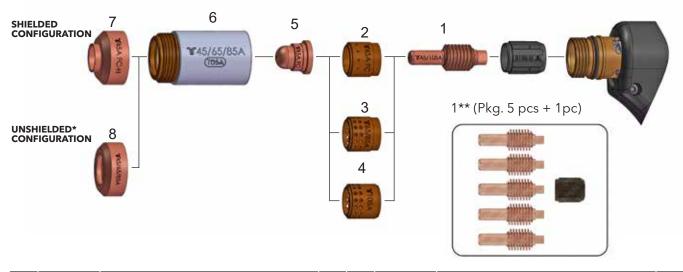
*** THIS PART IS AVAILABLE IN 5 PCS

HAND TORCH STANDARD CONSUMABLES - 105 A



ltem	Part No.	Description	Pcs	ltem	Part No.	Description	Pcs
1.	EX-5-402-030	Electrode 45-105 A (5 pcs package) **	1×5	5.	EX-5-420-030	Shield 100/105 A, Hand	1
2.	EX-5-404-032	Swirl Ring 100/105 A	1	6.	EX-5-423-031	Deflector 45-105 A	1
3.	EX-5-410-039	Nozzle 100/105 A (5 pcs package) ***	1×5	7.	EX-5-440-032	Nozzle 100/105 A, Gouging (5 pcs package) ***	1×5
4.	EX-5-415-032	Retaining Cap 100/105 A	1	8.	EX-5-440-030	Shield 45-105 A, Gouging	1

HAND TORCH CONSUMABLES - SMOOTHLINE



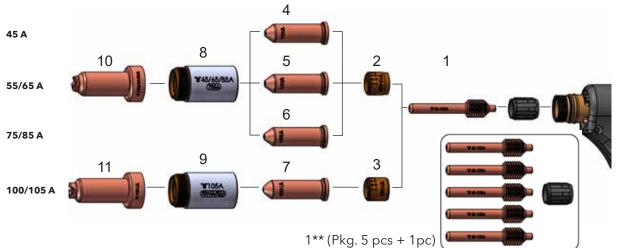
	ltem	Part No.	Description	Pcs	ltem	Part No.	Description	Pcs
	1.	EX-5-402-030	Electrode 45-105 A (5 pcs package) **	1×5	5.	EX-5-410-035	Nozzle 45 A / Smoothline (5 pcs package) ***	1×5
	2.	EX-5-404-030	Swirl Ring 45-105 A / Smoothline	1	6.	EX-5-415-030	Retaining Cap 45-85 A	1
	3.	EX-5-404-031	Swirl Ring 10-85 A	1	7.	EX-5-423-030	Deflector 45 A / Smoothline	1
	4.	EX-5-404-032	Swirl Ring 100/105 A	1	8.	EX-5-423-031	Deflector 45-105 A	

* IN COUNTRIES FOLLOWING CE STANDARDS, UNSHIELDED CONSUMABLE CONFIGURATION MAY ONLY BE USED IN MECHANIZED TORCH APPLICATIONS.

** THIS PART IS AVAILABLE IN 5 PCS + 1PC OF SWIRL RING HOLDER SET ONLY

*** THIS PART IS AVAILABLE IN 5 PCS

HAND TORCH EXTENDED CONSUMABLES 45-105 A



	ltem	Part No.	Description.	Pcs	ltem	Part No.	Description.	Pcs
	1. E	EX-5-402-001	Electrode 45-105 A, Extended (5pcs package) - part is available in 5pcs set only *	1 × 5	6.	EX-5-406-003	Nozzle 75/85 A, Extended	5
		EX-3-402-001			7.	EX-5-406-004	Nozzle 100/105 A, Extended	5
	2.	EX-5-404-031	Swirl Ring 10-85 A	1	8.	EX-5-415-030	Retaining Cap 45-85 A	1
	3.	EX-5-404-032	Swirl Ring 100/105 A	1	9.	EX-5-415-032	Retaining Cap100/105 A	1
	4.	EX-5-406-001	Nozzle 45 A, Extended	5	10.	EX-5-420-001	Shield 45-85 A, Hand Extended	1
	5.	EX-5-406-002	Nozzle 55/65 A, Extended	5	11.	EX-5-420-002	Shield 100/105 A, Hand Extended	1

* THIS PART IS AVAILABLE IN 5 PCS + 1PC OF SWIRL RING HOLDER SET ONLY

Last update of this page: 10/01/2025. See Revision history for details.

THERMACUT®, THE CUTTING COMPANY®, FHT-EX®, EX-TRAFIRE®, EX-TRACK®, EX-TRABEAM® AND EX-TRAFLAME® ARE REGISTERED TRADEMARKS OF THERMACUT, K.S. AND MAY BE REGISTERED IN CZECH REPUBLIC AND/OR OTHER COUNTRIES. ALL OTHER TRADEMARKS ARE PROPERTIES OF THEIR RESPECTIVE OWNERS.
 HEADQUARTES AND PRODUCTION
 S

 EMAIL: INFO@THERMACUT.CZ
 E

FHT-EX[®]105RTXM



DESIGNED FOR ACCURACY AND DURABILITY



The extremely high-performant FHT-EX®105RTXM machine torches are ideal for meeting tough demands in continuous industrial operation. These torches are optimally designed for use with EX-TRAFIRE®55SD, 75SD and 100SD power supplies and are suitable for cutting, gouging and grid-cutting. Depending on the power supply used, they can cut plate thickness of up to 50 mm and more precisely and quickly.

Thanks to the THERMACUT® Torch Connection System (TCS), changing the torch is a quick and easy process. These particularly powerful torches are the result of decades of experience in the field of plasma cutting. They feature an extremely robust and durable design in which all consumables can be replaced quickly and easily.



BENEFITS

- Extremely high-performance torches for mechanised applications
- 100 % duty cycle at 80 A, ideal for continuous industrial use
- Optimal for plate thicknesses of up to 50 mm, thanks to high power reserves
- Consumables with an extended lifetime
- Quick and tool-free replacement of consumables
- Piercing max. 20 mm
- Perfectly designed for use with EX-TRAFIRE[®]100SD power supply



100SD 8

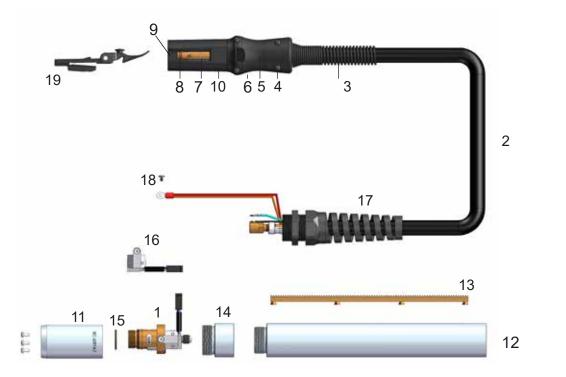
FHT-EX[®]105RTXM

MACHINE TORCH ASSEMBLY AND TORCH COMPONENTS



Item	Part No.	Description
1.	EX-5-240-001	FHT-EX®105RTXM Machine Torch Assy-w/o consumables w/8m Lead/ TCS13
	EX-5-240-005	FHT-EX®105RTXM Machine Torch Assy-w/o consumables w/15m Lead/ TCS13
2.	EX-5-240-007	FHT-EX®105RTXSM Short (ROBO) Machine Torch Assy-w/o consumables w/8m Lead/TCS13
	EX-5-240-008	FHT-EX®105RTXSM Short (ROBO) Machine Torch Assy-w/o consumables w/15m Lead/TCS13
a 3.	EX-0-321-003	Latch w/Key Assembly

a LATCH WITH KEY IS NOT CONTENT OF TORCHES ABOVE. IF YOU NEED IT, YOU HAVE TO ORDER SEPARATELY.

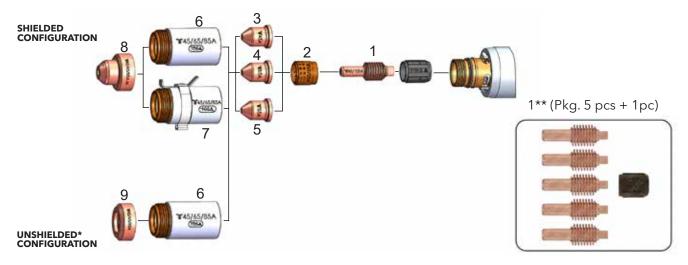


ltem	Part No.	Description	Pcs	ltem	Part No.	Description	Pcs
1.	EX-5-303-030	Machine Torch Body Replacement Kit	1	9.	EX-0-325-005	Male Crimp Pin for TCS Plug	1
2	EX-5-375-001	FHT-EX®105RTXM Machine Torch Lead Replace-	1	10.	EX-0-323-001	TCS13 Plug Body	1
۷.	LX-J-J7 J-001	ment 8m (26')/TCS13	1	11.	EX-5-306-030	Torch Mounting Sleeve (incl. 3 screws)	1
2	EX-5-375-002	FHT-EX®105RTXM Machine Torch Lead Replace- ment 15m (50')/TCS13	1	12.	EX-5-306-032	Standard Mounting Tube w/o Rack	1
۷.			I	13.	EX-5-306-033	Gear Rack	1
3.	EX-5-318-001	TCS Plug Spring Strain Relief	1	14.	EX-5-306-031	Standard Mounting Tube Reduction Nut	1
4.	EX-0-325-015	TCS Clam Shell Screw Kit (incl. 4 screws)	1	15.	EX-5-431-050	Torch Body O-Ring	1
5.	EX-0-325-002	TCS Clam Shell Upper	1	16.	EX-5-304-030	Cap Sensor Replacement Kit with Screws /Machine Torch	1
6.	EX-0-325-001	TCS Clam Shell Lower	1	17.	EX-5-317-021	Machine Torch Strain Relief	1
7.	EX-0-325-010	Retaining Ring (Outer circlip ring)	1	18.	EX-5-372-030	Pilot Cable Screw	1
8.	EX-0-325-009	O-Ring (fitted in the TCS plug)	1	<mark>a</mark> 19.	EX-0-321-003	Latch w/Key Assembly	1
а	LATCH W	/ITH KEY IS NOT CONTENT OF TORCHES ABOVE. IF	YOU NE	EED IT, Y	OU HAVE TO	ORDER SEPARATELY.	

LATCH WITH KEY IS NOT CONTENT OF TORCHES ABOVE. IF YOU NEED IT, YOU HAVE TO ORDER SEPARATELY. Last update of this page: 10/01/2025. See Revision history for details.

THERMACUT®, THE CUTTING COMPANY®, FHT-EX®, EX-TRAFIRE®, EX-TRACK®, EX-TRABEAM® AND EX-TRAFLAME® ARE REGISTERED TRADEMARKS OF THERMACUT, K.S. AND MAY BE REGISTERED IN CZECH REPUBLIC AND/OR OTHER COUNTRIES. ALL OTHER TRADEMARKS ARE PROPERTIES OF THEIR RESPECTIVE OWNERS. HEADQUARTES AND PRODUCTION EMAIL: INFO@THERMACUT.CZ

MACHINE TORCH STANDARD CONSUMABLES - 45-85 A



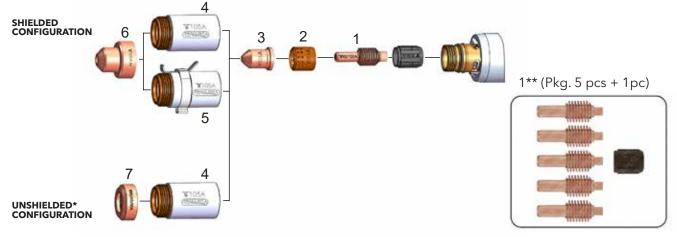
ltem	Part No.	Description	Pcs	ltem	Part No.	Description	Pcs
1.	EX-5-402-030	Electrode 45-105 A (5 pcs package) **	1×5	6.	EX-5-415-030	Retaining Cap 45-85 A	1
2.	EX-5-404-031	Swirl Ring 10-85 A	1	7.	EX-5-415-031	Retaining Cap 45-85 A, IHS Tab	1
3.	EX-5-410-036	Nozzle 45 A	5	8.	EX-5-421-031	Shield 45-85 A, Machine	1
4.	EX-5-410-037	Nozzle 55/65 A (5 pcs package) ***	1×5	9.	EX-5-423-031	Deflector 45-105 A	1
5.	EX-5-410-038	Nozzle 75/85 A (5 pcs package) ***	1×5				

* IN COUNTRIES FOLLOWING CE STANDARDS, UNSHIELDED CONSUMABLE CONFIGURATION MAY ONLY BE USED IN MECHANIZED TORCH APPLICATIONS.

** THIS PART IS AVAILABLE IN 5 PCS + 1PC OF SWIRL RING HOLDER SET ONLY

*** THIS PART IS AVAILABLE IN 5 PCS SET ONLY

MACHINE TORCH STANDARD CONSUMABLES - 100/105 A



	ltem	Part No.	Description	Pcs	ltem	Part No.	Description	Pcs
	1.	EX-5-402-030	Electrode 45-105 A (5 pcs package) **	1×5	5.	EX-5-415-033	Retaining Cap 100/105 A, IHS Tab	1
	2.	EX-5-404-032	Swirl Ring 100/105 A	1	6.	EX-5-422-030	Shield 100/105 A, Machine	1
	3.	EX-5-410-039	Nozzle 100/105 A (5 pcs package) ***	1×5	7.	EX-5-423-031	Deflector 45-105 A	1
	4.	EX-5-415-032	Retaining Cap 100/105 A	1				

* IN COUNTRIES FOLLOWING CE STANDARDS, UNSHIELDED CONSUMABLE CONFIGURATION MAY ONLY BE USED IN MECHANIZED TORCH APPLICATIONS.

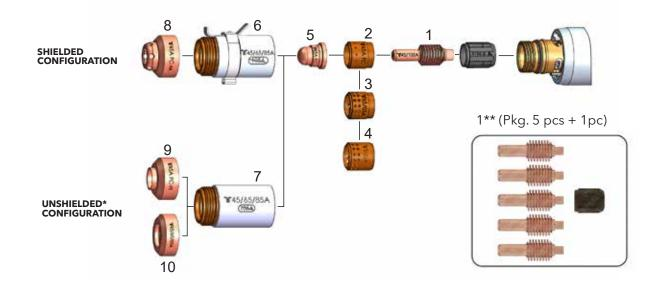
** THIS PART IS AVAILABLE IN 5 PCS + 1PC OF SWIRL RING HOLDER SET ONLY

*** THIS PART IS AVAILABLE IN 5 PCS SET ONLY

Last update of this page: 10/01/2025. See Revision history for details.

SALES DEPARTMENT EMAIL: SALES@THERMACUT.CZ

MACHINE TORCH CONSUMABLES - SMOOTHLINE



ltem	Part No.	Description	Pcs	ltem	Part No.	Description	Pcs
1.	EX-5-402-030	Electrode 45-105 A (5 pcs package) **	1×5	6.	EX-5-415-031	Retaining Cap 45-85 A, IHS Tab	1
2.	EX-5-404-030	Swirl Ring 45-105 A / Smoothline	1	7.	EX-5-415-030	Retaining Cap 45-85 A	1
3.	EX-5-404-031	Swirl Ring 10-85 A	1	8.	EX-5-421-030	Shield 45 A, IHS, Smoothline	1
4.	EX-5-404-032	Swirl Ring 100/105 A	1	9.	EX-5-423-030	Deflector 45 A / Smoothline	1
5.	EX-5-410-035	Nozzle 45 A / Smoothline (5 pcs package) ***	1×5	10.	EX-5-423-031	Deflector 45-105 A	1

* IN COUNTRIES FOLLOWING CE STANDARDS, UNSHIELDED CONSUMABLE CONFIGURATION MAY ONLY BE USED IN MECHANIZED TORCH APPLICATIONS.

** THIS PART IS AVAILABLE IN 5 PCS + 1PC OF SWIRL RING HOLDER SET ONLY

*** THIS PART IS AVAILABLE IN 5 PCS SET ONLY

AVAILABLE TORCH CONSUMABLE KITS FOR ASSEBMLING




Last update of this page: 10/01/2025. See Revision history for details.

THERMACUT®, THE CUTTING COMPANY®, FHT-EX®, EX-TRAFIRE®, EX-TRACK®, EX-TRABEAM® AND EX-TRAFLAME® ARE REGISTERED TRADEMARKS OF THERMACUT, K.S. AND MAY BE REGISTERED IN CZECH REPUBLIC AND/OR OTHER COUNTRIES. ALL OTHER TRADEMARKS ARE PROPERTIES OF THEIR RESPECTIVE OWNERS. PLASMA CUTTING TORCH BY THERMACUT®

CONSUMABLES

AVAILABLE BULK PACKS





AVAILABLE STARTER KIT

THERMACUT

8 8 -

0

CONTAIN OF THE PACKAGE

- 4 pcs of electrodes
- 4 pcs of nozzles
- 4 pcs of Hand/Machine shields
- 1 pc of swirl ring
- 1 pc of torch body O-ring

Part No.	Description	Std. package QTY
EX-5-432-030	Starter Kit 55/65 A for Hand Torch FHT-EX®105RTXH	1
EX-5-432-031	Starter Kit 75/85 A for Hand Torch FHT-EX®105RTXH	1
EX-5-432-032	Starter Kit 100/105 A for Hand Torch FHT-EX®105RTXH	1
EX-5-433-030	Starter Kit 55/65 A for Machine Torch FHT-EX®105RTXM	1
EX-5-433-031	Starter Kit 75/85 A for Machine Torch FHT-EX®105RTXM	1
EX-5-433-032	Starter Kit 100/105 A for Machine Torch FHT-EX®105RTXM	1

AVAILABLE CONSUMABLE KITS



CONTAIN OF THE PACKAGE

- 5 pcs of electrodes + 1 pc of swirl ring holder
- 5 pcs of nozzles
- 2 pcs of Hand/Machine shields
- 1 pc of retaining cup (Machine version with IHS Tab)
- 1 pc of swirl ring
- 2 pcs of torch body O-ring

Part No.	Description	Std. package QTY
EX-3-443-001	Consumable Kit 55/65 A for Hand Torch FHT-EX®105RTXH	1
EX-3-444-001	Consumable Kit 55/65 A for Machine Torch FHT-EX®105RTXM	1
EX-4-443-001	Consumable Kit 75/85 A for Hand Torch FHT-EX®105RTXH	1
EX-4-444-001	Consumable Kit 75/85 A for Machine Torch FHT-EX®105RTXM	1
EX-5-443-001	Consumable Kit 100/105 A for Hand Torch FHT-EX®105RTXH	1
EX-5-444-001	Consumable Kit 100/105 A for Machine Torch FHT-EX®105RTXM	1

Last update of this page: 10/01/2025. See Revision history for details.

THERMACUT®, THE CUTTING COMPANY®, FHT-EX®, EX-TRAFIRE®, EX-TRACK®, EX-TRABEAM® AND EX-TRAFLAME® ARE REGISTERED TRADEMARKS OF THERMACUT, K.S. AND MAY BE REGISTERED IN CZECH REPUBLIC AND/OR OTHER COUNTRIES. ALL OTHER TRADEMARKS ARE PROPERTIES OF THEIR RESPECTIVE OWNERS.
 HEADQUARTES AND PRODUCTION
 SALES DEPARTMENT

 EMAIL: INFO@THERMACUT.CZ
 EMAIL: SALES@THERM

ACCESSORIES



ACCESSORIES

ltem	Part No.	Ref. No.	Description	Pcs
1.	T-12452	EX-0-804-001	Filter-EX Compressed Air Filter	1
2.	T-12453	EX-0-804-002	Filter-EX Air Filter Cartridge	8
3.	EX-0-802-001	EX-0-802-001	Quick Connect Plug with male thread G 1/4" *	1
4.	EX-0-802-002	EX-0-802-002	Quick Connect Coupling with male thread G 1/4" *	1
5.	T-0994	EX-0-805-001	Silicone Lubricant 0.8 oz	1
6.	EX-5-801-002	EX-5-801-002	Circle Cutting Guide Kit for FHT-EX®105RTXH/FHT-EX®105TTH/FHT-EX®45TTH	1
7.	EX-5-801-003	EX-5-801-003	Bevel cutting guide kit FHT-EX®105RTXH/105TTH/45TTH	1
8.	N-21811	EX-0-806-001	THERMACUT® Cutting Gloves	1
9.	EX-0-803-001	EX-0-803-001	CNC Interface 14-pin Plug Kit	1
<mark>od</mark> 10.	EX-0-803-003	EX-0-803-003	CNC Interface connection lead 3 m	1
	EX-0-803-004	EX-0-803-004	CNC Interface connection lead 6 m	1
HD 11.				
HD				
HD 12.				
HD				
HD 13.				
HD OD				
14.	EX-0-803-005	EX-0-803-005	Plasma Arc START/STOP Remote controller for power supplies equipped with CNCinterface	1
15.	EX-5-543-037	EX-5-543-037	Work lead with clamp 300 A/4 m/16 mm²/EU-plug 35-70 mm²	1
OD	EX-5-543-003	EX-5-543-003	Work lead with clamp 300 A/16 m/16 mm²/EU-plug 35-70 mm²	1
OD	EX-5-543-002	EX-5-543-002	Work lead with clamp 300 A/23 m/16 mm²/EU-plug 35-70 mm²	1
OD	EX-5-543-001	EX-5-543-001	Work lead with clamp 300 A/8 m/16 mm²/EU-plug 35-70 mm²	1

For HD power supplies equipped with serial communication only Only ON DEMAND Items for use with Filter EX HD

OD

Last update of this page: 10/01/2025. See Revision history for details.